# **Epidemiology of Co-morbid Substance Use Disorders and Major Depression**

#### A Thesis

Submitted to the

College of Graduate and Postdoctoral Studies

In Partial Fulfillment of the Requirements

For the

Degree of Doctor of Philosophy

In the School of Public Health

University of Saskatchewan

Saskatoon

By

Vivian N. Onaemo

© Copyright Vivian N. Onaemo, June 2019. All rights reserved

#### PERMISSION TO USE

In presenting this thesis in partial fulfillment of the requirements for a Postgraduate degree from the University of Saskatchewan, I agree that the Libraries of this University may make it freely available for inspection. I further agree that permission for copying of this thesis in any manner, in whole or in part, for scholarly purposes may be granted by the professor who supervised my thesis work or, in their absence, by the Dean of the College in which my thesis work was done. It is understood that any copying or publication or use of this thesis or parts thereof for financial gain shall not be allowed without my written permission. It is also understood that due recognition shall be given to me and to the University of Saskatchewan in any scholarly use which may be made of any material in my thesis.

Requests for permission to copy or to make other uses of materials in this thesis in whole or part should be addressed to:

Executive Director, School of Public Health University of Saskatchewan 104 Clinic Place Saskatoon Saskatchewan S7N 2Z4 Canada

OR

Dean College of Graduate and Postdoctoral Studies University of Saskatchewan 116 Thorvaldsen Building, 110 Science Place Saskatoon, Saskatchewan S7N 5C9 Canada

#### **ABSTRACT**

Background. Many patients with mental disorders receiving treatment in mental health centres are using illicit drugs while a large proportion of those in addiction care programs have significant mental health issues. Substance use disorder and major depression are highly prevalent in the general population. They frequently co-exist, share common biological, psychological and social risk factors and affect one another in clinically significant ways. Comorbid substance use disorder and major depression represent a major health problem globally. The primary goal of this thesis is to further our understanding of the relationship between substance use disorders and co-occurring major depressive disorder by applying different epidemiological methods.

*Methods*. The study designs used in this thesis were cross-sectional design (Chapters 3,4 and 5), population cohort design (Chapter 6) and systematic review with meta-analysis (Chapter 7). Existing datasets from Statistics Canada were used for Chapters 3,4,5 and 6 while the systematic review collected data via a computerized search for original studies. Trend (Chapter 3), multilevel logistics regression (Chapter 4), Multinomial logistics regression (Chapter 5), Poisson regression (Chapter 6) and meta-analysis (Chapter 7) were done. Descriptive analysis was also done for all chapters.

Results. The pooled prevalence of substance use disorder comorbid with major depression is 3.2%. The prevalence of comorbid alcohol dependence and major depression increased from 1996 to 2012 in females, those 30 years and older, who had a household income of less than \$50,000 and no post-secondary graduate level education. Individuals with substance dependence and cannabis dependence were about three times (pooled OR (95%CI): 3.62 (95%CI 2.82-4.63)) and five times (pooled OR (95%CI): 5.77 (95%CI 3.8-8.77)) more likely to have comorbid major depression. Alcohol dependence increased the risk of persistent or recurrent major depression by three-fold. Comorbid substance use disorder with major depression was significantly associated with increased disability and suicide ideation.

*Conclusion*. Given the significant overlap in comorbid substance use disorder and major depression, it is crucial that co-occurring disorders are managed proactively and concurrently. The consensus of research evidence and clinical expertise is that the treatment of comorbid

substance use and mental health disorders is insufficient if they are solely psychiatric focused or addiction focused. It is recommended that an integrated treatment approach should be adopted.

#### **ACKNOWLEDGEMENTS**

I would like to express my sincere gratitude to my advisor Dr. Carl D'Arcy, for his continuous support, patience, motivation, and immense knowledge. Your advice on both research and my career have been invaluable. I could not have imagined having a better advisor and mentor for my PhD.

Besides my advisor, I would like to thank the rest of my thesis committee: Dr. Colleen Dell, Dr. Marwa Farag, Dr. Xiangfei Meng, Dr. Hassan Vatanparast, and Dr. Cheryl Waldner for their insightful comments, encouragement and questions which incented me to broaden my research from various perspectives. I would also like to acknowledge Dr. Paul A. Kurdyak of the Dept of Psychiatry, Faculty of Medicine, University of Toronto, as the external reader of this thesis, I am gratefully indebted to him for his very valuable comments on this thesis.

I acknowledge the financial support received from the School of Public Health and a very special gratitude to the faculty and staff for their support during my program. My profound gratitude to Saskatchewan Research Data Centre for providing access to Statistics Canada data. A special thank you to my colleagues and my friends, Timothy Fawehinmi and Chijioke Nwankwo, for the stimulating discussions and suggestions.

Nobody has been more important to me in the pursuit of this project than the members of my family. I must express my very profound gratitude to my spouse Edwin Aimuan, my children Nicole and Jason Aimuan, my parents Andrew and Margaret Onaemo, my siblings Gibson, Stanley, Marshall and Lynda Onaemo, mother-in-law Felicia Aimuan and nana Jessie Steinhauer for providing me with unfailing support and continuous encouragement throughout my years of study and through the process of researching and writing this thesis. This accomplishment would not have been possible without them. Thank you!

Above all, I owe it all to Almighty God for granting me the wisdom, health and strength to undertake this task and enabling me to its completion.

### TABLE OF CONTENT

PERMISSI	ON TO USE	I
ABSTRAC'	г	II
ACKNOWI	LEDGEMENTS	IV
TABLE OF	CONTENT	V
LIST OF T	ABLES	VIII
LIST OF FI	IGURES	IX
LIST OF A	BBREVIATIONS	X
CHAPTER	1. INTRODUCTION	12
1.1 THE	NATURE AND BURDEN OF SUBSTANCE USE DISORDER AND MENTAL HEALTH DISORDERS	12
	MORBID SUBSTANCE USE AND MENTAL HEALTH DISORDERS	
	BURDEN OF COMORBID SUBSTANCE USE AND MENTAL HEALTH DISORDER	
	CONTEXT OF THIS RESEARCH	
REFERENCE	S	20
CHAPTER	2. STUDY DESIGNS AND METHODS	28
2.1 CHA	PTER 3: TIME TRENDS IN THE PREVALENCE OF ALCOHOL DEPENDENCE AND COMORBID MAJOR DEPRESSION IN	THE CANADIAN
POPULATIO	n (1996/97-2012)	28
2.2 CHA	PTER 4: CO-MORBID SUBSTANCE USE AND MAJOR DEPRESSION: DISABILITY AND RISK OF SUICIDE IN A NATIONAL	<b>ALLY</b>
REPRESENT	ATIVE SAMPLE	29
2.3 CHA	PTER 5: SUBSTANCE USE DISORDER, OVERWEIGHT/OBESITY AND CO-MORBID MAJOR DEPRESSION	30
2.4 CHA	PTER 6: ALCOHOL DEPENDENCE AND THE PERSISTENCE OR RECURRENCE OF MAJOR DEPRESSION	30
	PTER <b>7</b> : A SYSTEMATIC REVIEW AND META-ANALYSIS OF COMORBID SUBSTANCE USE DISORDERS, CANNABIS U	
	PR DEPRESSION	
REFERENCE	S	33
CHAPTER	3. TIME TRENDS IN THE PREVALENCE OF ALCOHOL DEPENDENCE AND C	OMORBID
MAJOR DI	EPRESSION IN THE CANADIAN POPULATION (1996/97-2012)	34
3.1 INTE	RODUCTION	34
	TIVES	
	DDS	
3.3.1	Data Sources	
3.3.2	Diagnostic Criteria	37
3.3.3	Statistical Analyses	38
3.4 RES	ULTS	38
3.4.1 F	Prevalence of alcohol dependence, major depression and comorbid alcohol dependence and	l major
depres	sion	
3.4.2	Prevalence of alcohol dependence	
3.4.3	Prevalence of major depression	
3.4.4	Prevalence of comorbid alcohol dependence and major depression	
	SSION AND CONCLUSION	
	S	
APPENDIX A	A. TIME TREND TABLES	54
	4. CO-MORBID SUBSTANCE USE WITH MAJOR DEPRESSION: DISABILITY A	
OF SUICID	DE IDEATION IN A NATIONALLY REPRESENTATIVE SAMPLE	57

4.1	INTR	ODUCTION	57
4	.1.1	Prevalence of substance use disorders and major depression	57
4	.1.2	Disability and comorbid substance use disorders with major depression	58
4	.1.3	Suicide risk and comorbid substance use disorders with major depression	59
4.2	Овје	CTIVES	60
4.3	MET	HODS	61
4	.3.1	Subjects	61
4	.3.2	Measures	61
4	.3.3	Statistical Analysis	63
4.4	RESU	ILTS	64
4	.4.1	Participants characteristics	64
4	.4.2	Comorbid diagnosis and disability	66
4	.4.3	Comorbid diagnosis and suicide ideation	69
4.5	Disc	USSION	72
4	.5.1	Prevalence and associations of comorbid diagnosis	72
4	.5.2	Comorbid SUD with MDE and disability	73
4	.5.3	Comorbid SUD with MDE and risk of suicide ideation	74
4	.5.4	Strengths and limitations	75
4.6	Con	CLUSION	76
Refe	RENCES	)	77
Арре	NDIX A	. MISSING VALUES ANALYSIS	84
СНАР	TFR 4	5. SUBSTANCE USE DISORDER, OVERWEIGHT/OBESITY AND CO-MORBI	TD MA IOR
		)N	
DLIK			
5.1		ODUCTION	
5.2		CTIVE	
5.3		HODS	
_	.3.1	Subjects	
_	.3.2	Major Depression	
	.3.3	Substance Use Disorder (SUD)	
_	.3.4	Body Mass Index (BMI)	
_	.3.5	Other measures	
5	.3.6	Statistical Analyses	
5.4	RESU	ILTS	
5	.4.1	Participant characteristics	
5	.4.2	DSM IV diagnoses and BMI status	100
5.5		USSION AND CONCLUSION	
Refe	RENCES	S	106
APPE	NDIX A	. Missing values analysis	111
СНАР	TER (	6. ALCOHOL DEPENDENCE AND THE PERSISTENCE OR RECURRENCE O	)F MAJOR
		)N	
6.1		ODUCTION	
6.2		CTIVES	
6.3		HODS	
_	.3.1	Data Source and study cohort	
_	.3.2	Measures	
	.3.3	Statistical analyses	
		ILTS	
6	.4.1	Participants characteristics	121

6.4.2	Alcohol dependence and 6-year persistence or recurrence of major depression	123
6.4.3	16-year persistence or recurrence of major depression	125
6.5 Dis	CUSSION	127
6.5.1	Alcohol dependence	127
6.5.2	Other risk factors	128
6.6 Cor	NCLUSION	130
REFERENCE	<u></u>	131
APPENDIX	A. Loss to follow-up	140
СПУРТЕР	7. A SYSTEMATIC REVIEW AND META-ANALYSIS OF COMORBID SUBSTANC	TE LICE
	RS, CANNABIS USE DISORDERS WITH MAJOR DEPRESSION	
7.1 INTRO	DUCTION	141
7.2 OBJEC	TIVES	143
7.3 ME	THODS	144
7.3.1	Data sources and search strategy	144
7.3.2	Selection criteria	144
7.3.3	Data abstraction	145
7.3.4	Meta-analysis	145
7.4 Res	ULTS	146
7.4.1	Search findings	
7.4.2	Study characteristics	
7.4.3	Prevalence	
7.4.4	Meta-analysis	152
7.5 DIS	CUSSION	
7.5.1	Substance use disorders with major depression	
7.5.2	Cannabis use disorders with major depression	
7.5.3	Strengths and limitations	159
	NCLUSION	
REFERENCE	<u>S</u>	161
	A. Search Strategy	
	B. Data references	
APPENDIX	C. Assessment of studies quality	173
	8. CONCLUSION: IMPLICATION FOR TREATMENT, PREVENTION, POLICY A	
RESEARC	H	176
	OGNIZING THE INTERACTION BETWEEN SUBSTANCE USE DISORDERS AND MENTAL HEALTH DISORDERS	
	RRIERS TO EFFECTIVE MANAGEMENT OF CO-MORBID MENTAL HEALTH AND SUBSTANCE USE DISORDERS	
	ASE FOR INTEGRATED MANAGEMENT OF CONCURRENT DISORDERS	
8.4 Pre	VENTION OF COMORBID SUBSTANCE USE AND MENTAL HEALTH DISORDERS: A LIFE COURSE PERSPECTIVE	180
REEEDENIC		192

### LIST OF TABLES

Table 2-1 Summary of studies in this thesis	32
Table 3 -1. Characteristics of surveys included in the study	39
Table 3-2. Time trends in the lifetime prevalence of alcohol dependence, major depression and comorbid al	cohol
dependence with major depression	39
Table 4-1. CCHS 2012:MH participants socio-demographic characteristics, distribution of DSM-IV diagno-	
WHO disability score	65
Table 4-2. Participants sociodemographic factors associated with disability	67
Table 4-3. Lifetime comorbid SUD with major depression and associated disability	68
Table 4-4. Participants sociodemographic factors associated with 12-month suicide ideation	69
Table 4-5. DSM-IV diagnoses and the risk of 12-month suicide ideation	
Table 5-1. CCHS 2012: MH participants characteristics by BMI	94
Table 5-2. CCHS 2012: MH participants distribution of DSM-IV diagnoses by BMI categories	96
Table 5-3. Participants sociodemographic factors and the risk of overweight/obesity	98
Table 5-4. DSM-IV diagnoses and the risk of overweight/obesity	100
Table 5-5. Lifetime comorbid SUD with major depression predicting overweight/obesity	102
Table 6-1. Potential determinants of the persistence of major depression from literature	
Table 6-2. Potential covariates for model building	120
Table 6-3. Participants characteristics of the NPHS and cohort sample at baseline	122
Table 6-4. Alcohol dependence, other risk factors for 6-year persistent or recurrent major depression	124
Table 6-5. Alcohol dependence, other risk factors for 16-year persistent or recurrent major depression	126
Table 7-1. Summary of study characteristics of included studies	149

### LIST OF FIGURES

### LIST OF ABBREVIATIONS

Alcohol Depen ALCMD: Comorbid Alcohol Dependence and Major Depre AUD: Alcohol Use Disc	acrice
	ession
AICONOLUSE DISC	
BDI: Becker Depression Investigation	
BMI:Body Mass	•
CCHS 1.1: Canadian Community Health Survey	
CCHS 2012:MHCanadian Community Health Survey, Mental Health Comp	
CCHS-1.2:	
CIDI-SF:	
CIHI:	
CINAHL: The Cummulative Index to Nursing and Allied Health Lite	
COGA:	
CPES:	•
CUD:	
DALYs: Disability-Adjusted Life-	
DSM-5: Diagnostic Statistical Manual of Mental Disorders 5th E	dition
DSM-III-R:	
DSM-IV:	dition
DUD:	orders
ECA: Epidemiological Catchment	Area
ESEMed: European Study of the Epidemiology of Mental disc	orders
GBD:Global Burden of D	
HIV:	Virus
ICD:International Classification of D	sease
ICF:	oning
ICPE: The Internatonal Consortium in Psychaitric Epidemi	ology
KECA:	study.
MCAR: Missing Completely At Ra	ndom
MDD: Major Depressive Dis	order
MDE:	isode
MSU:	tance
NCS:	
NCS-R:	
ND:no diag	
NEMESIS: The Netherlands Mental Health Survey and Incidence	
NESDA:	
NHSDA:	
NLAES:	
NOS:	
NPHS, 1994/1995-2010/2011: Longitudinal National Population Health S	
NPHS:	
NSERC:	
NSMH&WB:	_
OR:	
PRISMA:Preferred Reporting Items for Systematic Reviews and Meta-an	•
PUMF:	
QoL:	
ROC: receiver operating	
RR:relativ	
SUD: Substance Use Disc	orders

svy:	
•	Taiwan Psychiatric Morbidity Survey
VI D:	Years Lived with Disability

#### CHAPTER 1. INTRODUCTION

### 1.1 The nature and burden of substance use disorder and mental health disorders

The Diagnostic and Statistical Manual of Mental Disorders (DSM-5), defines Substance Use Disorders (SUD) as "a problematic pattern of using alcohol or another substance that results in impairment in daily life or noticeable distress" (American Psychiatric Association, 2013). It refers to a habitual pattern of illicit drug or alcohol use that results in substantial problems in various facets of one's life such as employment, family, financial, and physical well-being (Drake, Mueser, Clark, & Wallach, 1996; Substance Abuse and Mental Health Services Administration (US), 2016; United Nations Office on Drugs and Crime (UNODC), 2016). Substance use disorders may involve any number of substances such as alcohol, cannabis, hallucinogens, tobacco, inhalants, opioids (e. g. heroin), sedatives, hypnotics, or anxiolytics (e.g. valium) and stimulants (cocaine, methamphetamine) (American Psychiatric Association, 2013; United Nations Office on Drugs and Crime (UNODC), 2016; World Health Organization, 1992).

Mental health disorders are illnesses that result in significant distress, behavioral/psychological dysfunction, pain, disability and premature mortality (American Psychiatric Association, 2013; Kennedy, Lin, & Schwab, 2002; Druss, Rosenheck, & Sledge, 2000). They also have an economic impact in terms of absenteeism, productivity loss, joblessness and health costs (Stewart, Ricci, Chee, Hahn, & Morganstein, 2003; Lim, Jacobs, Ohinmaa, Schopflocher, & Dewa, 2008; Canadian Substance Use Costs and Harms Scientific Working Group, 2018). Mental health disorders result in disproportionate disability, due in part to their early age of onset, their chronicity, and that a minority of individuals receive treatment for their conditions (Canadian Centre on Substance Abuse, 2009). The single largest group of major psychiatric disorders are mood disorders with about 10-25% of women and 5-12% of men globally, developing a major depressive disorder, a type of mood disorder at some point in their life (Canadian Centre on Substance Abuse, 2009).

Alcohol use was estimated to be the seventh-leading risk factor in terms of disability-adjusted life-years (DALYs) in 2016 with an attributable DALYs increase of more than 25% between 1990 and 2016 (GBD 2016 Risk Factors Collaborators, 2017). It is the leading risk

factor in DALYs between ages 15 years and 49 years globally (GBD 2016 Risk Factors Collaborators, 2017). In 2012, 5.1% of the global burden of disease and injury, as measured in DALYs and 5.9% of all global deaths were attributable to alcohol abuse (World Health Organization, 2014a). In Canada in that same year, the number of persons with substance use disorders (6 million) over the course of a lifespan was greater than the number with mood disorders (3.5million) (Pearson, Janz, & Ali, 2013). Approximately 18.1% of Canadians met the criteria for alcohol abuse or dependence while 6.8% of Canadians identified as cannabis consumers in 2012 (Pearson, Janz, & Ali, 2013). Of all psychoactive substances under international control worldwide, cannabis, which is now legalized in Canada is the most commonly used (World Health Organization, 2016; United Nations Office on Drugs and Crime (UNODC), 2016). Recreational cannabis was used by approximately 181.8million individuals between the ages of 15 and 64 years globally in 2013 (World Health Organization, 2016; United Nations Office on Drugs and Crime (UNODC), 2015).

The nature and extent of the adverse health effects of cannabis use have been under debate and perceived to be relatively harmless or benign when compared with other substances of abuse (Volkow, Baler, Compton, & Weiss, 2014; Nutt, King, Saulsbury, & Blakemore, 2007; Lachenmeier, 2015; George & Vaccarino, 2015). However, evidence have demonstrated the adverse effects of cognitive impairment and psychiatric symptoms associated with cannabis use, especially high frequency usage and early initiation at a very young age (United Nations Office on Drugs and Crime (UNODC), 2016; Lubman, Cheetham, & Yucel, 2015; Meier, et al., 2012; Hall, 2015; Hall & Degenhardt, 2009; Hall, 2009). The lower risk found in studies compared to other psychoactive substances or alcohol and tobacco does not mean 'no risk' because, there is a worrying increase in the demand for healthcare services for cannabis use disorders and associated health conditions (World Health Organization, 2016; United Nations Office on Drugs and Crime (UNODC), 2016).

<sup>&</sup>lt;sup>1</sup> "Substance abuse refers to the harmful or hazardous use of psychoactive substances (alcohol and illicit drugs) while substance dependence is a cluster of behavioural, cognitive, and psychological phenomena (difficulties controlling its use or the strong desire to use, persisting in its use despite harmful consequences, higher priority given to the drug use than other activities or obligations, increased tolerance, physical withdrawal) that develop secondary to repeated use of the substance" (World Health Organization, 2018). Substance use disorders (alcohol, illicit drugs) refers to substance abuse and /or dependence (American Psychiatric Association, 1994).

Individuals using substances are more likely to suffer from mood disorders and this association usually occurs with the more severe forms of substance use disorders and vice versa (Merikangas, et al., 1998; Brière, Rohde, Seeley, & Daniel Klein, 2014; Sullivan, Fiellin, & O'Connor, 2005; Clark, Cuthbert, Lewis-Fernandez, Narrow, & Reed, 2017; Canadian Centre on Substance Abuse, 2013). In other words, as the severity of either disorder increases, the likelihood of the other co-occurring also increases.

#### 1.2 Comorbid substance use and mental health disorders

Mental health and substance use disorders occur on a continuum and when they occur together, they are called concurrent disorders, multimorbidity, comorbid disorders or dual diagnosis (Canadian Centre on Substance Abuse, 2013; Wittchen, Perkonnig, & Reed, 1996; Buckley & Brown, 2006). A concurrent disorder emerges when they intersect at any point on the continuum, resulting in a near-endless list of possible combinations which vary, depending on the type and severity of the mental health problem, the substance of abuse and severity of the abuse. The more severe the first disorder is, the more likely it is concurrent with another disorder (Canadian Centre on Substance Abuse, 2013; Clark, Cuthbert, Lewis-Fernandez, Narrow, & Reed, 2017; Bulloch, Lavorato, Williams, & Patten, 2012).

A large body of evidence has documented the interconnections and adverse interactions between mental disorders and substance use problems (Hasin, et al., 2016; Grant, et al., 2016; Compton, Thomas, Stinson, & Grant, 2007; Brière, Rohde, Seeley, & Daniel Klein, 2014; Brunette, Mueser, & Drake, 2004; George & Vaccarino, 2015; Buckley & Brown, 2006). It is widely recognized that addiction and mental health disorders frequently co-occur. The co-occurrence of substance use and mental health disorders affect the clinical course of both disorders with respect to treatment engagement, thoughts of suicide/attempts, homelessness, increased risk of victimization, life expectancy and treatment outcomes (Burns, Teesson, & O'Neill, 2005; Burcusa & Iacono, 2007; Canadian Centre on Substance Abuse, 2009; Drake, Mueser, Clark, & Wallach, 1996; Spijker, et al., 2004; Boschloo, et al., 2011; Hjorthoj, et al., 2015; Bottomley, et al., 2010; Buckley & Brown, 2006). Compared to patients diagnosed with single SUD or mental health disorder, patients with co-morbid disorders have a higher risk of delayed diagnosis, more severe symptoms, lower compliance with treatment, poorer treatment

outcomes, more impairment in social functioning, increased admissions to emergency departments, higher prevalence of physical co-morbidity, and suicidal tendencies (Langås, Malt, & Opjordsmoen, 2011; Britton, et al., 2015; Borges, Benjet, Orozco, Medina-Mora, & Menendez, 2017; Cornelius, et al., 1995; Garcia-Toro, et al., 2013; Bulloch, Lavorato, Williams, & Patten, 2012; Canadian Institute for Health Information, 2013; Buckley & Brown, 2006). They are more often unemployed, homeless, and involved in violent episodes, or criminal behavior (Langås, Malt, & Opjordsmoen, 2011; Willis, Willis, Male, Henderson, & Manderscheid, 1998).

Why is there a high overlap of substance use and mental health disorders? One theory, the "self-medication hypothesis", postulates that mental health disorders lead to substance use disorders due to the misuse of substances to alleviate mental health symptoms. For example, individuals with anxiety disorders will turn to substances with depressant or calming effects to self-medicate their anxiety (MacDonald, Baker, Stewart, & Skinner, 2000; Khantzian, 1985; Maremmani, Perugi, Pacini, & Akiskal, 2006). A second theory suggests that the use of substances leads to the development of mental health disorders (Kushner, Abrams, & Borchardt, 2000; American Psychiatric Association, 2000). In addition, repeated withdrawal from substances may trigger the development or worsening of a mental health disorder (Schuckit & Hesselbrock, 1994; Zvolensky, Bernstein, Yartz, McLeish, & Feldner, 2008). Another mechanism that might explain the overlap between substance use disorders and mental health disorders is the presence of an overlapping predisposition, that is, a common vulnerability involving genetic and /or environmental factors (Goldman, Orozi, & Ducci, 2005; Kendler, Prescott, Myers, & Neale, 2003; Li & Burmeister, 2009; Agrawal & Lynskey, 2014; Edvardsen, et al., 2008; Agrawal & Lynskey, 2008). Irrespective of the pathway that led to the comorbid state, once an individual has developed both, a vicious cycle may be at play where each disorder maintains or exacerbates the other (Canadian Centre on Substance Abuse, 2009; Stewart & Conrod, 2008; Stewart & Conrod, 2008b).

This co-morbidity represents a complex interaction of genetic, biochemical, cognitive-behavioural and environmental factors which while appearing homogenous in clinical presentations are often heterogeneous in etiology (Swendson & Merikangas, 2000).

#### 1.3 The burden of comorbid substance use and mental health disorder

Evidence suggests that about 50% of individuals seeking help for addiction also have a mental illness while 15-20% of those seeking help for mental illness have a substance use disorder (Canadian Centre on Substance Abuse, 2009; RachBeisel, Scott, & Dixon, 1999; Canadian Institute for Health Information, 2012). Mental and Substance Use (MSU) disorders are primary causes of disability globally, associated with significant health, economic and social costs, and when left untreated these disorders can result in premature death (GBD 2016 Disease and Injury Incidence and Prevalence Collaborators, 2017; Hjorthoj, et al., 2015; Borges, Benjet, Orozco, Medina-Mora, & Menendez, 2017; Flensborg-Madsen, et al., 2009; Canadian Institute for Health Information, 2013). The Global Burden of Disease (GBD) study (2016) highlighted that the disability-adjusted life-years (DALYs) attributable to MSU disorders rose by about 47% between 1990 and 2016, and 12% between 2006 and 2016 (GBD 2016 DALYs and HALE Collaborators, 2017). The MSU were responsible for 7.4% of global DALYs and 22.9% of global years lived with disability (YLD) in 2010, making them the leading cause of YLDs and the fifth leading cause of DALYs at the time (Whiteford, et al., 2013). In 2016, across the lifespan and among both sexes, MSU disorders were consistently shown to be leading causes of YLDs worldwide (GBD 2016 DALYs and HALE Collaborators, 2017).

Comorbid substance use and mental health disorders represent a major health problem in Canada. In Canada, mental health disorders account for 43% of disability and 22% of the total burden of disease (sum of years lived with disability and premature death) and having more than one disorder results in greater disability (Canadian Centre on Substance Abuse, 2009). A study using the Canadian Community Health Survey on Mental Health and Well Being, found that individuals with major depression in the previous 12 months were more likely to report concurrent harmful alcohol use (12.3% compared to 7% in the general population), alcohol dependence (5.8% compared to 2.6% in the general population), and drug dependence (3.2% compared to 0.8% in the general population) (Gravel & Beland, 2005). Conversely, in another study, individuals with SUDs in the previous 12 months were more likely to report a concurrent major depression - 8.8% among alcohol-dependent individuals and 16.1% in persons dependent on an illegal substance compared to 4.0% in the general population (Adlaf, Begin, & Sawka, 2005).

In 2013, The Canadian Institute for Health Information (CIHI) found that Canadians 15 years and older with comorbid SUD and mental illness required more in-patient mental health services, had longer length of stays in the hospital and more re-admissions than those with an isolated diagnosis of either SUD or psychiatric illness (Canadian Institute for Health Information, 2013). The longer length of stays and increased hospital readmissions resulted in higher costs for the healthcare system (Canadian Institute for Health Information, 2013; Book, McNeil, & Simpson, 2005; Odlaug, et al., 2016; Buckley & Brown, 2006). The high rates of comorbid SUD and mental illness and the entanglement with physical illness, homelessness and marginalization poses a major challenge to the health care and social welfare systems across the country (O'Toole, Pollini, Gray, Bigelow, & Ford, 2007; Kamal, et al., 2007; Boyd & Kerr, 2016). Inner-city populations, especially individuals injecting drugs, are at an increased risk of drug-related harm like HIV infection, Hepatitis C infection, severe bacterial infection and death from overdose (Kuyper, Hogg, Montaner, Schechter, & Wood, 2004; United Nations Office on Drugs and Crime (UNODC), 2018).

In British Columbia, an estimated 130,000 persons met the criteria for comorbid substance use and mental health disorders (Patterson, Somers, McIntosh, Shiell, & Frankish, 2008). The Vancouver's Downtown Eastside survey by the Vancouver Police Department showed that 50% of all emergency calls involved people with either mental illness or SUD demonstrating a marked increase in police interaction with mentally ill persons and the resultant draining of resources (Canadian Centre on Substance Abuse, 2009; Boyd & Kerr, 2016). The British Columbia Adolescent Health Survey of students in Grades 7-12 showed that the presence of comorbid mental health and substance use disorders increased the chances of self- harm compared to one disorder (McCreary Centre Society, 2012).

Recognizing the global burden, the World Health Organization's (WHO) World Health Report 2001 recommended the integration of the treatment of mental health and substance use in primary care (World Health Organization, 2001; Canadian Centre on Substance Abuse, 2009; Marel, et al., 2016; Torrens, Rossi, Martinez-Riera, Martinez-Sanvisens, & Balbuena, 2012; Canadian Centre on Substance Abuse, 2013b). Evidence suggests that this integration can enhance service delivery and offer support to clients with comorbid substance use and mental health disorders (Drake, Mercer-McFadden, Mueser, McHugo, & Bond, 1998; Mills, et al., 2012;

Marel, et al., 2016; Kelly & Daley, 2013; Torrens, Rossi, Martinez-Riera, Martinez-Sanvisens, & Balbuena, 2012).

#### 1.4 The context of this research

Comorbid SUDs and mental health disorders are particularly challenging to address in primary health care (Drake, Mueser, Clark, & Wallach, 1996; Britton, et al., 2015; Balkrishnan, Joish, Yang, Jayawant, & Mullins, 2008; Glasner-Edwards, et al., 2009; Stewart & O'Connor, 2009). Over the years, the rates of professional care for mental health disorders and SUDs have increased yet unmet needs for care remains and a significant public health concern (Canadian Centre on Substance Abuse, 2009; Boyd & Kerr, 2016).

Mainstream psychiatric and addiction research and scientific trials have largely excluded comorbid disorders to avoid "muddying the waters" – the uncertainty surrounding the cause of an effect if subjects with both disorders are included in a trial (Canadian Centre on Substance Abuse, 2009). Addiction research using animal models focus on a single condition or substance, therefore, making application to a more complex clinical condition like concurrent disorders difficult. Concurrent disorders are not well understood, and the management provided for them may be inappropriate and can be improved (Canadian Centre on Substance Abuse, 2009).

Co-morbidity research is important because comorbidity has an impact on clinical severity and outcome (Swendson & Merikangas, 2000; Buckley & Brown, 2006; Kessler, Chiu, Demler, Merikangas, & Walters, 2005). Ineffective management of mental health problems and co-occurring substance use disorders can lead to impaired self-care, increased morbidity and mortality, higher health care expenditure and decreased productivity (Drake, Mueser, Clark, & Wallach, 1996; Stewart & O'Connor, 2009; Canadian Institute for Health Information, 2013; Canadian Institute for Health Information, 2012). To develop effective interventions with possible changes to treatment systems, it is crucial we understand these disorders and their overlap (Canadian Centre on Substance Abuse, 2009; Hasin, et al., 2006).

The primary goal of this thesis research is to further our understanding of the relationship between substance use disorders and co-occurring major depression (one of the most prevalent mental health disorders) using nationally representative Canadian population samples and by synthesizing existing nationally representative primary research. This research involves the application of a variety of epidemiological techniques informing three levels of evidence for prevention interventions, program planning, and policy-making.

#### This thesis aims to:

- Demonstrate current trends in comorbid alcohol dependence with major depression in the Canadian population
- Assess the risk of suicide ideation and disability associated with co-morbid substance use disorders with major depression in a nationally representative sample of Canadians.
- Determine the associations between substance use disorders, overweight/obesity and comorbid major depressive disorder.
- Determine the 6-year and 16-year persistence or recurrence of major depression among those with concurrent alcohol dependence.
- Conduct a systematic review and meta-analysis of the existing literature assessing the
  prevalence and strength of association between co-morbid substance use disorders,
  cannabis use disorders with major depression in nationally representative population
  sample surveys.

#### References

- Adlaf, E. M., Begin, P., & Sawka, E. (2005). Canadian Addiction Survey (CAS): A natinal survey of Canadians' use of alcohol nd other drugs: Prevalence of use and related harms: Detailed report. Ottawa: Canadian Centre on Substance Abuse.
- Agrawal, A., & Lynskey, M. (2014). Cannabis controversies: how genetics can inform the study of comorbidity. *Addiction*, 109, 360-370.
- Agrawal, A., & Lynskey, M. T. (2008). Are there genetic influences on addiction: Evidence from family, adoption and twin studies. *Addiction*, 103(7), 1069-81.
- American Psychiatric Association. (2000). *Diagnostic and Statistical Manual of Mental Disorders. Text Revision Fourth.* Washington, D. C.: American Psychiatric Association.
- American Psychiatric Association. (2013). *Diagnostic and Statistical Manual of Mental Disorders (Fifth ed.)*. Arlington, VA: American Psychaitric Publishing.
- Auxier, A., Runyan, C., Mullin, D., Menderhall, T., Young, J., & Kessler, R. (2012). Behavioral health referrals and treatment initiation rates in integrated primary care: a Collaborative Care Research Network Study. *Translational Medicine*, 2, 337-44.
- Balkrishnan, R., Joish, V. N., Yang, T., Jayawant, S. S., & Mullins, C. D. (2008). The economic burden associated with SSRI treatment failure in a managed care population. *Journal of Medical Economics*, 11, 601-610.
- Book, S. W., McNeil, R. B., & Simpson, K. N. (2005). Treating alcoholics with a co-occurring anxiety disorder: A Markov model to predict long term costs. *Journal of Dual Diagnosis*, 1, 53-62.
- Borges, G., Benjet, C., Orozco, R., Medina-Mora, M.-E., & Menendez, D. (2017). Alcohol, cannabis and other drugs and subsequent suicide ideation and attempt among young Mexicans. *Journal of Psychaitric Research*, *91*, 74-82.
- Boschloo, L., Vogelzangs, N., Smit, J. H., van den Brink, W., Veltman, D. J., Beekman, A. T., & Penninx, B. W. (2011). Comorbidity and risk indicators for alcohol use disorders among persons with anxiety and/or depressive disorders: Findings from the Netherlands Study of depression and Anxiety (NESDA). *J. Affect. Disord*, 131, 233-242.
- Bottomley, C., Nazareth, I., Torres-Gonzalez, F., Svab, I., Maaroos, H.-I., Geerlings, M. I., . . . King, M. (2010). Comparion of risk factors for the onset and maintenace of depression. *Br. J. Psychiatry*, 196(1), 13-17.
- Boyd, J., & Kerr, T. (2016). Policing 'Vancouver's Mental Health Crisis': A Critical Discourse Analysis. *Critical Public Health*, 26(4), 418-433.
- Brière, F. N., Rohde, P., Seeley, J. R., & Daniel Klein, D. (2014). Comorbidity Between Major Depression and Alcohol Use Disorder From Adolescent to Adulthood. *Compr Psychiatry*, 55(3), 526-533.

- Britton, P. C., Stephens, B., Wu, J., Kane, C., Gallegos, L. A., Tu, X., & Conner, K. R. (2015). Comorbid depression and alcohol use disorders and prospective risk for suicide attempt in the year following inpatient hospitalization. *Journal of Affective Disorders*, 187, 151-155.
- Brunette, M., Mueser, K., & Drake, R. (2004). A review of research on residential programs for people with severe mental illness and co-occurring substance use disorders. *Drug and Alcohol Review*, 23(4), 471-481.
- Buckley, P. F., & Brown, E. S. (2006). Prevalence and consequences of dual diagnosis. *J. Clin. Psychiatry*, 67(7), e01.
- Bulloch, A., Lavorato, D., Williams, J., & Patten, P. (2012). Alcohol Consumption and Major Depression in the general population: the critical improtance of dependence. *Depression and Anxiety*, 29, 1058-1064.
- Burcusa, S. L., & Iacono, W. G. (2007). Risk of Recurrence in Depression. *Clin Psychol Rev*, 27(8), 959-985.
- Burns, L., Teesson, M., & O'Neill, K. (2005). The impact of comorbid anxiety and depression on alcohol treatment outcomes. *Addiction*, *101*, 787-796.
- Canadian Centre on Substance Abuse. (2009). *Substance Abuse in Canada: concurrent disorders*. Ottawa, ON: Canadian Centre on Substance Abuse.
- Canadian Centre on Substance Abuse. (2013). When Mental health and Substance Abuse Problems Collide: understanding, preveting, Identifying and Addressing Mental health Disorders and Substance Abuse Issues in Youth. Ottawa: Canadian Centre on Substance Abuse (CCSA).
- Canadian Centre on Substance Abuse. (2013b). A Systems Approach to Substance Use Services in Canada. Ottawa, ON: Canadian Centre on Substance Abuse (CCSA).
- Canadian Institute for Health Information. (2012). *Hospital Mental Health Services in Canada*, 2009-2010. Ottawa, ON: Canadian Institute for Health Information.
- Canadian Institute for Health Information. (2013). Hospital Mental Health Services for Concurrent Mental illness and Substance Use Disorders in Canada: Analysis in Brief. Ottawa: Canadian Institute for Health Information (CIHI).
- Canadian Substance Use Costs and Harms Scientific Working Group. (2018). *Canadian* substance use costs and harms (2007-2014). Ottawa, Ontario: Canadian Institute for Substance Use Research and the Canadian Centre on Substance Abuse.
- Clark, L. A., Cuthbert, B., Lewis-Fernandez, R., Narrow, W. E., & Reed, G. M. (2017). Three Approaches to Understanding and Classifying Mental Disorder: ICD-11, DSM-5, and the National Institute of Mental Health's Research Domain Criteria (RDoC). *Psychological Science in the Public Interest*, 18(2), 72-145.

- Compton, W. M., Thomas, Y. F., Stinson, F. S., & Grant, B. F. (2007). Prevalence, correlates, disability and comorbidity of DSM-IV drug abuse and dependence in the United States: results from the national epidemiologic survey on alcohol and related conditions. *Arch. Gen. Psychiatry*, *64*, 566-576.
- Cornelius, J. R., Salloum, I. M., Mezzich, J., Cornelius, M. D., Fabrega, H., & Ehler, J. G. (1995). Disproportionate suicidality in patients with comorbid major depression and alcoholism. *Am. J. Psychiatry*, *152*, 358-364.
- Drake, R. E., Mercer-McFadden, C., Mueser, K. T., McHugo, G. J., & Bond, G. R. (1998). Review of integrated mental health and substance abuse treatment for patients with dual diagnosis. *Schizophrenia Bulletin*, 24(4), 589-608.
- Drake, R. E., Mueser, K. T., Clark, R. E., & Wallach, M. A. (1996). The course, treatment, and outcome of substance disorder in persons with severe mental illness. *American Journal of Orthopsychiatry*, 66, 42-51.
- Druss, B., Rosenheck, R., & Sledge, W. (2000). Health and disability costs of depressive illness in a major U.S. corporation. *Am J Psychiatry*, *157*, 1274-1278.
- Edvardsen, J., Torgersen, S., Røysamb, E., Lygren, S., Skre, I., Onstad, S., & Oien, P. A. (2008). Heritability of bipolar spectrum disorders. Unity or heterogeneity? *Journal of Affective Disorders*, 106(3), 229-40.
- Flensborg-Madsen, T., Knop, J., Mortensen, E. L., Becker, U., Sher, L., & Grønbæk, M. (2009). Alcohol use disorders increase the risk of completed suicide- irrespective of other pyschaitric disorders. A longitudinal cohort study. *Psychiatry Research*, *167*, 123-130.
- Garcia-Toro, M., Rubio, J. M., Gili, M., Roca, M., Jin, C. J., Liu, S.-M., . . . Blanco, C. (2013). Persistence of chronic major depression: A national prospective study. *Journal of Affective Disorders*, *151*, 306-312.
- GBD 2016 DALYs and HALE Collaborators. (2017). Global, regional, and national disability-adjusted life-years (DALYs) for 333 diseases and injuries and healthy life expectancy (HALE) for 195 countries and territories, 1990-2016: a systematic analysis for the Global Burden of Disease Study 2016. *Lancet*, 390, 1260-344.
- GBD 2016 Disease and Injury Incidence and Prevalence Collaborators. (2017). Global, regional, and national incidence, prevalence, and years lived with disability for 328 diseases and injuries for 195 countries, 1990-2016: a systematic analysis for the Global Burden of Disease Study 2016. *Lancet*, 390, 1211-59.
- GBD 2016 Risk Factors Collaborators. (2017). Global, regional, and national comparative risk assessment of 84 behavioural, environmental and occupational, and metabolic risk or clusters of risks, 1990-2016: a systematic analysis for the Global Burden of Disease Study 2016. *Lancet*, 390, 1345-422.

- George, T., & Vaccarino, F. (2015). Substance abuse in Canada: the Effects of Canadis Use during Adolescence. Ottawa, ON: Canadian Centre on Substance Abuse.
- Glasner-Edwards, S., Marinelli-Casey, P., Hillhouse, M., Ang, A., Mooney, L. J., & Rawson, R. (2009). Depression among methamphetamine users: Association with outcomes from the methamphetamine treatment project at 3-year follow-up. *Journal of Nervous and Mental Disease*, 197, 225-231.
- Goldman, D., Orozi, G., & Ducci, F. (2005). The gentics of addictions: Uncovering the genes. *Nature Reviews Genetics*, 6, 521-532.
- Grant, B. F., Saha, T. D., Ruan, W. J., Goldstein, B. R., Chou, S. P., Jung, J., . . . Hasin, D. S. (2016). Epidemiology of DSM-5 drug use disorder: Results from the National Epidemiologic Survey on Alcohol and Related Conditions-III. *JAMA Psychiatry*, 73(1), 39-47.
- Gravel, R., & Beland, Y. (2005). Canadian Community Health Survey on Mental Health and Well Being. *Canadian Journal of Psychaitry*, 50, 573-579.
- Hall, W. (2009). The adverse health effects of cannabis use: what are they, and what are their implications for policy? *International Journal of Drug Policy*, 20(6), 458-466.
- Hall, W. (2015). What has research over the past two decades revealed about the adverse health effects of cannabis use? *Addiction*, 114(1), 19-35.
- Hall, W., & Degenhardt, L. (2009). Adverse health effects of non-medical cannabis use. *The Lancet*, *374*(9698), 1383-1391.
- Hasin, D. S., Kerridge, B. T., Saha, T. D., Huang, B., Pickering, R., Smith, S. M., . . . Grant, B. F. (2016). Prevalence and Correlates of DSM-5 Cannabis Use Disorder, 2012-2013: Findings from the National Epidemiologic Survey on Alcohol and Related Condtions-III. *Am J Psychiatry*, 173, 588-599.
- Hasin, D., Samet, S., Nunes, E., Meydan, J., Matseoane, K., & Waxman, R. (2006). Diagnosis of Comorbid Psychiatric Disorders in Substance Users Assessed With the Psychiatric Research Interview for Substance and Mental Disorders for DSM-IV. *Am J Psychiatry*, 163, 689-696.
- Hjorthoj, C., Ostergaard, M., Benros, M., Toftdahl, N., Erlangsen, A., Andersen, J., & Nordentoft, M. (2015). Association between alcohol and substance use disorders and all cause and cause-specific mortalility in Schizophrenia, bipolar disorder and unipolar depression: a nationwide, prospective, register-based study. *Lancet Psychiatry*, 2, 801-808.
- Kamal, F., Flavin, S., Campbell, F., Behan, C., Fagan, J., & Smyth, R. (2007). Factors affecting outcome of methadone maintenace treatment in opiate dependence. *Irish Medical Journal*, 100, 393-397.

- Kelly, T. M., & Daley, D. C. (2013). Integrated treatment of substance use psychiatric disorders. *Social Work in Public Health*, 28, 388-406.
- Kendler, K. S., Prescott, C. A., Myers, J., & Neale, M. C. (2003). The structure of genetic and environmental risk factors for common psychiatric and substance use diorders in men and women. *Archives of Psychiatry*, 60(9), 929-37.
- Kennedy, B., Lin, Y., & Schwab, J. (2002). Work, social and family disabilities of subjects with anxiety and depression. *South Med J*, 95, 1424-1427.
- Kessler, R. C., Chiu, W. T., Demler, O. R., Merikangas, K., & Walters, E. E. (2005). Prevalence, severity, and comorbidity of 12-month DSM-IV disorders in the national Comorbidity Survey Replication. *Arch. Gen. Psychiatry*, 62(6), 617-627.
- Khantzian, E. J. (1985). The self-medication hypothesis of addictive disorders: Focus on heroin and cocaine dependence. *American Journal of Psychiatry*, *142*, 1259-1264.
- Kushner, M. G., Abrams, K., & Borchardt, C. (2000). The relationship between anxiety disorders and alcohol use disorders: A review of major perspectives and findings. *Clinical Psychology Review*, 20, 149-171.
- Kuyper, L. M., Hogg, R. S., Montaner, J. S., Schechter, M. T., & Wood, E. (2004). The cost of inaction on HIV trasmission among injection drug users and the potential fo effective interventions. *Journal of Urban Health: Bulletin of the New York Academy of Medicine*, 81, 655-660.
- Lachenmeier, D. W. (2015). Comparative risk assessment of alcohol, tobacco, cannabis and other illicit drugs using the margin of exposure approach. *Scientific Reports*, 5(8126).
- Langås, A.-M., Malt, F. U., & Opjordsmoen, S. (2011). Comorbid mental disorders in substance users from single catchment area a clinical study. *BMC Psychiatry*, 11, 25.
- Li, M. D., & Burmeister, M. (2009). New insights into the genetics of addiction. *Nature Reviews Genetics*, 10, 225-231.
- Lim, K.-L., Jacobs, P., Ohinmaa, A., Schopflocher, D., & Dewa, C. S. (2008). A new Population-based measure of the economic burden of mental illness in Canada. *Chronic Diseases in Canada*, 28(3), 92-98.
- Lubman, D. I., Cheetham, A., & Yucel, M. (2015). Cannabis and adolescent brain development. *Pharmacology and Therapeutics*, *148*, 1-16.
- MacDonald, A. B., Baker, J. M., Stewart, S. H., & Skinner, M. (2000). Effects of alcohol on the response to hyperventilation of participants high and low in anxiety sensitivity. *Alcoholism: Clinical and Experimental Research*, 24, 1656-1665.
- Marel, C., Mills, K. L., Kingston, R., Gournay, K., Deady, M., Kay-Lambkin, F., . . . Teesson, M. (2016). Guidelines on the mangement of co-occurring alcohol and other drug and mental health conditions in alcohol and other drug treatment settings (2nd Edition).

- Sydney, Australia: Centre of Research Excellence in Mental Health and Substance Use, National Drug and Alcohol Research centre, University of New South Wales.
- Maremmani, I., Perugi, G., Pacini, M., & Akiskal, H. S. (2006). Toward a uniatry perspective on the bipolar spectrum and substance abuse: Opiate addiction as a pardigm. *Journal of Affective Disorders*, *93*(1-3), 1-12.
- McCreary Centre Society. (2012). *Mental health and Substance Use: A BC Adolescent Health Survey 2008 Factsheet. McCreary Centre Society.* Vancouver: http://www.mcs.bc.ca/pdf/AHS4\_Mental\_Health\_Substance\_Use\_Factsheet.pdf.
- Meier, M. H., Caspi, A., Ambler, A., Harrington, H.-L., Houts, R., Keefe, R. S., . . . Moffitt, T. E. (2012). Persistent cannabis users show neuropsychological decline from childhood to midlife. *Proceedings of the National Academy of Sciences of the United States of America (PNAS)*, 109(40), E2657-E2664.
- Merikangas, K. R., Mehta, R. L., Molnar, B. E., Walters, E. E., Swendsen, J. D., Aguilar-Gaziola, S., . . . Wittchen, H.-U. (1998). Comorbidity of substance use disoders with mood and anxiety disorders: results of the International Consortium in Psychiatric Epidemiology. *Addict Behav.*, 23, 893-907.
- Mills, K. L., Deady, M., Teesson, M., Sannibale, C., Proudfoot, H., Burns, L., & Mattick, R. (2012). Guidelines on the management of co-occurring mental health conditions in alcohol and other drug treatment settings: how useful are they? *Ment. Health Subst. Use*, 5, 160-172.
- Nutt, D., King, L. A., Saulsbury, W., & Blakemore, C. (2007). Development of a rational scale to assess the harm of drugs. *The Lancet*, *369*(9566), P1047-1053.
- O'Toole, T., Pollini, R., Gray, P. J., Bigelow, G., & Ford, D. (2007). Factors identifying high-frequency and low-frequency health service utilization among substance-using adults. *Journal of Substance Abuse Treatments*, 33(1), 51-59.
- Odlaug, B. L., Gual, A., DeCourcy, J., Perry, R., Pike, J., Heron, L., & Rehm, J. (2016). Alcohol Dependence, Co-occurring Conditions and Attributable Burden. *Alcohol and Alcoholism*, 51(2), 201-209.
- Patterson, M., Somers, J., McIntosh, K., Shiell, A., & Frankish, C. J. (2008). Housing and Support for Adults with Severe Addictions and /or Mental Health Illness in British Columbia. CARMAH Simon Fraser University.
- Pearson, C., Janz, T., & Ali, J. (2013). *Health at a Glance. Mental and substance use disorders in Canada*. Retrieved August 04, 2015, from Statistics Canada: http://www.statcan.gc.ca/pub/82-624-x/2013001/article/11855-eng.pdf
- RachBeisel, J., Scott, J., & Dixon, L. (1999). Co-occurring severe mental illness and substance use disorders: a review of recent research. *Psychiatr Serv*, *50*, 1427-34.

- Schuckit, M. A., & Hesselbrock, V. (1994). Alcohol dependence and the anxiety disorders: What is the relationship? *American Journal of Psychiatry*, 151, 1723-1733.
- Spijker, J., de Graaf, R., Bijl, R., Beekman, A. T., Ormel, J., & Nolen, W. A. (2004).

  Determinants of persistence of major depressive episodes in the general population.

  Results from the Netherlands Mental Health Survey and Incidence Study (NEMESIS). *Journal of Affective Disorders*, 81, 231-240.
- Stewart, S. H., & Conrod, P. J. (2008). *Anxiety and substance use disorders: The vicious cycle of comorbidity*. New York: Springer.
- Stewart, S. H., & Conrod, P. J. (2008b). Anxietydisorder and substance use disorder comorbidity: Common themes and future directions. In S. H. Stwaert, & P. J. Conrod (Eds.), *Anxietyand subsnatnce use disorder: The vicoius cycle of co-morbidity* (pp. 239-257). New York: Springer.
- Stewart, S. H., & O'Connor, R. M. (2009). Treating anxiety disorders in the context of concurrent substance misuse. In D. Sookman, & R. Leahy (Eds.), *Treatment of Resistent Anxiety Disorders* (pp. 291-323). New York: Routledge.
- Stewart, W., Ricci, J., Chee, E., Hahn, S., & Morganstein, D. (2003). Cost of lost productive work time among US workers with depression. *JAMA*, 289, 3135-3144.
- Substance Abuse and Mental Health Services Administration (US). (2016). Facing Addiction in America: The Surgeon General's Report on Alcohol, Drugs, and Health. Washington (DC): US Department of Health and Human Services.
- Sullivan, L. E., Fiellin, D. A., & O'Connor, P. G. (2005). The prevalence and impact of alcohol problems in major depression: a systematic review. *Am. J. Med*, *118*, 330-341.
- Swendson, J. D., & Merikangas, K. R. (2000). The comorbidity of depression and substance use disorders. *Clinical Psychology Review*, 20(2), 173-189.
- Torrens, M., Rossi, P. C., Martinez-Riera, R., Martinez-Sanvisens, D., & Balbuena, A. (2012). Psychiatric co-morbidity and substance use disorders: treatment in parallel systems or in one integrated system? *Substance Use and Misuse*, 47, 1005-1014.
- United Nations Office on Drugs and Crime (UNODC). (2015). *World Drug Report 2015*. Vienna: United Nations publication.
- United Nations Office on Drugs and Crime (UNODC). (2016). *World Drug Report 2016*. Vienna: United Nations publication.
- United Nations Office on Drugs and Crime (UNODC). (2018). *World Drug Report*. Vienna: United Nations Publications.
- Volkow, N. D., Baler, R. D., Compton, W. M., & Weiss, S. R. (2014). Adverse health effects of marijuana use. *N Engl J Med*, *370*(23), 2219-2227.

- Whiteford, H. A., Degenhardt, L., Rehm, J., Baxter, A. J., Ferrari, A. J., Erskine, H. E., . . . Vos, T. (2013). The Global Burden of Mental and Subatnace Use Disorders, 2010. *The Lancet*, 382, 1575-1586.
- Willis, A. G., Willis, G. B., Male, A., Henderson, M., & Manderscheid, R. W. (1998). Mental illness and disability in the US adult household population. In R. W. Menderscheid, & M. J. Henderson (Eds.), *Mental Health United States. Center for Mental Health Services* (p. 118). Washington US: Center for Mental Services, DHHS Pub No. (SMA) 99-3285.
- Wittchen, H. U., Perkonnig, A., & Reed, U. (1996). Co-morbidity of mental disorders and substance disorders. *European Addiction research*, 2, 36-47.
- World Health Organization. (1992). *The ICD-10 classification of mental and behavioural disorders: clinical description and diagnostic guidelines*. Geneva, Switzerland: World Health Organization.
- World Health Organization. (2001). *The World Health Report, 2001*. Geneva, Switzerland: World Health Organization.
- World Health Organization. (2014a). *Global status report on alcohol and health 2014*. Geneva, Switzerland: World Health Organization. Retrieved January 31, 2018, from http://apps.who.int/iris/bitstream/10665/112736/1/9789240692763\_eng.pdf
- World Health Organization. (2016). *The health and social effects of nonmedicinal cannabis use*. Geneva, Switzerland: World Health Organization.
- Zvolensky, M. J., Bernstein, A., Yartz, A. R., McLeish, A. C., & Feldner, M. T. (2008). Cognitive-behavioral treatment of co-morbid panic psychopathology and tobacco use and dependence. In S. H. Stewart, & P. J. Conrod (Eds.), *Anxiety and Substance use disorders: the vicious cycle of co-morbidity* (pp. 177-200). New York: Springer.

#### CHAPTER 2. STUDY DESIGNS AND METHODS

This thesis involves the secondary use of survey data and a review of existing literature. It consists of five major studies (see Table 2-1) and a concluding chapter on the overall implications for future research direction, program and policy development (Chapter 8).

# 2.1 Chapter 3: Time trends in the prevalence of alcohol dependence and comorbid major depression in the Canadian population (1996/97-2012)

Is the frequency of depression, alcohol dependence, and comorbid depression with alcohol dependence changing over time or have they remained static? The time trends in the prevalence of alcohol dependence, major depression and comorbid alcohol dependence with major depression were assessed in this chapter using data from four national Canadian cross-sectional surveys between 1996/97 to 2012. The National Population Health Survey (NPHS) 1996/97, The Canadian Community Health Survey, 2001 (CCHS 1.1), The Canadian Community Health Survey, Mental Health and Wellbeing, 2002 (CCHS 1.2) and The Canadian Community Health Survey, Mental Health component, 2012 (CCHS 2012:MH). As cross-sectional surveys, with different diagnostic criteria used over the years, the level of evidence generated is weak (Figure 2-1) but it is the best currently available. The surveys used are large nationally representative samples and of high quality.

The analyses involved age and gender standardization of prevalence estimates for alcohol dependence, major depression and comorbid alcohol dependence and major depression using the 2001 census data for standardization.

Figure 2-1. Hierarchy of evidence



Modified from (Griffin, Jordan, & El Gawad, 2016)

# 2.2 Chapter 4: Co-morbid substance use and major depression: disability and risk of suicide in a nationally representative sample

In this chapter, I assessed the risk of suicidal ideation and disability associated with the comorbid major depression with substance use disorder diagnosis compared to single diagnosis of either major depression or substance use disorder, or neither diagnosis. The data examined in this chapter was from the Canadian Community Health Survey, 2012: Mental Health Component (CCHS, 2012: MH).

This survey is a cross sectional study design. Although cross sectional study designs do not allow for causal inference, they are analytical designs that are representative of the Canadian population and thus can provide very useful information on prevalence and associated risk factors. This survey is of high quality and a large sample size (N=25 113).

Multilevel logistic regression models were used to assess two outcomes of interest, the risk of suicide and associated disability in comorbid substance use disorders and major depression.

# 2.3 Chapter 5: Substance use disorder, overweight/obesity and co-morbid major depression

The co-existence of obesity and substance use disorder is said to be highly prevalent and the relationship is inverse. Being obese or underweight are risk factors for a variety of physical health problems. In this chapter, I assessed the relationship between substance use and obesity with underlying comorbid major depression in a national sample of Canadians.

The Canadian Community Health Survey, 2012: Mental Health Component (CCHS, 2012: MH) was also used for this chapter and it has been described in the previous Section 2.2 The risk of overweight and obesity were assessed with underlying comorbid substance use disorders and major depression using multinomial regression models.

## 2.4 Chapter 6: Alcohol dependence and the persistence or recurrence of major depression

The National Population Health Survey was used for this chapter. This is a national longitudinal study of 17, 276 participants. This design is superior to cross sectional designs because it has temporal component to assess cause and effect. Its major drawback is the loss of participants due to follow-up.

In this chapter, the persistence or recurrence of major depression was the outcome of interest. The 6-year and 16-year persistence or recurrence were assessed in the presence of concurrent alcohol dependence and other risk factors.

In this longitudinal analysis, modified Poisson models were used to fit the data.

## 2.5 Chapter 7: A systematic review and meta-analysis of comorbid substance use disorders, cannabis use disorders with major depression.

This chapter is a systematic review of the associations between co-morbid substance use disorders, cannabis use disorders with major depression in nationally representative population-

based surveys. This review was guided by the Preferred Reporting Items for Systematic Reviews and Meta-analysis (PRISMA) guidelines (Liberati, et al., 2009). This study design, a systematic review with meta-analysis represents the strongest and most informative source of evidence (Figure 2-1) for clinicians to keep up-to-date and informed policy-making. The most notable limitations are potential publication bias and the pooling of evidence from studies of different quality.

In summary, Table 2-1 below summarizes the topics, study design and methods of analysis used in subsequent chapters of this thesis.

Table 2-1 Summary of studies in this thesis

Study design	Title of study	Method & analysis
Level of evidence		
Meta-analysis	Chapter 7 A systematic review and meta-analysis of	Systematic review;
High	comorbid substance use disorders, cannabis use disorders, with major depression	Meta-analysis;
Prospective cohort	Chapter 6 Alcohol dependence and the persistence or	Descriptive analysis;
Moderate	recurrence of major depression	Modified Poisson regression
Cross-sectional	Chapter 5 Substance use disorder, overweight/obesity	Descriptive
Low to medium depending on the specifics of the survey design	and co-morbid major depression	Multinomial regression
	Chapter 4 Co-morbid substance use with major	Descriptive
	depression: disability and risk of suicide in a nationally representative sample	Multilevel logistics regression
Time series	<b>Chapter 3</b> Time trends in the prevalence of comorbid alcohol dependence and major depression in the Canadian population (1996/97-2012)	Descriptive
Low to medium	California population (1220/27, 2012)	

#### References

- Griffin, M., Jordan, D. J., & El Gawad, A. (2016). Teaching Evidence Based Medicine in Surgical Education; the Challenges and Techniques in Training. *open Medicine Journal*, *Suppl-3*, *M8*, 337-345.
- Liberati, A., Altman, D. G., Tetzlaff, J., Mulrow, C., Gotzsche, P. C., Ioannidis, J. P., . . . Moher, D. (2009). The PRISMA statement for reporting systematic reviews and meta-analyses of studies that evaluate health care interventions: explanation and elaboration. *Ann. Intern. Med.*, 151, W65-W94.

# CHAPTER 3. TIME TRENDS IN THE PREVALENCE OF ALCOHOL DEPENDENCE AND COMORBID MAJOR DEPRESSION IN THE CANADIAN POPULATION (1996/97-2012)

#### 3.1 Introduction

Major depression and alcohol use disorders (AUD) are among the most prevalent mental disorders in Canada (Pearson, Janz, & Ali, 2013) and are significant causes of disability burden in most regions of the world (World Health Organization, 2001). In 2016, the disability-adjusted live years (DALYs) and death attributed to alcohol were 4.2% and 5.2% respectively, making alcohol the seventh-leading cause of DALYs and death (GBD 2016 Risk Factors Collaborators, 2017; GBD 2016 Alcohol Collaborators, 2018).

The concurrent existence of major depression and alcohol dependence is common (Deykin, Levy, & Wells, 1987; Regier, et al., 1990; Grant & Harford, 1995; Grant, et al., 2015; Grant B. F., et al., 2004). Compared to the general population, the risk of becoming alcohol dependent is significantly higher in individuals diagnosed with depression and vice versa (Kessler, et al., 1996; Kessler, et al., 1997; Brière, Rohde, Seeley, & Daniel Klein, 2014; Britton, et al., 2015). Evidence from five US Epidemiological Catchment Area community surveys suggests that the odds of developing Major Depressive Episode (MDE) after 1 year has a dose-dependent relationship with the baseline severity of alcohol dependence and vice versa (Gilman & Abraham, 2001). In their systematic review, Sullivan et al concluded that lifetime alcohol use disorder occurs in 30% (range 10-60%) of individuals with depression compared to 16-24% of the general population (Sullivan, Fiellin, & O'Connor, 2005).

The comorbidity of alcohol dependence and depression is likely to remain a significant public health concern because the prevalence of both disorders has always been high in the younger age groups (Klerman & Weissman, 1989; Helzer, et al., 1990; Burke, Burke, Rae, & Regier, 1991; Blazer, Kessler, McGonagle, & Swartz, 1994; Wittchen, Nelson, & Lachner, 1998; Cross-National Collaborative Group, 1992; Grant, et al., 2015; Grant, et al., 2009). With the early onset, comes the increased risk of secondary psychiatric conditions (Christie, et al., 1988; Rohde, Lewinsohn, & Seeley, 1991; Giaconia, et al., 1994; Kasch & Klein, 1996; Brière, Rohde, Seeley, & Daniel Klein, 2014). Comorbidity also presents as a more severe disease with lower

levels of functioning, more suicidal behaviours, violence and polysubstance use (Swanson, Holzer, Ganju, & Jono, 1991; Cornelius, et al., 1995; Britton, et al., 2015; Brière, Rohde, Seeley, & Daniel Klein, 2014; Hjorthoj, et al., 2015; Borges, Benjet, Orozco, Medina-Mora, & Menendez, 2017) leading to increased health and social service utilization. Studies on the relationship of alcohol dependence and major depression have focused on several areas such as, prevalence, strength of the association, causation (Merikangas, Leckman, Prusoof, Pauls, & Weissman, 1985; Schuckit, 1986; Coryell, Winokur, Keller, Scheftner, & Endicott, 1992; Grant, et al., 2015), and chronicity (Coryell, Winokur, Keller, Scheftner, & Endicott, 1992; Burcusa & Iacono, 2007). Very few studies have assessed the time trends of these conditions and most time trends look at these conditions independently, not the comorbidity (Grant B. F., et al., 2004; Patten, et al., 2015; Wiens, et al., 2017). For example, in their study on the trend of major depression in the Canadian population, Patten et al (2015) found that the prevalence of major depression is not increasing.

Important research and public health implications come with changes in the prevalence of comorbid alcohol dependence and major depression. Understanding true changes in the prevalence of a complex disorder with both genetic and environmental influences over time may be crucial in interpreting research on etiology (Rice, et al., 2003). Changing prevalence would suggest changes in the level of environmental risk since the distribution of risk or protective genetic factors do not vary within a period as short as a decade (Grant B. F., et al., 2004). The need for focused planning in policy and prevention efforts is dependent on accurate information on changes in potentially vulnerable groups (Grant B. F., et al., 2004). It is important for projecting future services, treatment needs and understanding the impact of shifting demographics. The paucity of studies on time trends in the prevalence of comorbid alcohol dependence and major depression reflects a major gap in public health information. This present study is in part, designed to bridge the gap and provide some information.

#### 3.2 Objectives

This study was aimed to assess the time trends in the lifetime prevalence of alcohol dependence, major depression and comorbid alcohol dependence with major depression in Canada from 1996/1997 to 2012.

#### 3.3 Methods

#### 3.3.1 Data Sources

Data were from four Canadian national surveys. These surveys were selected because the variables major depression and alcohol dependence were both assessed to allow for comorbidity estimates.

#### • The National Population Health Survey (NPHS)1996/97: Household Component

The National Population Health Survey, the NPHS was conducted between June 1, 1996 and June 30, 1997 and had a total number of respondents of 81,804. It included household residents across all age groups in all provinces and excluded populations on Indian Reserves, Canadian Forces Bases and some remote areas in Ontario and Quebec and northern territories. The survey captured questions related to health status, use of health services, determinants of health and a range of demographic and economic information (Statistics Canada, 2015).

#### • The Canadian Community Health Survey, 2001: Cycle 1.1 (CCHS 1.1)

The Canadian Community Health Survey, 2001 (CCHS 1.1) is a cross-sectional survey and the first cycle in a series designed to collect information related to health status, health care utilization and health determinants for the Canadian population. The sampling frame included persons aged 12 years or older, living in private occupied dwellings and excluded individuals living on Indian Reserves and on Crown Lands, Institutional residents, full-time members of the Canadian Armed Forces and residents of certain remote regions. Data was collected between September 5, 2000 and November 30, 2001. The total sample was 130,880 (Statistics Canada, 2005).

## Canadian Community Health Survey, 2002: Cycle 1.2, Mental Health and Wellbeing (CCHS 1.2)

The CCHS 1.2 assessed characteristics associated with the mental health of Canadians such as the status, determinants, and utilization. Data was collected between May 2002 and December 2002, with a total sample of 36,984 Canadians who were 15 years or older and resident in one of the ten provinces. Individuals that were full-time members of the Canadian Forces were not

sampled. In addition, individuals who were resident in remote areas, Indian reserves, Crown Lands, or institutions were excluded (Statistics Canada, 2007).

## • The Canadian Community Health Survey 2012 – Mental Health Component (CCHS 2012:MH)

The CCHS 2012: MH is a comprehensive look at mental health with respect to who is affected by specific mental health disorders, positive mental health, access to and utilization of formal and informal mental health services and support; as well as individual functionality, regardless of the presence of a mental health problem (Statistics Canada, 2014). Data collection was between January 01, 2012 and December 31, 2012. The survey included persons aged 15 years or more and resident in one of the ten Canadian provinces. Criteria for exclusion from the survey were living in certain remote areas, institutions, and reserves. In addition, full-time members of the Canadian Forces were not surveyed. These excluded populations make an estimated 3% of the target national population (Statistics Canada, 2014). The total number of respondents were 25,113 (Statistics Canada, 2014).

#### 3.3.2 Diagnostic Criteria

The diagnosis of lifetime major depression and alcohol dependence in NPHS 96/97 and CCHS 2001 were derived from the World Health Organization Composite International Diagnostic Interview Short Form (CIDI-SF) based on the Diagnostic and Statistical Manual of Mental Disorders (DSM) III-R criteria (Statistics Canada, 2005; Statistics Canada, 2015).

The World Mental Health version of the Composite International Diagnostic Interview (WMH-CIDI) was used to derive the diagnosis of lifetime major depression and alcohol dependence in CCHS 1.2 and CCHS 2012: MH. However, in CCHS 1.2, the WMH-CIDI was based on both DSM-III-R and DSM-IV criteria while in CCHS 2012: MH it was based on DSM-IV criteria (Statistics Canada, 2007; Statistics Canada, 2014). The CIDI-SF and WMH-CIDI are structured diagnostic tools made for comparative and easier administration of epidemiological surveys across populations (Kessler, Andrews, Mroczek, Ustun, & Wittchen, 1998; Kessler & Ustun, 2004).

#### 3.3.3 Statistical Analyses

Analysis was done using Stata version 14. First, age and gender standardization of all four datasets to get standard proportions for each age-gender strata were done using the 2001 census data for ages 15years and older. Since age and gender are related to the outcomes, the standardization ensures the removal of their confounding effects and allows for comparison of prevalence estimates across surveys with different age structures over time. Second, a new variable *standard weight* was generated for each dataset. Next, the census proportions of each corresponding age-gender strata were assigned using the standard weight variable. The outcome variables, major depression and alcohol dependence were coded dichotomous, where the absence of the outcome is '0' and presence is '100' to give prevalence in percentages. Comorbid alcohol dependence with major depression was derived as a new variable by combining alcohol dependence and major depression and coded dichotomous (comorbid versus no diagnosis of either alcohol dependence or major depression, isolated major depression and isolated alcohol dependence). Variables for age, gender, marital status, highest level of education and total household income were recoded to have the same categorization and labels in all datasets.

Age-gender-adjusted prevalence estimates and 95% confidence intervals (95% CI) for alcohol dependence, major depression, and comorbid alcohol dependence with major depression were generated using the *svy: mean* command with the standard weight variable on Stata. Prevalence estimates were calculated by age, gender, marital status, highest level of education, and total household income. Complex sampling methods of the surveys were accounted for with the survey weights provided in the datasets by Statistics Canada. Graphical display of results was done in Microsoft Excel.

#### 3.4 Results

## 3.4.1 Prevalence of alcohol dependence, major depression and comorbid alcohol dependence and major depression

The survey characteristics of all datasets in this analysis and the accuracy of diagnostic instruments used (Kessler, Andrews, Mroczek, Ustun, & Wittchen, 1998; Kessler, et al., 2004) are shown in table 3-1. Table 3-2 and figure 3-1 show the time trends in the prevalence of alcohol dependence, major depression and comorbid alcohol dependence with major depression

between 1996 and 2012. There was a steady rise in the prevalence between 1996 and 2002 and a decrease between 2002 and 2012. Major depression was seen to have two-fold increase in prevalence from 1996 to 2012. The prevalence of major depression is about twice that of alcohol dependence for each year between 1996 and 2012.

Table 3 -1. Characteristics of surveys included in the study

Survey	Age range	<b>Total Sample Size</b>	Diagnostic Criteria	
			Diagnostic instrument	AUC for MDE
NPHS 96/97	All age groups	81,804	CIDI-SF	a0.91
CCHS 2001	12 years and older	130,880	CIDI-SF	a0.91
CCHS 1.2 (2002)	15 years and older	36,984	WMH-CIDI	<sup>b</sup> 0.86
CCHS MH 2012	15 years and older	25,113	WMH-CIDI	<sup>b</sup> 0.86

a – diagnostic instrument compared with gold standard DSM-III-R

NPHS- National Population Health Survey: Household Component; CCHS- Canadian Community Health Survey; CCHS 1.2 – Canadian Community Health Survey, Mental Health and Wellbeing; CCHS MH- Canadian Community Health Survey, Mental Health Component; CIDI-SF- World Health Organization Composite International Diagnostic Interview Short Form; WMH-CIDI - World Mental Health version of the Composite International Diagnostic Interview

Table 3-2. Time trends in the lifetime prevalence of alcohol dependence, major depression and comorbid alcohol dependence with major depression

Survey/year	Alcohol dependence	Alcohol dependence 95% CI	Major depression	Major depression 95% CI	Alcohol dependence & major depression	Alcohol dependence & major depression 95% CI
NPHS 96_97	3.50	3.21-3.78	5.51	5.16-5.87	0.56	0.44-0.68
CCHS 2001	3.73	3.58-3.88	9.60	9.36-9.83	0.86	0.79-0.93
CCHS 1.2 (2002)	5.40	4.73-5.35	12.13	11.63-12.62	1.06	0.89-1.22
CCHS MH 2012	3.10	2.79-3.41	11.38	10.73-12.03	1.04	0.86-1.22

NPHS- National Population Health Survey: Household Component; CCHS- Canadian Community Health Survey; CCHS 1.2 – Canadian Community Health Survey, Mental Health and Wellbeing; CCHS MH - Canadian Community Health Survey, Mental Health Component

b – diagnostic instrument compared with the gold standard DSM-IV

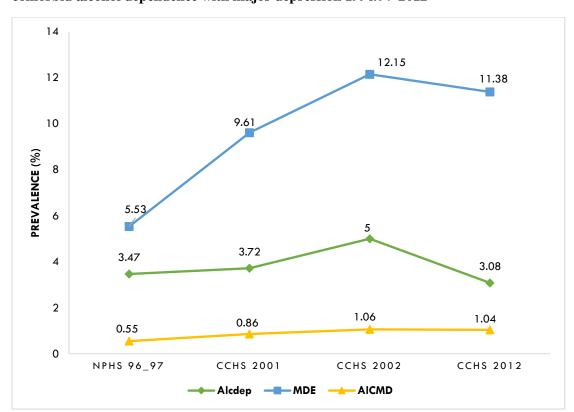


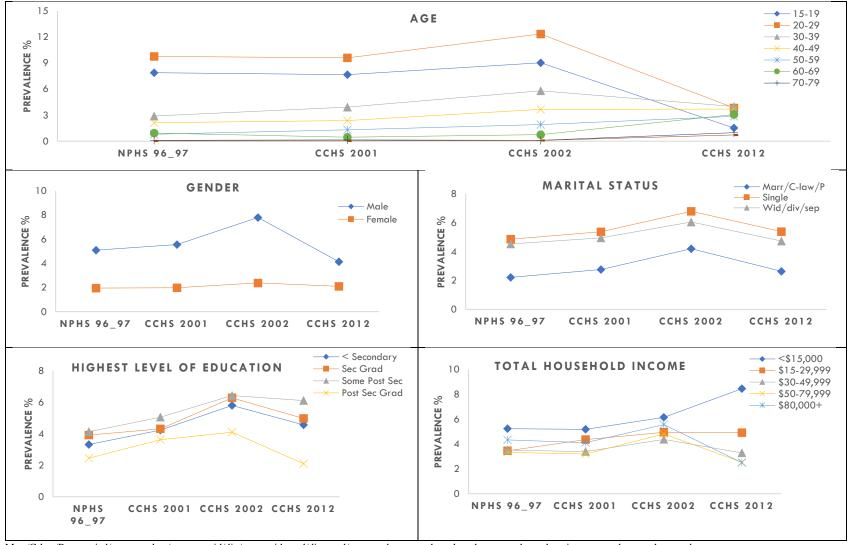
Figure 3-1. Time trends in the lifetime prevalence of alcohol dependence, major depression, and comorbid alcohol dependence with major depression 1996/97-2012

 $Alc dep-Alc ohol\ Dependence;\ MDE-Major\ depression;\ ALCMD-comorbid\ alc ohol\ dependence\ and\ major\ depression$ 

#### 3.4.2 Prevalence of alcohol dependence

From 1996 to 2012, alcohol dependence was most prevalent amongst the younger age groups, males, singles, those with some post-secondary education and lowest income level (Figure 3-2). The younger age groups had an increasing trend in the prevalence of alcohol dependence between 1996 and 2002 and a decrease between 2002 and 2012. The older age group and those with income less than \$15,000 had a steady increase between 1996 and 2012. The prevalence of alcohol dependence in males was twice that of females for each year between 1996 to 2012.

Figure 3-2. Time trends in the lifetime prevalence of alcohol dependence 1996/97 - 2012 by age, gender, marital status, education and household income

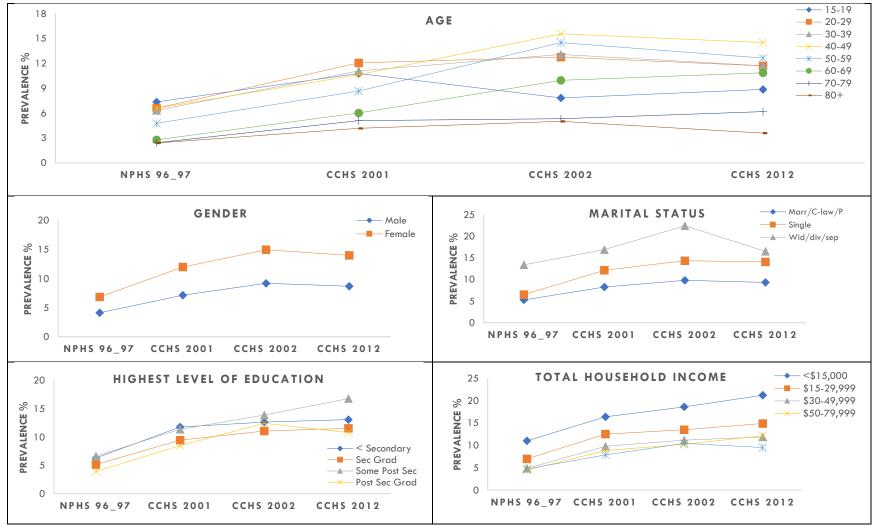


Marr/C-law/P - married/common-law/partner; wid/div/sep - widowed/divorced/separated; < secondary-less than secondary education; sec grad- secondary graduate; some post sec - some post secondary education; post sec grad- post secondary graduate

#### 3.4.3 Prevalence of major depression

From 1996 to 2012, major depression was most prevalent in individuals aged 20-59 years, females, widowed/divorced/separated, those with some post-secondary education and lowest income level (Figure 3-3). Individuals with less than \$80,000 annual household income and who were not post-secondary graduates had an increasing trend in the prevalence of major depression between 1996 and 2012.

Figure 3-3. Time trends in the lifetime prevalence of major depression 1996/97-2012 by age, gender, marital status, education and household income

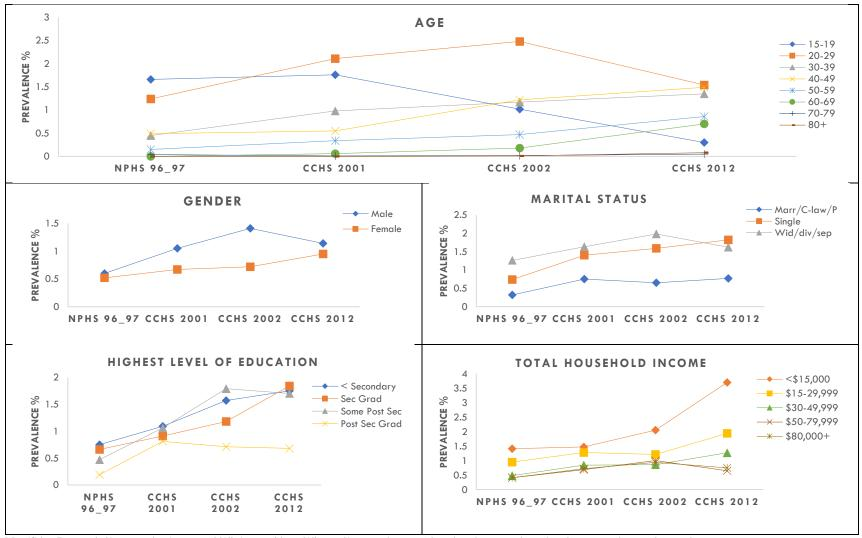


Marr/C-law/P - married/common-law/partner; wid/div/sep - widowed/divorced/separated; < secondary-less than secondary education; sec grad- secondary graduate; some post sec - some post secondary education; post sec grad- post secondary graduate

#### 3.4.4 Prevalence of comorbid alcohol dependence and major depression

From 1996 to 2012, comorbid alcohol dependence and major depression was most prevalent in the younger age groups, males, widowed/divorced/separated, those who had less than secondary education, and earn less than \$15,000 household income (Figure 3-4). The rates were found to increase from 1996 to 2012 in those that were aged 30-69years, single, earned <\$50,000 household income, had less that secondary education and were females.

Figure 3-4. Time trends in the lifetime prevalence of comorbid alcohol dependence with major depression 1996/97-2012 by age, gender, marital status, education and household income



Marr/C-law/P - married/common-law/partner; wid/div/sep - widowed/divorced/separated; < secondary- less than secondary education; sec grad- secondary graduate; some post secondary education; post sec grad- post secondary graduate

#### 3.5 Discussion and Conclusion

The overall prevalence of lifetime alcohol dependence in 1996 was 3.5%. In 2002, the prevalence rose to 5.4% and declined in 2012 to 3.1%. With regard to specific groups, alcohol dependence was most prevalent in males, younger age group (less than 40years), single, widowed/divorced/separated, or have a total household income of less than \$15,000. These factors have been established in past studies. Men have higher rates of alcohol use disorder than women, those who are not married or younger age groups take more risks and have drinking patterns that lead to more problems (Dawson, Grant, & Chou, 1995; Grant B. F., 1997; Hasin, Stinson, Ogburn, & Grant, 2007; Caetano, Baruah, & Chartier, 2011; Grant B. F., et al., 2004). This trend analysis identified an emerging high-risk group for alcohol dependence. Individuals 40years and older experienced an increase in the prevalence from 1996 to 2012 approaching the rates of the stable high-risk group (younger) in 2012.

Lifetime prevalence of major depression increased markedly from 5.51% in 1996 to 12.13% in 2002 and remained stable at 11.38% in 2012. This trend in major depression is consistent with previous studies on the same population that did not find a change in the prevalence between 2000 and 2012 (Patten, et al., 2015; Wiens, et al., 2017). Our analysis showed the age groups 60-69 years and 70-79 years experienced an increase in depression from 1996/97 to 2012. This is consistent with a study that found an increase in the prevalence across age groups (Compton, Conway, Stinson, & Grant, 2006) and inconsistent with some studies that found increase in prevalence specific to a particular age-cohort at a particular point in time (Klerman & Weissman, 1989; Lewinsohn, Rhode, Seeley, & Fischer, 1993; Hagnell, Lanke, Rorsman, & Ojesjo, 1982; Cross-National Collaborative Group, 1992). Subgroup analysis also showed a consistent increase in major depression from 1996-2012 amongst those with total household income less than \$80,000 and less than a graduate level education.

Comorbid alcohol dependence with major depression had a prevalence of 0.56% in 1996/97 and 1.06% in 2002 plateauing off at 1.04% in 2012. This trend mirrors the trend in major depression, unlike alcohol dependence that declined between 2002 and 2012. Comorbid alcohol dependence with major depression was most prevalent in males, younger age groups, low income, and low educational status as was the case for alcohol dependence. Despite the overall trend that plateaued between 2002 and 2012, the prevalence of this comorbidity had a

consistent increase from 1996 to 2012 in females, those 30 years and older, household income less than \$50,000, and had no post-secondary graduate level education. It is thought that the elevated prevalence may result from the effect of alcohol dependence on major depression risk and vice versa (Bulloch, Lavorato, Williams, & Patten, 2012). Given its negative implications on the individuals, families, and society at large, comorbid alcohol dependence with major depression continue to pose a significant public health concern (Grant, et al., 2004) and have profound health care and economic implications. These findings underscore the need for prevention strategies through the life course - more prevalent in the younger age groups, emerging risks in the older age groups.

Since rapid changes in the prevalence of alcohol dependence, major depression and comorbid alcohol dependence with major depression over such a relatively short time cannot be explained by genetic factors, attention should be on environmental factors that have occurred in that time. Exploration of changes in historical and cultural factors, marital stability, household composition, and labour force dynamics, psychiatric and medical comorbidity, genetic vulnerability, health care utilization and economic indices are necessary to begin to understand the increasing rates of comorbid alcohol dependence with major depression.

Several factors may have contributed to the significant jump that occurred between 2001 and 2002 in the prevalence of alcohol dependence, major depression and comorbid alcohol dependence with major depression. First, there was a change in the structured diagnostic instrument from CIDI-SF in 2001 to WMH-CIDI in 2002. The WMH-CIDI addressed some of the shortcomings of the CIDI-SF including and but not limited to subthreshold diagnosis of mental health disorders where array of symptoms not meeting the criteria for a diagnosis are included to capture individuals that would have been missed otherwise (Kessler, et al., 2004). This may have increased the prevalence in 2002 compared to 2001 and explains the plateau found between 2002 and 2012. Second, the CIDI-SF diagnostic criteria was based on DSM-III-R while the WMH-CIDI was derived from both DSM-III-R and DSM-IV in 2002 (CCHS 1.2) and DSM-IV in 2012 (CCHS 2012: MH). Despite some similarities between DSM-III-R and DSM-IV, the *kappa* levels on both criteria are low partly due to the reclassification of some criteria and identification of undiagnosed DSM-III-R cases by DSM-IV (Schuckit, et al., 1994). In addition,

the CCHS 2002 and 2012 were mental health specific surveys with more details on mental health disorders compared to the 2001 survey which was a general population health survey.

One of the strengths of this study is that the NPHS, CCHS, and CCHS Mental Health Component are large household population surveys with good response rates, and therefore, are generalizable to the Canadian population (Statistics Canada, 2014; Statistics Canada, 2005; Statistics Canada, 2015; Statistics Canada, 2007). The complex data structures of the surveys were accounted for using the survey weights provided. Age and gender standardization of prevalence using census data is another strength of this study. This analysis has some limitations. The diagnostic criteria for major depression and alcohol dependence differed in the surveys, hence, resulting in the inability to pool effects in a trend analysis. Thus, chance occurrence cannot be ruled out. The surveys excluded the homeless individuals and those institutionalized, which are population groups with a higher prevalence of substance use disorders and at a higher risk for comorbidity (Canadian Centre on Substance Abuse, 2009). Other populations excluded were individuals on reserves and other Aboriginal settlements and full-time members of the Canadian Forces. This study was also based on self-reported data, which could be compromised by recall bias and under-reporting.

This study is among the first to examine the trends in the lifetime prevalence of comorbid alcohol dependence with major depression and demographic changes among individuals 15 years and older in Canada. Our findings demonstrate that comorbid alcohol dependence with major depression has a high prevalence in the younger age group and continues to increase in adults particularly those with low income and educational status. A life course perspective is recommended as a prevention strategy.

#### References

- Blazer, D., Kessler, R., McGonagle, K., & Swartz, M. (1994). The prevalence and distribution of major depression in national community sample: the National Comorbidity Survey. *American Journal of Psychiatry*, *151*, 979-986.
- Borges, G., Benjet, C., Orozco, R., Medina-Mora, M.-E., & Menendez, D. (2017). Alcohol, cannabis and other drugs and subsequent suicide ideation and attempt among young Mexicans. *Journal of Psychaitric Research*, *91*, 74-82.
- Brière, F. N., Rohde, P., Seeley, J. R., & Daniel Klein, D. (2014). Comorbidity Between Major Depression and Alcohol Use Disorder From Adolescent to Adulthood. *Compr Psychiatry*, 55(3), 526-533.
- Britton, P. C., Stephens, B., Wu, J., Kane, C., Gallegos, L. A., Tu, X., & Conner, K. R. (2015). Comorbid depression and alcohol use disorders and prospective risk for suicide attampt in the year following inpatient hospitalization. *Journal of Affective Disorders*, 187, 151-155.
- Bulloch, A., Lavorato, D., Williams, J., & Patten, P. (2012). Alcohol Consumption and Major Depression in the general population: the critical improtance of dependence. *Depression and Anxiety*, 29, 1058-1064.
- Burcusa, S. L., & Iacono, W. G. (2007). Risk of Recurrence in Depression. *Clin Psychol Rev*, 27(8), 959-985.
- Burke, K. C., Burke, J. D., Rae, D. S., & Regier, D. A. (1991). Comapring age at onset of major depression and other psychaitric disorders by birth cohorts in five US community populations. *Archives of General Psychiatry*, 48, 789-795.
- Caetano, R., Baruah, J., & Chartier, K. G. (2011). Ten-Year Trends (1992-2002) in Sociodemographic Predictors and Indicator of Alcohol Abuse and Dependence Among Whites, Blacks, and Hispanics in the United States. *Alcoholism: Clinical and Experimental Research*, 35(8), 1458-1466.
- Canadian Centre on Substance Abuse. (2009). *Substance Abuse in Canada: concurrent disorders*. Ottawa, ON: Canadian Centre on Substance Abuse.
- Christie, K. A., Burke, J. D., Regier, D. A., Rae, D. S., Boyd, J. H., & Locke, B. Z. (1988). Epidemiologic evidence for early onset of mental disorders and higher risk of drug abuse in young adults. *American Journal of Psychiatry*, 145, 971-975.
- Compton, W. M., Conway, K. P., Stinson, F. S., & Grant, B. F. (2006). Changes in the prevalence of Major depression and Comorbid Substance Use Disorders in the United States Between 1991-1992 and 2001-2002. *American Journal of Psychiatry*, 163, 2141-2147.

- Cornelius, J. R., Salloum, I. M., Mezzich, J., Cornelius, M. D., Fabrega, H., & Ehler, J. G. (1995). Disproportionate suicidality in patients with comorbid major depression and alcoholism. *Am. J. Psychiatry*, *152*, 358-364.
- Coryell, W., Winokur, G., Keller, M., Scheftner, W., & Endicott, J. (1992). Alcoholism and primary major depression: a fmily study approach to coexisting disorders. *J. Affect. Disord.*, 24, 93-99.
- Cross-National Collaborative Group. (1992). The changing rate of major depression. Cross-national comparisons. *J. Am. Med. Assoc*, *268*, 3098-3105.
- Dawson, D. A., Grant, B. F., & Chou, P. S. (1995). Gender differences in alcohol intake. In W. A. Hunt, & S. Zakhari (Eds.), *Research Monograph No 29: Stress, Gender and Alcohol-Seeking Behavior* (pp. 3-21). Bethesda, MD: National Institutes of Health, National Institute on Alcohol Abuse and Alcoholism.
- Deykin, E., Levy, J. C., & Wells, V. (1987). Adolescent depression, alcohol and drug abuse. *American Journal of Public Health*, 77, 178-182.
- GBD 2016 Alcohol Collaborators. (2018). Alcohol use and burden for 195 countries and territories, 1990-2016: a systematic analysis for the Global Burden of Disease Study 2016. *Lancet*, 392, 1015-35.
- GBD 2016 Risk Factors Collaborators. (2017). Global, regional, and national comparative risk assessment of 84 behavioural, environmental and occupational, and metabolic risk or clusters of risks, 1990-2016: a systematic analysis for the Global Burden of Disease Study 2016. *Lancet*, 390, 1345-422.
- Giaconia, R. M., Reinherz, H. Z., Silverman, A. B., Pakiz, B., Frost, A. K., & Cohen, E. (1994). Ages of onset of psychiatry disorders in a community population of older adolescents. *Journal of American Academy of Child and Adolescent Psychiatry*, 33, 706-717.
- Gilman, S., & Abraham, H. D. (2001). A longitudinal study of the order of onset of alcohol dependence and major depression. *Drug and Alcohol Dependence*, 63, 277-286.
- Grant, B. F. (1997). Prevalence and correlates of alcohol use and DSM IV alcohol dependence in the United States: results of the National Longitudinal Alcohol Epidemiologic Survey. *J Stud Alcohol*, *58*, 464-473.
- Grant, B. F., & Harford, T. C. (1995). Comorbidity between DSM-IV alcohol use disorders and major depression: results of a national survey. *Drug Alcohol depend.*, *39*, 197-206.
- Grant, B. F., Dawson, D. A., Stinson, F. S., Choua, P. S., Dufour, M. C., & Pickering, R. P. (2004). The 12-month prevalence and trends in DSM-IV alcohol abuse and dependence: United States, 1991-1992 and 2001-2002. *Drug and Alcohol Dependence*, 74, 223-234.
- Grant, B. F., Goldstein, R. B., Chou, S. P., Huang, B., Stinson, F. S., Dawson, D. A., . . . Compton, W. M. (2009). Sociodemographic and psychopathologic predictors of first incidence of DSM-IV substance use, mood and anxiety disorders: results from the Wave

- 2 National Epidemiologic Survey on Alcohol and Related Conditions. *Molecular Psychiatry*, 14, 1051-1066.
- Grant, B. F., Goldstein, R. B., Saha, T. D., Chou, S. P., Jung, J., Zhang, H., . . . Hasin, D. S. (2015). Epidemiology of DSM-5 Alcohol use disorder. Results from the National Epidemiologic Survey on Alcohol and Related Conditions III. *JAMA Psychiatry*, 72(8), 757-766.
- Hagnell, O., Lanke, J., Rorsman, B., & Ojesjo, L. (1982). Are we entering an age of melancholy? Depressive illnesses in a prospective epidemiological study over 25 years: The Lundby Study, Sweden. *Psychol Med*, 12, 279-289.
- Hasin, D. S., Stinson, F. S., Ogburn, E., & Grant, B. F. (2007). Prevalence, correlates, disability and comorbidity of DSM IV alcohol abuse and dependence in the United States. *Arch Gen Psychiatry*, 64, 830-842.
- Helzer, J. E., Canino, G. J., Yeh, E. K., Bland, R. C., Lee, C. K., Hwu, H. G., & Newman, S. (1990). Alcholism North America and Asia. A comparison of pupolation surveys with the diagnostic Interview Schedules. *Archives of General Psychaitry*, 47, 313-319.
- Hjorthoj, C., Ostergaard, M., Benros, M., Toftdahl, N., Erlangsen, A., Andersen, J., & Nordentoft, M. (2015). Association between alcohol and substance use disorders and all cause and cause-specific mortalility in Schizophrenia, bipolar disorder and unipolar depression: a nationwide, prospective, register-based study. *Lancet Psychiatry*, 2, 801-808.
- Kasch, K. L., & Klein, D. N. (1996). The relationship between age at onset and comorbidity in psychiatry disorders. *Journal of Nervous and Mental Disease*, 184, 703-707.
- Kessler, R. C., & Ustun, T. B. (2004). The World Mental Health (WMH) Survey Initiative Version of the World Health Organization (WHO) Composite International Diagnostic Interview (CIDI). *International Journal of Methods in Psychiatric Research*, *13*(2), 93-118.
- Kessler, R. C., Abelson, J., Demler, O., Escobar, J. I., Gibbon, M., Guyer, M. E., . . . Zheng, H. (2004). Clinical calibration of DSM-IV diagnoses in the World Mental Health (WMH) version of the World Health Organization (WHO) Composite International Diagnostic Interview (WMH-CIDI). *International Journal of Methods in Psychiatric Research*, 13(2), 122-139.
- Kessler, R. C., Andrews, G., Mroczek, D., Ustun, B., & Wittchen, H. U. (1998). The World Health Organization Composite International Diagnostic Interview Short-Form (CIDISF). *International Journal of Methods in Psychiatric Research*, 7(4), 171-185.
- Kessler, R. C., Crum, R. M., Warner, L. A., Nelson, C. B., Schulenberg, J., & Anthony, J. C. (1997). Lifetime co-occurrence of DSM-III-R alcohol abuse and dependence with other psychiatric disorders in the National Comorbidity Survey. *Arch Gen Psychiatry*, *54*, 313-321.

- Kessler, R. C., McGonagle, K. A., Zhao, S., Nelson, C. B., Hughes, M., Eshleman, S., . . . Kendler, K. S. (1994). Lifetime and 12-month prevalence of DSM-III-R psychiatric disorders in the United States. Results from the National Comorbidity Survey. *Arch Gen Psychiatry*, *51*, 8-19.
- Kessler, R. C., Nelson, C. B., McGonagle, K. A., Liu, J., Swartz, M., & Blazer, D. G. (1996). Comorbidity of DSM-III-R major depressive disorder in the general population: results from the US National Comorbidity Survey. *British Journal of Psychiatry Supplement*, 17-30.
- Klerman, G. L., & Weissman, M. M. (1989). Increasing rates of depression. *J. Am. Med. Assoc*, 261, 2229-2235.
- Lewinsohn, P. M., Rhode, P., Seeley, J. R., & Fischer, S. A. (1993). Age-cohort changes in the lifetime occurrence of depression and other mental disorders. *J. Abnorm Psychol*, 102, 110-120.
- Merikangas, K., Leckman, J., Prusoof, B., Pauls, D., & Weissman, M. (1985). Familial transmssion of depression and alcoholism. *Arch. Gen. Psychiatry*, 42, 367-372.
- Patten, S. B., Williams, J. V., Lavorato, D. H., Fiest, K. M., Bulloch, A. G., & Wang, J. (2015). The Prevalence of Major Depression Is Not Changing. *The Canadian Journal of Psychiatry*, 60(1), 31-34.
- Pearson, C., Janz, T., & Ali, J. (2013). *Mental and substance use disorders in Canada*. Retrieved August 04, 2015, from http://www.statcan.gc.ca/pub/82-624-x/2013001/article/11855-eng.pdf
- Regier, D. A., Farmer, M. E., Rae, D. S., Locke, B. Z., Keith, S. J., & Judd, L. L. (1990). Comorbidity of mental disorders with alcohol and other drug abuse. *JAMA*, 264, 2511-2518.
- Rice, J. P., Neuman, R. J., Saccone, N. L., Corbett, J., Rochberg, N., Hesselbrock, V., . . . Reich, T. (2003). Age and birth cohort effects on rates of alcohol dependence. *Alcohol: Clin. Exp. Res.*, 27, 93-99.
- Rohde, P., Lewinsohn, P. M., & Seeley, J. R. (1991). Comorbidity of unipolar depression: II. Comorbidity with other mental disorders in adolescents and adults. *Journal of Abnormal Psychology*, 100, 214-222.
- Schuckit, M. (1986). Genetic and cliniacl implications of alcoholism and affective disorder. *Am. J. Psychiatry*, *143*, 140-146.
- Schuckit, M. C., Hesselbrock, V., Tipp, J., Anthenelli, R., Bucholz, K., & Radziminski, S. (1994). A comparison of DSM-III-R, DSM-IV and ICD-10 substance use disorders diagnoses in 1922 men and women subjects in the COGA study. *Addiction*, 1629-1638.
- Statistics Canada. (2005, November 11). Canadian Community Health Survey, 2001: Cycle 1.1, General File. Retrieved November 11, 2017, from

- http://odesi1.scholarsportal.info/webview/velocity?mode=download&analysismode=table e&study=http%3A%2F%2F142.150.190.11%3A80%2Fobj%2FfStudy%2Fcchs-82M0013-E-2001-c1-1-general-file
- Statistics Canada. (2007, November 1). *Canadian Community Health Survey, 2002: Cycle 1.2, Mental Health and Well-being.* Retrieved November 11, 2017, from http://odesi1.scholarsportal.info/webview/velocity?mode=download&analysismode=tabl e&study=http%3A%2F%2F142.150.190.11%3A80%2Fobj%2FfStudy%2Fcchs-82M0021-E-2002-c1-2
- Statistics Canada. (2014, November 30). *Canadian Community Health Survey, 2012: Mental Health Component*. Retrieved November 11, 2017, from http://odesi1.scholarsportal.info/webview/velocity?mode=download&analysismode=regression&regMod=corr&study=http%3A%2F%2F142.150.190.11%3A80%2Fobj%2FfStudy%2Fcchs-82M0013-E-2012-mental-health
- Statistics Canada. (2015, November 25). *National Population Health Survey, 1996-1997* [Canada]: Household Component Health File. Retrieved November 11, 2017, from http://odesi1.scholarsportal.info/webview/velocity?mode=download&analysismode=tabl e&study=http%3A%2F%2F142.150.190.11%3A80%2Fobj%2FfStudy%2Fnphs-82M0009-E-1996-97-h
- Sullivan, L. E., Fiellin, D. A., & O'Connor, P. G. (2005). The prevalence and impact of alcohol problms in major depression: a systematic review. *Am. J. Med*, *118*, 330-341.
- Swanson, J. W., Holzer, C. E., Ganju, V. K., & Jono, R. T. (1991). Violence and Psychiatry disorder in the community: evidence from the Epidemiologic Catchment Area Surveys. *Hospital and Community Psychiatry*, 42(9), 954-955.
- Wiens, K., Williams, J. V., Lavorato, D. H., Diffy, A., Pringsheim, T. M., Sajobi, T. T., & Patten, S. B. (2017). Is the prevalence of major depression increasing in the Canadian adolescent population? Assessing trends from 2000 to 2014. *Journal of Affective Disorders*, 210, 22-26.
- Wittchen, H. U., Nelson, C. B., & Lachner, G. (1998). Prevalence of mental disorders and psychological impairments in adolescents and young adults. *Psychol Med*, 28, 109-126.
- World Health Organization. (2001). *The World Health Report, 2001*. Geneva, Switzerland: World Health Organization.

### **Appendix A. Time Trend Tables**

Table A.1 Time trends in the prevalence of Alcohol dependence 1996/97-2012

	NPHS 96/97 (95%CI)	CCHS 2001 (95%CI)	CCHS 2002(95%CI)	CCHS 2012(95%C
Age				
15-19 years	<b>7.89</b> (6.37-9.40)	<b>7.67</b> (7.06-8.28)	<b>9.03</b> (7.71-10.35)	<b>1.52</b> (0.92-2.11)
20-29years	<b>9.76</b> (8.56-10.96)	<b>9.6</b> (8.96-10.25)	<b>12.35</b> (11.19-13.52)	<b>3.84</b> (2.97-4.71)
30-39years	<b>2.9</b> (2.44-3.37)	<b>3.93</b> (3.59-4.28)	<b>5.8</b> (5.07-6.52)	<b>3.99</b> (3.10-4.87)
40-49years	<b>2.13</b> (1.59-2.67)	<b>2.37</b> (2.12-2.64)	<b>3.67</b> (3.01-4.34)	<b>3.7</b> (2.87-4.53)
50-59years	<b>0.8</b> (0.47-1.14)	<b>1.31</b> (1.1-1.52)	<b>1.91</b> (1.33-2.49)	<b>2.86</b> (2.27-3.45)
60-69years	<b>0.94</b> (0.33-1.55)	<b>0.46</b> (0.33-0.58)	<b>0.75</b> (0.41-1.09)	<b>3.07</b> (2.25-3.88)
70-79years	<b>0.1</b> (0.03-0.24)	<b>0.14</b> (0.06-0.22)	<b>0.1</b> (0.01-0.19)	<b>0.98</b> (0.57-1.40)
80 and above	<b>0.03</b> (0.02-0.08)	<b>0.04</b> (0.02-0.09)	<b>0.09</b> (0.02-0.20)	<b>0.72</b> (0.19-1.63)
Sex				
Male	<b>5.09</b> (4.61-5.58)	<b>5.55</b> (5.28-5.81)	<b>7.8</b> (7.23-8.37)	<b>4.14</b> (3.61-4.66)
Female	<b>1.95</b> (1.64-2.26)	<b>1.98</b> (1.83-2.12)	<b>2.38</b> (2.11-2.64)	<b>2.10</b> (1.76-2.44)
Marital status				
Mar/C-law/partner	<b>2.22</b> (1.47-2.98)	<b>2.76</b> (1.99-3.53)	<b>4.20</b> (2.9-5.51)	<b>2.64</b> (2.08-3.20)
Single	<b>4.86</b> (4.17-5.55)	<b>5.37</b> (5.01-5.74)	<b>6.79</b> (6.11-7.47)	<b>5.38</b> (4.46-6.29)
Wid/Div/Sep	<b>4.53</b> (3.16-5.9)	<b>4.95</b> (4.02-5.88)	<b>6.05</b> (4.82-7.28)	<b>4.73</b> (2.92-6.54)
Highest level of education				
<secondary< td=""><td><b>3.32</b> (2.63-4.02)</td><td><b>4.23</b> (3.85-4.60)</td><td><b>5.80</b> (5.00-6.60)</td><td><b>4.57</b> (3.54-5.6)</td></secondary<>	<b>3.32</b> (2.63-4.02)	<b>4.23</b> (3.85-4.60)	<b>5.80</b> (5.00-6.60)	<b>4.57</b> (3.54-5.6)
Sec Grad	<b>3.92</b> (3.20-4.64)	<b>4.31</b> (3.96-4.66)	<b>6.28</b> (5.48-7.08)	<b>4.97</b> (3.80-6.15)
Some Post Sec	<b>4.13</b> (3.60-4.66)	<b>5.05</b> (4.49-5.61)	<b>6.43</b> (5.50-7.36)	<b>6.11</b> (3.95-8.27)
Post Sec Grad	<b>2.45</b> (1.25-3.66)	<b>3.62</b> (3.17-4.07)	<b>4.10</b> (3.44-4.77)	<b>2.10</b> (1.80-2.40)
<b>Total Household Income</b>				
<\$15,000	<b>5.23</b> (4.06-6.4)	<b>5.18</b> (4.56-5.79)	<b>6.14</b> (5.02-7.26)	<b>8.45</b> (6.32-10.58)
\$15,000-29,999	<b>3.45</b> (2.72-4.19)	<b>4.36</b> (3.89-4.82)	<b>4.94</b> (4.15-5.72)	<b>4.91</b> (3.74-6.08)
\$30,000-49,999	<b>3.50</b> (2.85-4.16)	<b>3.39</b> (.09-3.68)	<b>4.37</b> (3.73-5.00)	<b>3.28</b> (2.61-3.95)
\$50,000-79,999	<b>3.32</b> (2.73-3.90)	<b>3.19</b> (2.93-3.45)	<b>4.81</b> (4.24-5.38)	<b>2.53</b> (1.80-3.26)
\$80,000 or more	<b>4.33</b> (3.25-5.41)	<b>4.11</b> (3.75-4.47)	<b>5.56</b> (4.85-6.28)	<b>2.50</b> (2.07-2.93)

Marr/C-law/P - married/common-law/partner; wid/div/sep - widowed/divorced/separated; < secondary-less than secondary education; sec grad-secondary graduate; some post sec - some post secondary education; post sec grad- post secondary graduate

Table A.2 Time trends in the prevalence of Major depression 1996/97-2012

	<b>NPHS 96/97</b> (95%CI)	CCHS 2001(95%CI)	CCHS 2002(95%CI)	CCHS 2012(95%CI)
	NPHS 90/97(93%C1)	CCHS 2001(93%C1)	CCHS 2002(93%C1)	CCHS 2012(93%C1)
Age	<b>7.3</b> 6 (5.99.9.95)	10 70 (10 0 11 50)	<b>5.05</b> (6.56.0.14)	9.96 (7.09.10.64)
15-19 years	<b>7.36</b> (5.88-8.85)	<b>10.79</b> (10.0-11.58)	<b>7.85</b> (6.56-9.14)	<b>8.86</b> (7.08-10.64)
20-29years	<b>6.6</b> (5.62-7.57)	<b>12.07</b> (11.38-12.76)	<b>12.77</b> (11.55-14.00)	<b>11.69</b> (10.19-10.64)
30-39years	<b>6.34</b> (5.51-7.17)	<b>11.11</b> (10.55-11.67)	<b>13.08</b> (11.93-14.23)	<b>11.72</b> (10.18-13.26)
40-49years	<b>6.6</b> (5.71-7.49)	<b>10.64</b> (10.10-11.19)	<b>15.57</b> (14.17-16.98)	<b>14.51</b> (12.47-16.54)
50-59years	<b>4.78</b> (3.92-5.65)	<b>8.67</b> (8.09-9.25)	<b>14.51</b> (13.15-15.87)	<b>12.65</b> (11.12-14.19)
60-69years	<b>2.79</b> (2.06-3.52)	<b>6.03</b> (5.44-5.77)	<b>9.96</b> (8.69-11.22)	<b>10.87</b> (9.50-12.24)
70-79years	<b>2.44</b> (1.61-3.27)	<b>5.10</b> (4.43-5.77)	<b>5.33</b> (4.38-6.29)	<b>6.19</b> (4.74-7.64)
80 and above	<b>2.41</b> (1.06-3.76)	<b>4.17</b> (3.26-5.10)	<b>5.02</b> (3.34-6.69)	<b>3.60</b> (2.47-4.73)
Sex				
Male	<b>4.12</b> (3.63-4.62)	<b>7.13</b> (6.82-7.43)	<b>9.19</b> (8.52-9.86)	<b>8.67</b> (7.85-9.48)
Female	<b>6.85</b> (6.34-7.36)	<b>11.98</b> (11.62-12.34)	<b>14.96</b> (14.23-15.7)	<b>13.99</b> (12.98-14.99)
Marital status				
Mar/C-law/partner	<b>5.28</b> (3.94-6.61)	<b>8.25</b> (7.42-9.09)	<b>9.81</b> (9.17-10.44)	<b>9.35</b> (8.54-10.17)
Single	<b>6.5</b> (5.59-7.42)	<b>12.16</b> (11.44-12.88)	<b>14.35</b> (12.89-15.81)	<b>14.06</b> (12.66-15.46)
Wid/Div/Sep	<b>13.4</b> (9.31-17.48)	<b>16.94</b> (15.78-18.10)	<b>22.44</b> (19.77-25.11)	<b>16.52</b> (13.42-19.63)
Highest level of education		( ) ( ) ( ) ( ) ( )	,	( ) ,
<secondary< td=""><td><b>6.31</b> (5.41-7.20)</td><td><b>11.77</b> (11.11-12.43)</td><td><b>12.65</b> (11.29-14.0)</td><td><b>13.09</b> (10.73-15.45)</td></secondary<>	<b>6.31</b> (5.41-7.20)	<b>11.77</b> (11.11-12.43)	<b>12.65</b> (11.29-14.0)	<b>13.09</b> (10.73-15.45)
Sec Grad	<b>5.15</b> (4.41-5.89)	<b>9.47</b> (8.93-10.01)	<b>11.08</b> (9.97-12.19)	<b>11.55</b> (9.80-13.31)
Some Post Sec	<b>6.65</b> (5.05-6.25)	<b>11.37</b> (10.48-12.26)	<b>13.91</b> (12.20-15.61)	<b>16.80</b> (13.33-20.27)
Post Sec Grad	<b>3.94</b> (3.24-4.65)	<b>8.50</b> (8.05-8.96)	<b>12.44</b> (11.62-13.26)	<b>10.81</b> (9.91-11.71)
Total Household Income	23 1 (2.21 1132)			
<\$15.000	<b>11.03</b> (9.68-12.94)	<b>16.41</b> (15.42-17.40)	<b>18.63</b> (16.81-20.45)	<b>21.23</b> (17.99-24.47)
\$15,000-29,999	<b>6.99</b> (6.02-7.97)	<b>12.53</b> (11.82-13.24)	<b>13.49</b> (13.49-17.01)	<b>14.91</b> (12.82-17.00)
\$30,000-49,999	<b>4.86</b> (4.21-5.50)	<b>9.81</b> (9.29-10.33)	<b>11.19</b> (11.19-13.32)	<b>11.90</b> (10.21-13.58)
\$50,000-79,999	<b>4.47</b> (3.67-5.28)	<b>8.86</b> (8.34-9.38)	<b>10.26</b> (10.26-12.14)	<b>12.17</b> (10.51-13.83)
\$80,000 or more	<b>4.73</b> (3.52-5.94)	<b>7.89</b> (7.39-8.57)	<b>10.46</b> (9.33-11.60)	<b>9.52</b> (8.64-10.39)

Marr/C-law/P - married/common-law/partner; wid/div/sep - widowed/divorced/separated; < secondary-less than secondary education; sec grad-secondary graduate; some post sec - some post secondary education; post sec grad-post secondary graduate

Table A.3 Time trends in the prevalence of comorbid Alcohol dependence and major depression 1996/97-2012

	NPHS 96/97(95%CI)	CCHS 2001(95%CI)	CCHS 2002(95%CI)	CCHS 2012(95%CI
Age				
15-19 years	<b>1.66</b> (0.82-2.51)	<b>1.76</b> (1.45-2.07)	<b>1.02</b> (0.54-1.50)	<b>0.30</b> (0.08-0.52)
20-29years	<b>1.24</b> (0.86-1.62)	<b>2.11</b> (1.82-2.40)	<b>2.48</b> (1.88-3.09)	<b>1.54</b> (0.97-2.12)
30-39years	<b>0.45</b> (0.27-0.63)	<b>0.98</b> (0.81-1.45)	<b>1.17</b> (0.84-1.50)	<b>1.35</b> (0.89-1.81)
40-49years	<b>0.49</b> (0.19-0.79)	<b>0.55</b> (0.43-0.66)	<b>1.22</b> (0.71-1.73)	<b>1.49</b> (0.95-2.03)
50-59years	<b>0.15</b> (0.01-0.3)	<b>0.34</b> (0.22-0.46)	<b>0.47</b> (0.28-0.67)	<b>0.86</b> (0.54-1.17)
60-69years	-	<b>0.06</b> (0.02-0.11)	<b>0.18</b> (0.05-0.31)	<b>0.70</b> (0.41-0.99)
70-79years	<b>0.04</b> (0.03-010)	<b>0.01</b> (0.01-0.02)	<b>0.02</b> (0.02-0.06)	<b>0.05</b> (0.01-0.11)
80 and above	-	-	<b>0.01</b> (0.01-0.12)	<b>0.08</b> (0.03-0.19)
Sex				
Male	<b>0.6</b> (0.42-0.77)	<b>1.05</b> (0.93-1.16)	<b>1.41</b> (1.19-1.71)	<b>1.14</b> (0.87-1.41)
Female	<b>0.52</b> (0.35-0.68)	<b>0.67</b> (0.58-0.75)	<b>0.72</b> (0.56-0.87)	<b>0.95</b> (0.71-1.19)
Marital status				
Mar/C-law/partner	<b>0.32</b> (0.04-0.67)	<b>0.75</b> (0.04-1.47)	<b>0.65</b> (0.46-0.84)	<b>0.77</b> (0.54-1.01)
Single	<b>0.74</b> (0.57-0.91)	<b>1.40</b> (1.18-1.61)	<b>1.59</b> (1.24-1.93)	<b>1.82</b> (1.33-2.31)
Wid/Div/Sep	<b>1.26</b> (0.66-1.86)	<b>1.63</b> (1.18-2.08)	<b>1.98</b> (1.35-2.60)	<b>1.62</b> (1.00-2.23)
Highest level of education				
<secondary< td=""><td><b>0.75</b> (0.37-1.14)</td><td><b>1.09</b> (0.89-1.29)</td><td><b>1.57</b> (1.15-1.99)</td><td><b>1.75</b> (1.07-2.43)</td></secondary<>	<b>0.75</b> (0.37-1.14)	<b>1.09</b> (0.89-1.29)	<b>1.57</b> (1.15-1.99)	<b>1.75</b> (1.07-2.43)
Sec Grad	<b>0.66</b> (0.33-0.99)	<b>0.91</b> (0.75-1.06)	<b>1.18</b> (0.81-1.54)	<b>1.84</b> (1.05-2.64)
Some Post Sec	<b>0.47</b> (0.34-0.60)	<b>1.06</b> (0.82-1.30)	<b>1.79</b> (1.21-2.37)	<b>1.70</b> (0.89-2.51)
Post Sec Grad	<b>0.19</b> (0.09-0.30)	<b>0.81</b> (0.52-1.20)	<b>0.71</b> (0.50-0.92)	<b>0.68</b> (0.52-0.84)
<b>Total Household Income</b>				
<\$15,000	<b>1.41</b> (0.78-2.04)	<b>1.47</b> (1.16-1.79)	<b>2.05</b> (1.38-2.73)	<b>3.70</b> (2.48-4.92)
\$15,000-29,999	<b>0.95</b> (0.56-1.34)	<b>1.28</b> (1.05-1.51)	<b>1.21</b> (0.85-1.57)	<b>1.94</b> (1.09-2.8)
\$30,000-49,999	<b>0.48</b> (0.25-0.72)	<b>0.84</b> (0.69-0.99)	<b>0.86</b> (0.55-1.16)	<b>1.27</b> (0.8-1.75)
\$50,000-79,999	<b>0.41</b> (0.14-0.67)	<b>0.69</b> (0.56-0.82)	<b>1.00</b> (0.72-1.28)	<b>0.65</b> (0.30-1.0)
\$80,000 or more	<b>0.41</b> (0.17-0.64)	<b>0.72</b> (0.57-0.87)	<b>0.94</b> (0.54-1.34)	<b>0.75</b> (0.52-0.98)

Marr/C-law/P – married/common-law/partner; wid/div/sep – widowed/divorced/separated; < secondary education; sec grad-secondary graduate; some post sec – some post secondary education; post sec grad- post secondary graduate

# CHAPTER 4. CO-MORBID SUBSTANCE USE WITH MAJOR DEPRESSION: DISABILITY AND RISK OF SUICIDE IDEATION IN A NATIONALLY REPRESENTATIVE SAMPLE

#### 4.1 Introduction

#### 4.1.1 Prevalence of substance use disorders and major depression

Substance Use Disorders (SUDs) and major depression are the two most common mental health disorders in North America; and they often co-exist; especially in treatment-seeking patients (Grant, et al., 2004; Galbaud du Fort, Newman, Boothroyd, & Bland, 1999; RachBeisel, Scott, & Dixon, 1999). A total of 2.8 million Canadians (10.1%) in 2012, reported symptoms consistent with at least one of the following mental health or substance use disorders: mood disorders (depression or bipolar), generalized anxiety disorders, abuse and/or dependence of alcohol, cannabis or other drugs (Pearson, Janz, & Ali, 2013).

Alcohol and cannabis are among the most commonly used substances in Canada (Statistics Canada, 2017a; Pearson, Janz, & Ali, 2013). Correspondingly, alcohol and cannabis use disorders are fairly common. Globally, the harmful use of alcohol ranks among the top seven risk factors for disease, disability, and death (World Health Organization, 2011; Lim, et al., 2012; World Health Organization, 2014a; GBD 2016 Risk Factors Collaborators, 2017; GBD 2016 Alcohol Collaborators, 2018). Cannabis use has also been associated with a wide range of mental illness, including depression (Kessler, et al., 1996; Lev-Ran, Le Foll, McKenzie, George, & Rehm, 2013; Mathews, Hall, & Gartner, 2011; Volkow, Baler, Compton, & Weiss, 2014; Wright & Metts, 2016). Evidence from the 1990 United States (U.S.) National Comorbidity Survey suggests that 90% of respondents with marijuana dependence had lifetime DSM-III psychiatric disorders (Kessler, et al., 1996). Among people at high risk of SUDs, those with mental health problems are some of the most vulnerable (Shi, 2014).

Comorbid substance use disorder (SUD) with major depression tend to occur more commonly among young people (de Graaf, Bijl, Smit, Vollebergh, & Spijker, 2002), is higher in people with drug use disorders compared to alcohol use disorders (Jane-Llopis & Matytsina, 2006; Regier, et al., 1990) and among those with substance use dependence (the cluster of behavioural, cognitive, and psychological phenomena that develop secondary to repeated use of

substances) as opposed to abuse (the harmful or hazardous use of psychoactive substances) (Jane-Liopis & Matytsina, 2006; Merikangas, et al., 1998; World Health Organization, 2018). In patient samples, comorbid Major Depressive Disorder (MDD) in individuals with SUDs have been found to be associated with poorer quality of life (Saatcioglu, Yapici, & Cakmak, 2008), elevated rates of disability (Olfson, et al., 1997), elevated suicide risk (Glasner-Edwards, et al., 2008; Berglund & Ojehagen, 1998; Grant & Hasin, 1999; Waller, Lyons, & Costantini-Ferrando, 1999) and, negative treatment outcomes whether considered as comorbid diagnosis (Burns, Teesson, & O'Neill, 2005; Glasner-Edwards, et al., 2009) or a continuous measure of depressive symptoms (Dodge, Sindelar, & Sinha, 2005).

#### 4.1.2 Disability and comorbid substance use disorders with major depression

In the U.S. employers lose an excess of 31 billion dollars of productive time from workers with depression compared to those without depression per year (Stewart, Ricci, Chee, Hahn, & Morganstein, 2003). High levels of disability in several domains of functioning have been associated with mental illness (Druss, Rosenheck, & Sledge, 2000). A study by Kennedy et al. (2002) found significantly higher functional impairments in work, family and social domains in patients with depression compared to those without depression (Kennedy, Lin, & Schwab, 2002). Evidence from the 1998 US National Health Interview Survey showed that 35.4% of individuals with a mental disorder had trouble finding or keeping a job, 33.3% were unable to perform major activities and 5.2% were unable to work or were limited in their work due to mental health problems (Willis, Willis, Male, Henderson, & Manderscheid, 1998). Similar to other mental illnesses, SUDs also have high levels of disability. Previous studies suggest considerable disability associated with major life activities and keeping or finding a job (Willis, Willis, Male, Henderson, & Manderscheid, 1998; Holder & Blose, 1991; Aldaf, Smart, & Walsh, 1992). The cost of substance use (SU) in 2014 categorized as healthcare costs, lost productivity costs, criminal justice costs and other direct costs were \$38.4 billion in Canada with 40.8% related to the cost of lost productivity (Canadian Substance Use Costs and Harms Scientific Working Group, 2018). Four substances with the largest costs were alcohol, tobacco, opioids, and cannabis. Seventy percent of these costs were due to alcohol and tobacco (Canadian Substance Use Costs and Harms Scientific Working Group, 2018).

While functional disabilities associated with single mental disorders or SUDs can be severe, comorbidity in patients has been associated with significantly worse disabilities and to have a considerable impact on the Quality of Life (QoL) (Saatcioglu, Yapici, & Cakmak, 2008). For example, evidence from the National Comorbidity Survey showed that individuals with comorbidities of two or more disorders had on average four times more work days lost and three times more work cutback days than those with one disorder (Kessler, Foster, Saunders, & Stagg, 1995). Individuals with comorbid disorders are more likely to be unemployed, divorced, socially isolated (Olfson, et al., 1997; Kessler R. C., 1995) and frequent users of health services in comparison to individuals diagnosed with single disorders (Burns & Tesson, 2002).

#### 4.1.3 Suicide risk and comorbid substance use disorders with major depression

In 2012, approximately 804,000 completed suicides were reported worldwide. This translates to a yearly age-standardized rate of 11.4 suicides per 100,000 persons (World Health Organization, 2014b). An estimated 50% and 71% of brutal deaths in males and females respectively are attributed to suicides worldwide. In adolescents and young adults aged 15-25 years old, suicide was ranked the second leading cause of mortality worldwide (World Health Organization, 2014b).

SUDs increase the risk of suicide (Schneider, 2009; Beautrias, et al., 1996; Borges, Walters, & Kessler, 2000; Miller, et al., 2011; Petronis, Samuel, Mosckicki, & Anthony, 1990; Wong, Zhou, Goebert, & Hishinuma, 2013; Westman, et al., 2015; Hjorthoj, et al., 2015) with 25 – 50% of all suicides associated SUDs and 22% attributable to AUD, meaning that every fifth suicide could have been prevented if alcohol was not consumed (Cavanagh, Carson, Sharpe, & Lawrie, 2003). Emerging evidence suggest a role of cannabis on suicidal behavior (Agrawal & Lynskey, 2014; Borges, et al., 2017b; Borges, Benjet, Orozco, Medina-Mora, & Menendez, 2017a; Shalit, Shoval, Shlosberg, Feingold, & Lev-Ran, 2016), a matter of great relevance and considerable debate due to its high prevalence (United Nations Office on Drugs and Crime, 2015) and actual and proposed changes in legislation covering its use in several countries including Canada (Statistics Canada, 2017a; Borges, Benjet, Orozco, Medina-Mora, & Menendez, 2017a).

While the lifetime risk of suicide is estimated to be 4% in patients with mood disorders (Bostwick & Pankraz, 2000), and 7% in people with alcohol dependence (Schneider, 2009), it

increases considerably with comorbidity (Cavanagh, Carson, Sharpe, & Lawrie, 2003). In high-income countries like Canada, mental disorders were present in up to 90% of completed suicides (Cavanagh, Carson, Sharpe, & Lawrie, 2003). Suicidal behaviour is most commonly associated with depression and alcohol use disorders (World Health Organization, 2014b) and the combination of alcohol dependence and depression is considered the leading risk factor for completed suicides (Gliatto & Rai, 1999). Major depression and alcohol dependence were responsible for the first and second largest proportion of the suicide disability-adjusted life-years (DALY) that were attributable to mental and substance use disorders in 2010, respectively (Ferrari, et al., 2014).

Since suicide is a sensitive and complex issue, a rare outcome and illegal in some countries, analytical studies on suicides are complicated and suicides are very likely to be underreported and misclassified (World Health Organization, 2014b; Borges, Benjet, Orozco, Medina-Mora, & Menendez, 2017a). Key risk factors for suicides are suicide attempts and suicide ideation (World Health Organization, 2014b; Nock, et al., 2008). Suicide attempts and suicide ideation, therefore, represent surrogates for studies on suicides and associated factors (Borges et al., 2009).

Several studies on comorbid SUD with psychiatric disorders have focused on prevalence and risk factors with very few on the impact of the comorbidity such as associated disability and the risk of suicide. In addition, most of the studies that have assessed the impact of comorbid SUD with psychiatric disorders used patient samples (Gliatto & Rai, 1999; Glasner-Edwards, et al., 2008; Saatcioglu, Yapici, & Cakmak, 2008). This study aims the bridge the gaps in the literature using a national representative sample of Canadians to assess the impact of comorbid SUD with major depression on disability and risk of suicide.

#### 4.2 Objectives

This study aimed to first, determine the disability associated with comorbid substance use disorders (SUD) with depression and second, the associated risk of suicide ideation in comorbid SUD with depression in a nationally representative sample.

#### 4.3 Methods

#### 4.3.1 Subjects

Subjects were participants of the Canadian Community Health Survey (CCHS), 2012: Mental Health Component (CCHS 2012: MH), N= 25,113, response rate = 86.3%. The CCHS 2012: MH provides a comprehensive look at mental health with respect to who is affected by specific mental health disorders, positive mental health, access to and utilization of formal and informal mental health services and support; as well as individual functionality, regardless of the presence of a mental health problem (Statistics Canada, 2014). The survey included persons aged 15 years or more and resident in one of the ten Canadian provinces. Criteria for exclusion from the survey were living in certain remote areas, institutions, and reserves. In addition, full-time members of the Canadian Forces were not surveyed. These excluded populations make an estimated 3% of the target national population (Statistics Canada, 2014).

This secondary analysis of the CCHS, MH 2012 dataset was done using the Public Use Microdata Files (PUMF). Unlike the confidential microdata files (Master data files) which are accessible through Research Data Centres only, PUMFs are available through University Libraries across Canada. PUMFs are manipulated files done to make data widely available while still maintaining confidentiality. Such manipulations include aggregating, capping or completely erasing identifying variables (Statistics Canada, 2017b).

#### 4.3.2 Measures

#### **Major Depression**

The World Mental Health version of the Composite International Diagnostic Interview (WMH-CIDI) is a structured diagnostic interview based on symptoms and symptom severity associated with specific psychiatric disorders. The WMH-CIDI algorithm derived from the Diagnostic and Statistical Manual of Mental Disorders IV (DSM IV) was applied to the symptom data to define specific psychiatric diagnosis, in this case, Unipolar Major Depressive Episode (MDE) - lifetime and 12-month (Statistics Canada, 2014).

#### **Substance Use Disorder**

The WMH-CIDI algorithms derived from DSM IV were applied to the symptom data to define substance use disorders (SUD), that is, substance abuse and/or dependence for alcohol (alcohol use disorder -AUD), cannabis (Cannabis use disorder – CUD) and other drugs excluding cannabis (drugs use disorder – DUD) in the data. Lifetime and 12-month SUDs were defined (Statistics Canada, 2014).

#### World Health Organization Disability Assessment Schedule Score 2.0

The World Health Organization Disability Assessment Schedule Score 2.0 (WHODAS 2.0) is a "generic assessment instrument for health and disability in adult populations. It produces standardized disability levels and profiles across cultures and it is constructed on the conceptual framework of the International Classification of Functioning, Disability and Health (ICF) (World Health Organization, 2016). It assesses functioning based on six main domains- *cognition*, *mobility, self-care, getting along, life activities and participation*" (World Health Organization, 2016). In this data, the score for total disability was derived by Statistics Canada and individuals were classified into two groups < 40 (lowest recordable degree of disability) versus 40 or more (high degree of disability) (Statistics Canada, 2014).

#### Suicidal Ideation

The risk of suicide was assessed using the proxy, suicidal thoughts (ideation). Statistics Canada used the WHM CIDI symptom data to develop algorithms for lifetime and 12-months suicidal thoughts (ideation) in the data. These algorithms classified respondents based on whether they ever (lifetime) thought of committing suicide or taking their own life and whether or not those thoughts occurred in the past 12 months (Statistics Canada, 2014).

#### **Other Measures**

Other variables that were included in these analyses were: sociodemographic factors - age, sex, marital status (married, common-law, widowed, divorced or separated, single), highest level of education (less than secondary education, secondary education graduate, some post secondary education, post secondary education graduate), total household income in Canadian dollars (no income or <20,000, 20,000-39,999, 40,000-59,999, 60,000-79,999, 80,000 or more), race (white, non-white), smoking status, personal and family history of mental health disorder, history of a chronic disease and childhood traumatic events.

#### 4.3.3 Statistical Analysis

All statistical analyses were carried out using STATA version 14.0. First, a new variable, comorbid SUD with MDE was created by merging each SUD (alcohol, cannabis, other drugs) variable and MDE. For each SUD, the new variable created had four levels – no diagnosis (neither SUD nor MDE), single diagnosis of SUD (AUD or CUD or DUD), single diagnosis of MDE and comorbid diagnosis of SUD with MDE. Then, participants were described by sociodemographic characteristics and DSM IV diagnosis. For each outcome variable (disability and suicide ideation), a Chi-Square test was done to depict the relationship between the DSM-IV diagnoses (isolated and comorbid) and the probability of having disability or suicide ideation in the population.

The MCAR test on Stata version 14 was used to determine if data was missing completely at random (MCAR) and a justification for a complete case analysis. Data was not MCAR (Appendix 1). Then, Multiple imputations using chained equations was carried out following significant Chi Square associations between the independent variables and the missingness in the outcome variables (disability and risk of suicide ideation) (Appendix 1). Prior to imputation, the area under the receiver operating curve (ROC) was used to assess the discriminatory accuracy of the models to correctly classify respondents based on the outcomes. Generalized Hosmer—Lemeshow goodness of fit was used to fit the imputation models prior to imputation. After estimation with the imputed data, the models were tested for equal fraction-missing-information to check that the between-imputation and within-imputation variances were proportional. The complex sampling method of the data was accounted for by using the sampling weights provided by Statistics Canada on the survey (svy) command in Stata.

Multilevel logistic regression models with province of residence as the group variable were used to assess the two outcomes – disability and risk of suicide. Four models were constructed for each outcome using stepwise multivariate analyses with backward elimination of covariates. In step one, the first model for each outcome was constructed using the sociodemographic factors (age, sex, marital status, education, income, race, smoking), personal and family history of mental illness, history of childhood maltreatment and history of chronic disease. In step two, three other models were constructed for each outcome by adding the comorbid substance use

disorder with major depression variable (alcohol & depression- model 2, cannabis & depression – model 3 and other drugs except cannabis & depression – model 4) to the covariates listed in step one. Since the multilevel models did not allow pairwise comparison post hoc analyses for the variable 'comorbid substance use disorder with major depression' in the three comorbid models, comparisons were generated by changing the reference category. The odds ratio (OR) of all covariates in step 1 final models and step 2 final models were reported for each outcome. Confounding was assessed for variables eliminated from the multivariate models and re-entered into the models if present. Since the focus of the analysis was to understand the main effects and the differences between isolated substance use disorders, major depression and the comorbidities on the risk of suicide ideation and disability, biologically plausible interaction terms were not assessed.

#### 4.4 Results

#### 4.4.1 Participants characteristics

Table 4-1 shows weighted percentages of the sociodemographic characteristics and distribution of DSM-IV diagnoses for the target population. A third of the population were residents of Ontario and aged 25-44 years. About half of the population were married, female, were post secondary graduates with total household income of \$80,000 or more. Major depressive episode (MDE), Alcohol use disorders (AUD), Cannabis use disorders (CUD), other drugs excluding cannabis use disorder (DUD) had lifetime prevalence rates of 11.4%, 19%, 6.8% and 4.0% respectively while the lifetime comorbid diagnoses of MDE with AUD, MDE with CUD, MDE with DUD had prevalence rates of 3.23%, 1.73% and 1.29% respectively. About 2% of the population had high degree of disability (disability scroe of 40 or more).

Table 4-1. CCHS 2012:MH participants socio-demographic characteristics, distribution of DSM-IV diagnoses and WHO disability score

	Weighted percentages	95% CI
Province of residence		
Newfoundland and Labrador	1.55	1.45 - 1.65
Prince Edward	0.40	0.38 - 0.43
Nova Scotia	2.77	2.65 - 2.90
New Brunswick	2.15	2.05 - 2.26
Quebec	23.81	23.0 - 24.65
Ontario	38.95	38.03 - 39.89
Manitoba	3.43	3.20 - 3.68
Saskatchewan	2.82	2.67 - 2.97
Alberta	10.95	10.44 -11.48
British Columbia	13.16	12.60 - 13.75
Age	0.50	7.07 0.10
15 to 24 years	8.52	7.97 - 9.10
25 to 44 years	36.14	34.97 - 37.32
45 to 64 years	37.22	36.03 -38.43
65 years and above	18.13	17.41 - 18.87
Sex	40.00	47.00 70.00
Male	49.09	47.89 - 50.28
Female	50.91	49.72 - 52.11
Marital status		
Married	53.76	52.58 - 54.94
Common-law	11.89	11.14 - 12.69
Widowed	5.07	4.71 – 5.45
Divorced or Separated	8.67	7.96 – 9.43
Single Highest level of education	20.61	19.70 – 21.55
<secondary< td=""><td>14.22</td><td>13.44 – 15.03</td></secondary<>	14.22	13.44 – 15.03
Secondary grad	15.70	14.09 – 16.55
Some post-secondary	5.96	5.40 - 6.57
Post-secondary grad	64.12	62.99 - 65.24
Race		
White	77.63	76.53 – 78.69
Non-white	22.37	21.31 – 23.47
Total household income (CDN\$)		
No income or <20,000	4.16	3.77 - 4.59
20,000-39,999	11.84	11.22 - 12.48
40,000-59,999	18.15	17.29 - 19.04
60,000-79,999	17.75	16.85 - 18.68
80,000 or more	48.10	46.91 – 49.30
·	40.10	40.71 - 47.30
No of types of childhood maltreatment		71.17 FO.75
No child abuses	52.37	51.17 – 53.56
1-3 types of child abuses	40.28	39.11 - 41.47
4-6 types of child abuses	7.35	6.76 - 7.99
Type of smoker		
Daily	16.28	15.42 - 17.18
Occasionally	5.37	4.76 - 6.05
Not at all	78.35	77.31 – 79.36
Family history of mental health disorder		
, ,	20.10	20.04 40.25
Yes	39.19	38.04 – 40.35
No	59.85	58.69 – 61.00
Personal history of mental health disorder		
Yes	33.46	32.38 - 34.56
No	66.54	65.44 – 67.62
12-month major depressive episode	4.54	4.10 – 4.97
12-month major depressive episode		
Lifetime major depressive episode	11.42	10.75 - 12.13

12-month alcohol use disorder <sup>1</sup>	2.85	2.49 - 3.25
Lifetime alcohol use disorder	18.96	18.11 – 19.86
12-month alcohol use disorder and major depression	0.42	0.31 – 0.58
Lifetime alcohol use disorder and major depression	3.23	2.91 - 3.58
12-month cannabis use disorder <sup>2</sup>	0.97	0.80 - 1.18
Lifetime cannabis use disorder	6.80	6.26 – 7.39
12-month cannabis use disorder and major depression	0.23	0.14 - 0.38
Lifetime cannabis use disorder and major depression	1.73	1.48 – 2.01
12-month drug use disorder <sup>3</sup>	0.59	0.47 - 0.76
Lifetime drug use disorder (other)	4.03	3.64 – 4.47
12-month drug use disorder and major depression	0.25	0.17 - 0.38
Lifetime drug use disorder (other) and major depression	1.29	1.10 – 1.51
12-month suicide ideation	3.00	2.65 – 3.40
Lifetime suicide ideation	11.61	10.95 – 12.31
WHO Disability Assessment Score (WHODAS) 0 (lowest recordable degree) 1 (40 or more – high degree)	97.95 2.05	97.61 - 98.24 1.76 - 2.39

CCHS 2012: MH - Canadian Community Health Survey (CCHS), 2012: Mental Health Component

#### 4.4.2 Comorbid diagnosis and disability

The prevalence of disability using the WHO disability assessment score for the general Canadian population was 2.05% (Table 4-1). Notable factors associated with an increased risk for disability were older age, being widowed, history of a chronic condition, and personal history of a mental illness (Table 4-2). Higher income and educational status were protective from disability (Table 4-2).

<sup>&</sup>lt; Secondary-less than secondary education; Secondary grad-secondary education graduate; Some post sec – some post secondary education; Post-secondary grad – post secondary education graduate

<sup>&</sup>lt;sup>1</sup>Alcohol abuse or dependence; <sup>2</sup>Cannabis abuse or dependence; <sup>3</sup>Drugs (excluding cannabis) abuse or dependence

Table 4-2. Participants sociodemographic factors associated with disability

		<sup>a</sup> Adjusted	
	Crude OR (95% CI)	OR (95% CI)	Statistic (p-value)
Age			0.004
15 to 24 years	1	1	
25 to 44 years	1.44 (0.67-3.06)	1.32 (0.75-2.32)	
45 to 64 years	<b>3.72</b> (1.79-7.74)**	<b>2.47</b> (1.34-4.53)*	
65 years and above	<b>4.80</b> (1.67-13.77)**	<b>2.26</b> (1.22-4.21)*	
Sex			
Male	1	1	
Female	<b>1.35</b> (1.09-1.67)*	1.12 (0.89-1.41)	
Marital Status		(0.07)	0.0005
Single	1	1	0.0003
Married	<b>1.34</b> (1.02-1.76)*	1.14 (0.86 -1.53)	
Common-law	0.88 (0.58-1.33)	0.76 (0.53-1.09)	
Widowed	<b>4.14</b> (2.27-7.52)**	<b>1.69</b> (1.22-2.35)**	
Divorced or Separated	<b>3.19</b> (2.38-4.27)**	1.46 (0.93-2.28)	
Educational status	3.19 (2.36-4.27)	1.40 (0.93-2.28)	0.005
Educational status <secondary< p=""></secondary<>	1	1	0.003
•	1	0.81 (0.56-1.17)	
Secondary grad	0.60 (0.41-0.89)*	, ,	
Some post sec	0.83 (0.46-1.53)	1.27 (0.79-2.02)	
Post-secondary grad	0.51 (0.42-0.63)**	<b>0.76</b> (0.66-0.88)**	
Race			
White	1	1	
Non-white	0.83 (0.63-1.07)	<b>1.30</b> (1.02-1.65)*	
Total Household Income (\$)			< 0.0001
No income or <20,000	1	1	
20,000-39,999	<b>0.68</b> (0.54-0.87)**	<b>0.77</b> (0.59-0.99)*	
40,000-59,999	<b>0.27</b> (0.17-0.44)**	<b>0.36</b> (0.21-0.63)**	
60,000-79,999	<b>0.24</b> (0.11-0.54)**	<b>0.35</b> (0.13-0.95)*	
80,000 or more	<b>0.15</b> (0.10-0.21)**	<b>0.25</b> (0.16-0.42)**	
Type of smoker			< 0.0001
Not at all	1	1	
Daily	<b>2.10</b> (1.62-2.72)**	1.37 (0.94-1.98)	
Occasionally	<b>0.42</b> (0.27-0.66)**	<b>0.48</b> (0.32-0.73)**	
Types of childhood maltreatment			
None	1	X	
1-3 types	<b>1.49</b> (1.04-2.13)*		
4-6 types	<b>4.86</b> (2.89-8.19)**		
History of chronic disease			
Yes	<b>24.49</b> (15.18-39.52)**	<b>13.80</b> (8.61-22.13)**	
No	1	1	
Family history of mental health disorder			
Yes	<b>1.70</b> (1.16-2.48)*	<b>1.45</b> (1.04-2.03)*	
No	1	1	
Personal history of mental illness			
Yes	<b>2.96</b> (2.47-3.57)**	<b>2.35</b> (1.86-2.97)**	
No a - adjusted in a multivariate model	1	1	

a - adjusted in a multivariate model

x – lost in multivariate analysis Significant values are marked in bold print

<sup>\*</sup> p-value < =0.05 \*\* p-value <0.01

<sup>0.3%</sup> of variation explained by the province of residence (p-value=0.07)

< Secondary- less than secondary education; Secondary grad- secondary education graduate; Some post sec – some post secondary education; Post-secondary grad – post secondary education graduate

Individuals with single diagnosis of MDE only were 4 times (OR, 95%CI – **4.68**, 3.46-6.33) more likely to have disability while the risk was 2-fold (OR, 95%CI – **2.92**, 1.65-5.18) in single diagnosis of DUD only (Table 4.3). Compared to no diagnosis (ND), individuals with comorbid AUD with MDE, CUD with MDE and DUD with MDE had 4-, 6- and 9-times higher risk of disability respectively. Individuals with single MDE, comorbid AUD with MDE and DUD with MDE had significantly higher risk of disability compared to those with single SUD only (AUD, and DUD).

Table 4-3. Lifetime comorbid SUD with major depression and associated disability

OR (95%CI)					
	Ref= ND	Ref = SUD	Ref = MD		
Alcohol and major depression	(model 1)				
ND	1	0.95 (0.60-1.50)	<b>0.21</b> (0.16-0.29)**		
AUD only	1.05 (0.67-1.67)	1	<b>0.23</b> (0.14-0.37)**		
MDE only	<b>4.68</b> (3.46-6.33)**	<b>4.44</b> (2.73-7.24)**	1		
AUD & MDE	<b>3.97</b> (2.51-6.27)**	<b>3.77</b> (1.87-7.60)**	0.85 (0.45-1.61)		
Cannabis and major depression	 n (model 2)				
ND	1	0.58 (0.20-1.65)	<b>0.22</b> (0.18-0.25)**		
CUD only	1.72 (0.61-4.91)	1	<b>0.37</b> (0.14-0.99)*		
MDE only	<b>4.64</b> (3.94-5.46)**	<b>2.69</b> (1.00-7.20)*	1		
CUD & MDE	<b>5.97</b> (3.08-11.61)**	3.46 (0.88-13.93)	1.29 (0.68-2.43)		
Other drugs (excluding cannal	 bis) and major depression (	model 3)			
ND	1	<b>0.34</b> (0.19-0.61)**	<b>0.21</b> (0.19-0.24)**		
DUD only	<b>2.92</b> (1.65-5.18)**	1	0.61 (0.34-1.10)		
MDE only	<b>4.79</b> (4.24-5.40)**	1.64 (0.90-2.98)	1		
DUD & MDE	<b>8.54</b> (3.89-18.76)**	<b>2.92</b> (1.00-8.50)*	1.78 (0.82-3.40)		

Significant values are marked in bold print

Models were adjusted for age, gender, marital status, highest level of education, race, smoking status, history of any mental health disorder, family history of mental health disorder in multivariate analyses

Variation explained by the province of residence: model 1 = 0.5% (p-value=0.08); model 2 = 0.4% (p-value=0.1); model 3 = 0.5% 9 (p-value=0.1) ND – no diagnosis; AUD - Alcohol use disorders is defined DSM-IV Alcohol Abuse /or Dependence diagnoses.; CUD - Cannabis use disorders is defined DSM-IV Cannabis Abuse /or Dependence diagnoses.; DUD - Drug use disorders is defined as DSM-IV diagnoses of drug abuse/or dependence diagnoses on opiates, sedatives, tranquilizers, amphetamines hallucinogens, heroin, cocaine, inhalants, and/or other drug except cannabis.; MDE - Major Depression is defined DSM-IV diagnosis of major depressive episode. SUD – AUD (model 1), CUD (model 2) and DUD (model 3)

Disability was assessed with the World Health Organization Disability Assessment Schedule (WHODAS) 2.0 score (40 or more versus < 40)

<sup>\*</sup> p-value < =0.05

<sup>\*\*</sup> p-value <0.01

<sup>1 -</sup> reference category

#### 4.4.3 Comorbid diagnosis and suicide ideation

The lifetime and 12-month prevalence of suicide ideation were 11.61% and 3.0% respectively (Table 4-1). Table 4-4 shows factors associated with suicidal ideation. The risk of suicidal thoughts is increased in those with a history of chronic health condition, childhood maltreatment, family and personal history of mental illness. Older age and being married or common-law, being a graduate (secondary or post secondary) were protective from suicidal ideation.

Table 4-4. Participants sociodemographic factors associated with 12-month suicide ideation

Cr	rude OR (95% CI)	<sup>a</sup> A	djusted
		OR (95% CI)	Statistic (p-value)
Age			<0.0001
15 to 24 years	1	1	
25 to 44 years	0.63 (0.50-0.80)**	<b>0.61</b> (0.50-0.75)**	
45 to 64 years	<b>0.47</b> (0.42-0.53)**	<b>0.39</b> (0.32-0.49)**	
65 years and above	0.22 (0.18-0.27)**	<b>0.21</b> (0.16-0.27)**	
Sex			
Male	1	1	
Female	1.08 (0.96-1.22)	1.08 (0.92-1.27)	
Marital Status			0.0003
Single	1	1	
Married	<b>0.37</b> (0.33-0.41)**	<b>0.72</b> (0.64-0.81)**	
Common-law	0.51 (0.26-1.00)	<b>0.56</b> (0.35-0.89)*	
Widowed	<b>0.36</b> (0.22-0.60)**	0.96 (0.56-1.64)	
Divorced or Separated	0.89 (0.73-1.08)	1.02 (0.82-1.28)	
Educational status			0.05
<secondary< td=""><td>1</td><td>1</td><td></td></secondary<>	1	1	
Secondary grad	<b>0.67</b> (0.52-0.87)**	<b>0.64</b> (0.46-0.90)*	
Some post sec	0.95 (0.65-1.39)	0.60 (0.34-1.04)	
Post-secondary grad	<b>0.58</b> (0.50-0.68)**	<b>0.69</b> (0.52-0.91)*	
Race			
White	1	1	
Non-white	1.13 (0.88-1.45)	<b>1.34</b> (1.12-1.61)**	
Total Household Income (\$)		, ,	< 0.0001
No income or <20,000	1	1	
20,000-39,999	0.69 (0.44-1.10)	0.95 (0.64-1.42)	
40,000-59,999	0.48 (0.29-0.80)*	0.81 (0.52-1.27)	
60,000-79,999	0.44 (0.29-0.65)**	0.72 (0.46-1.13)	
80,000 or more	0.30 (0.22-0.40)**	<b>0.51</b> (0.40-0.67)**	
Type of smoker			0.04
Not at all	1	1	
Daily	<b>2.38</b> (2.09-2.72)**	<b>1.19</b> (1.01-1.40)*	
Occasionally	<b>2.36</b> (1.48-3.76)**	1.43 (0.96-2.13)	
Types of childhood maltreatment		,	< 0.0001
None	1	1	
1-3 types	<b>2.66</b> (1.94-3.64)**	<b>1.80</b> (1.21-2.68)*	
4-6 types	<b>8.08</b> (6.08-10.77)**	<b>3.05</b> (2.29-4.06)**	

History of chronic disease			
Yes	<b>3.05</b> (2.60-3.58)**	<b>2.47</b> (2.02-3.03)**	
No	1	1	
Family history of mental health disorder			
Yes	<b>2.70</b> (2.50-2.91)**	<b>1.62</b> (1.38-1.89)**	
No	1	1	
Personal history of mental illness			
Yes	<b>7.06</b> (5.61-8.88)**	<b>4.41</b> (3.42-5.69)**	
No	1	1	

a – adjusted in a multivariate model

Significant values are marked in bold print

Variation explained by the Province of residence is 0.001% (p-value=0.7)

Compared to those with no diagnosis (Table 4-5), individuals with comorbid diagnosis of AUD with MDE, CUD with MDE, DUD with MDE were 9 to 16 times more likely to have suicide ideation (OR 95% CI - 9.02, 5.61-14.49; 11.27, 7.57-16.78; 16.19, 11.10-23.63 respectively). Individuals with comorbid diagnosis of AUD with MDE, CUD with MDE and DUD with MDE had about six to eight-fold increase in the risk of suicide when compared with individuals with single SUD only (OR 95% CI - 5.58, 4.28-7.27; 8.11, 5.01-13.12; 6.63, 5.10-8.64 respectively). A single diagnosis of MDE gave about 7-fold increase in the risk of suicide ideation when compared with no diagnosis, and three to five-fold increase when compared with a single diagnosis of DUD, AUD and CUD (OR 95% CI - 2.92, 2.18-3.91; 4.08, 2.10-7.93; 5.16, 3.75-7.09) respectively. A single diagnosis of DUD only gave a 2-fold increase in the risk of suicide ideation compared to individuals with no diagnosis.

<sup>\*</sup> p-value < =0.05

<sup>\*\*</sup> p-value <0.01

<sup>&</sup>lt; Secondary-less than secondary education; Secondary grad- secondary education graduate; Some post sec – some post secondary education; Post-secondary grad – post secondary education graduate

Table 4-5. DSM-IV diagnoses and the risk of 12-month suicide ideation

OR (95%CI)					
	Ref= ND	Ref = SUD	Ref = MD		
Alcohol and major depression	on (model 1)				
ND	1	0.62 (0.38-1.02)	<b>0.15</b> (0.11-0.22)**		
AUD only	1.62 (0.98-2.66)	1	<b>0.25</b> (0.13-0.48)**		
MDE only	<b>6.59</b> (4.58-9.47)**	<b>4.08</b> (2.10-7.93)**	1		
AUD & MDE	<b>9.02</b> (5.61-14.49)**	<b>5.58</b> (4.28-7.27)**	1.37 (0.80-2.35)		
Cannabis and major depress	sion (model 2)				
ND	1	0.72 (0.51-1.01)	<b>0.14</b> (0.09-0.22)**		
CUD only	1.39 (0.99-1.96)	1	<b>0.19</b> (0.14-0.27)**		
MDE only	<b>7.17</b> (4.49-11.46)**	<b>5.16</b> (3.75-7.09)**	1		
CUD &MDE	<b>11.27</b> (7.57-16.78)**	<b>8.11</b> (5.01-13.12)**	1.57 (0.86-2.88)		
Other drugs (excluding cann	 nabis) and major depression	n (model 3)			
ND	1	<b>0.41</b> (0.28-0.60)**	<b>0.14</b> (0.09-0.21)**		
DUD only	<b>2.44</b> (1.66-3.59)**	1	<b>0.34</b> (0.26-0.46)**		
MDE only	<b>7.13</b> (4.76-10.68)**	<b>2.92</b> (2.18-3.91)**	1		
DUD &MDE	<b>16.19</b> (11.10-23.63)**	<b>6.63</b> (5.10-8.64)**	<b>2.28</b> (1.47-3.53)**		

Significant values are marked in bold print

Models were adjusted for age, gender, marital status, highest level of education, race, smoking status, history of any mental health disorder, family history of mental health disorder in multivariate analyses

Variation explained by the Province of residence: model 1=0.01% (p-value=0.6); model 2=0.01% (p-value=0.4); model 3=0.01% (p-value=0.4) ND – no diagnosis; AUD - Alcohol use disorders is defined DSM-IV Alcohol Abuse /or Dependence diagnoses.; CUD - Cannabis use disorders is defined DSM-IV Cannabis Abuse /or Dependence diagnoses.; DUD - Drug use disorders is defined as DSM-IV diagnoses of drug abuse/or dependence diagnoses on opiates, sedatives, tranquilizers, amphetamines hallucinogens, heroin, cocaine, inhalants, and/or other drug except cannabis.; MDE - Major Depression is defined DSM-IV diagnosis of major depressive episode. SUD – AUD (model 1), CUD (model 2) and DUD (model 3)

The relationship between DSM-IV diagnosis and the probability of suicide ideation and disability in the population is shown in figure 4-1. The probability of suicide ideation and disability is <10% and <2% respectively in individuals with no diagnosis of either SUD (AUD, CUD or DUD) or MDE. There is 18-34% and 2-4% probability of suicide ideation and disability respectively with isolated diagnosis of a SUD. With a diagnosis of comorbid SUD with MDE, the probability of the suicide ideation and disability range from 60-80% and 11-17% respectively.

<sup>\*</sup> p-value < =0.05

<sup>\*\*</sup> p-value <0.01

<sup>1 –</sup> reference category

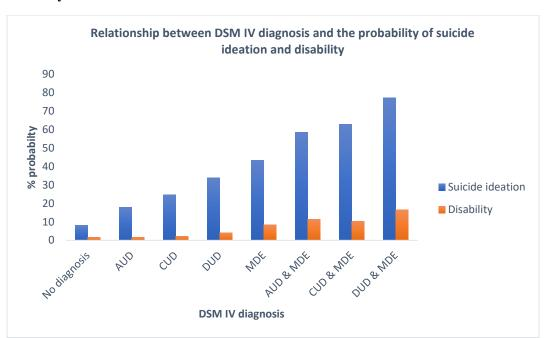


Figure 4-1. Relationship between DSM-IV diagnosis and the probability of suicide ideation and disability

AUD - Alcohol use disorder, defined DSM-IV Alcohol Abuse /or Dependence diagnoses.; CUD - Cannabis use disorder, defined DSM-IV Cannabis Abuse /or Dependence diagnoses; DUD - Drug use disorder, defined as DSM-IV diagnoses of drug abuse/or dependence diagnoses on opiates, sedatives, tranquilizers, amphetamines hallucinogens, heroin, cocaine, inhalants, and/or other drug except cannabis.; MDE - Major depressive episode, defined DSM-IV diagnosis of major depressive episode.

### 4.5 Discussion

### 4.5.1 Prevalence and associations of comorbid diagnosis

The past 12-month prevalence of AUD, CUD, DUD, and MDE were 2.9%, 0.97%, 0.6% and 4.5% respectively. This prevalence of MDE, which is about twice that of AUD, is consistent with the findings from a previous Canadian survey on the same population (Currie, et al., 2005). A much higher prevalence was found for depression (Hasin, Goodwin, Stinson, & Grant, 2005), alcohol use disorder (Grant, et al., 2015; Grant, et al., 2004), cannabis and drugs use disorder (Grant, et al., 2004) in the US compared to our study. Prevalence of comorbid diagnosis of SUD with MDE in our study was much lower than those found in the US (Grant, et al., 2004). These variations in the prevalence of SUDs, MDE and comorbid SUD with MDE could be due to different population characteristics, research methodologies, and diagnostic criteria.

## 4.5.2 Comorbid SUD with MDE and disability

Our study showed a gradual increase in the probability of disability in the population as one moves from 'no diagnosis' to single diagnosis of a SUD, a single diagnosis of MDE through comorbid diagnosis of SUD with MDE. The risk of disability was high in individuals with single diagnosis of DUD or MDE and comorbid diagnosis of SUD with MDE in our study. Our study showed a significantly higher odds of disability in comorbid AUD with MDE (OR, 95%CI - 3.77, 1.87-7.60) and comorbid DUD with MDE (OR, 95%CI - 2.92, 1.00-8.50) compared to single diagnosis of AUD and DUD respectively. This was consistent with other studies that found increased social, occupational and functional disability as well as healthcare utilization amongst individuals with comorbid substance use and psychiatric disorders (Wilk, West, Rae, & Regier, 2006; Olfson, et al., 1997; Kessler, et al., 1996; Kessler, Foster, Saunders, & Stagg, 1995; Kessler R., 2004; Burns, Teesson, & O'Neill, 2005). This finding could be explained by the synergistic interaction of the pathological effects of comorbid conditions.

Major depression was found to have an associated increased risk of disability compared to isolated AUD or CUD. However, comorbid SUD (AUD, CUD, DUD) with MDE were not significantly associated with disability when compared with isolated MDE. Two possible explanations could be responsible for these findings. Firstly, it could be that the substance use by individuals with comorbid diagnosis was seen secondary to self-medication for the mood disorder, hence, the substance use disorders are less severe with less effect on functioning (Wilk, West, Rae, & Regier, 2006). Secondly, since pharmacological therapy is an integral part of the treatment of mood disorders, those with comorbid diagnosis are more likely to be on pharmacological agents that may lessen the effect of substance use disorders on patient functioning (Wilk, West, Rae, & Regier, 2006).

Disability is known to be significantly associated with poorer quality of life (Üstün, et al., 2010; Thomas, Nisha, & Varghese, 2016; Tharoor, NarasimhanaSharma, & Chauhan, 2007). Therefore, the increased disability associated with comorbid SUD with MDE found in our study provides further evidence of a lower quality of life by individuals with the comorbidity (Saatcioglu, Yapici, & Cakmak, 2008).

#### 4.5.3 Comorbid SUD with MDE and risk of suicide ideation

Findings from our study showed a gradual increase from 'no diagnosis' to comorbid diagnosis of SUD with MDE in the probability of having suicidal thoughts in the population. Our study also showed an increased risk of suicidal thoughts in individuals with comorbid SUD with MDE and sole diagnosis of MDE or DUD, consistent with previous studies (Currie, et al., 2005; Sher, et al., 2008; Cornelius, et al., 1995). This also supports other studies that demonstrated AUDs and major depression as the most commonly diagnosed major pathological disorders in persons who commit suicide (Fawcett, Clark, & Busch, 1993; Rudd, Dahm, & Rajab, 1993; Henriksson, et al., 1993).

When compared with individuals with no diagnosis, the risk of suicide ideation associated with comorbid SUD with MDE (OR, 95%CI: AUD/MDE - 9.02, 5.61-14.49; CUD/MDE-11.27, 7.57-16.78; DUD/MDE -16.19, 11.10-23.63) was much higher than the risk associated with single diagnosis of MDE (OR, 95%CI - 7.13, 4.76-10.68). Comorbid SUD with MDE significantly increased the odds of suicide ideation when compared with the sole diagnosis of AUD (OR, 95%CI - 5.58, 4.28-7.27), CUD (OR, 95%CI - 8.11, 5.01-13.12), DUD (OR, 95%CI-6.63, 5.10-8.64) and MDE (OR, 95%CI - 2.28, 1.47-3.53). These findings were consistent with previous findings of a disproportionate increase in suicide ideation with comorbid AUD with MDE (Barraclough, Bunch, Nelson, & Sainsbury, 1974; Cornelius J. R., et al., 1995; Britton, et al., 2015; Brière, Rohde, Seeley, & Daniel Klein, 2014). In addition, when compared with the single diagnosis of SUD, a single diagnosis of MDE had a two to five-fold increase in the risk of suicide ideation, also consistent with previous findings where primary major depression without secondary AUD conferred a prospective risk of suicide attempts on the population (Britton, et al., 2015).

This associated increased risk of suicide ideation in comorbid SUD with MDE can be explained by depression mediating the effect of SUD on suicide or SUD being the consequence of MDE. Studies suggest that suicidal behaviour, aggression, and alcoholism have been linked to abnormal serotonergic function (Mann & Malone, 1997; Mann, Brent, & Arango, 2001); and this has been proposed to mediate an individual's genetic and developmental predispositions (Mann, Waternaux, Haas, & Malone, 1999). In addition, studies on humans and animals alike have shown that increased uninhibited psychopathology, substance abuse, and impulsive aggression

were secondary to serotonin abnormalities (Crabbe, et al., 1996; Saudou, et al., 1994; Mann, Brent, & Arango, 2001).

Consistent with previous studies, drug use disorders had significant association with suicide ideation (Schneider, 2009; Borges, Walters, & Kessler, 2000; Miller, et al., 2011; Petronis, Samuel, Mosckicki, & Anthony, 1990; Borges, Benjet, Orozco, Medina-Mora, & Menendez, 2017a). Inconsistent with previous reports, our study did not find an increased risk of suicide ideation in AUD and CUD only (Sher, et al., 2008; Flensborg-Madsen, et al., 2009; Borges, Benjet, Orozco, Medina-Mora, & Menendez, 2017a; Shalit, Shoval, Shlosberg, Feingold, & Lev-Ran, 2016) after controlling for sociodemographic factors and family history of mental illness. This we attributed to the DSM IV substance use disorder criteria, that is the presence of DSM IV substance abuse or DSM IV substance dependence without an indication of severity as seen in DSM V. This finding was however, consistent with a previous finding of no association in low to moderate severity of cannabis use (Shalit, Shoval, Shlosberg, Feingold, & Lev-Ran, 2016).

# 4.5.4 Strengths and limitations

A strength of this analysis is that it was based on a nationally representative sample of the Canadian population which provides insight into these comorbidities among individuals irrespective of their health-seeking behaviors. Another strength was that the diagnoses of substance use disorders and major depressive episodes were derived from DSM IV criteria using a structured diagnostic interview and algorithm (WMH-CIDI). This study included different comparison groups of SUD and MDE highlighting the actual effects of comorbid associations. Missing values were accounted for using multiple imputations and the complex data structure was accounted for with multilevel random effects models and survey weights, enabling generalizability. Limitations of this study include the cross-sectional study design which does not allow for causal inference. Further studies would be required to assess causality. Individuals living on reserves and other Aboriginal settlements, in institutions and full-time members of the Canadian Forces which make up about 3% of the total population were excluded from the data. Therefore, our analysis may have underestimated the true strength of associations of interest. This study was based on self-reported data, thus could be compromised by recall bias and underreporting.

# 4.6 Conclusion

In conclusion, this study does provide further evidence of associated risk of disability and the risk of suicide ideation among persons who have comorbid alcohol use disorders, cannabis use disorders, drug use disorders with major depression. Effective integration of mental health and addictions services may contribute to better treatment outcomes.

## **References**

- Agrawal, A., & Lynskey, M. (2014). Cannabis controversies: how genetics can inform the study of comorbidity. *Addiction*, *109*, 360-370.
- Aldaf, E., Smart, R., & Walsh, G. (1992). Substance use and work disabilities among a general population. *Am J Drug Alcohol Abuse*, *18*, 371-387.
- Barraclough, B., Bunch, J., Nelson, B., & Sainsbury, P. (1974). A hundred cases of suicide: clinical aspects. *Br J Psychiatry* , *125*, 355-373.
- Beautrias, A. L., Joyce, P. R., Mulder, R. T., Fergusson, D. M., Deavoll, B. J., & Nightingale, S. K. (1996). Prevalence and comorbidity of mental disorders inpersons making serious suicide attempts: a case-control study. *Am J Psychiatry*, *153*(8), 1009-14.
- Berglund, M., & Ojehagen, A. (1998). The influence of alcohol drinking and alcohol use disorders on psychaitric disorders and suicidal behavior. *Alcohol Clin Exp Res Suppl 7*, 22, 333S-345S.
- Borges, G., Benjet, C., Orozco, R., Medina-Mora, M.-E., & Menendez, D. (2017a). Alcohol, cannabis and other drugs and subsequent suicide ideation and attempt among young Mexicans. *Journal of Psychaitric Research*, 91, 74-82.
- Borges, G., Cherpitel, C. J., Orozco, R., Ye, Y., Monteiro, M., Hao, W., & Benegal, V. (2017b). A dose-response estimate for acute alcohol use and risk of suicide. *Addiction Biology*, 22(6), 1554-1561.
- Borges, G., Walters, E. E., & Kessler, R. C. (2000). Associations of substance use, abuse, and dependence with subsequent suicidal behavior. *Am J Epidemiology*, *151*, 781-789.
- Bostwick, J. M., & Pankraz, V. S. (2000). Affective disorders and suicide risk: a re-examination. *Am J Psychiatry*, 157(12), 1925-32.
- Brière, F. N., Rohde, P., Seeley, J. R., & Daniel Klein, D. (2014). Comorbidity Between Major Depression and Alcohol Use Disorder From Adolescent to Adulthood. *Compr Psychiatry*, 55(3), 526-533.
- Britton, P. C., Stephens, B., Wu, J., Kane, C., Gallegos, L. A., Tu, X., & Conner, K. R. (2015). Comorbid depression and alcohol use disorders and prospective risk for suicide attampt in the year following inpatient hospitalization. *Journal of Affective Disorders*, 187, 151-155.
- Burns, L., & Tesson, M. (2002). Alcohol use disorders comorbid with anxiety, depression and drug use disorders: findings from the Australian national survey of mental health and well being. *Drug Alcohol*, 68, 299-307.
- Burns, L., Teesson, M., & O'Neill, K. (2005). The impact of comorbid anxiety and depression on alcohol treatment outcomes. *Addiction*, 101, 787-796.

- Canadian Substance Use Costs and Harms Scientific Working Group. (2018). *Canadian substance use costs and harms* (2007-2014). Ottawa, Ontario: Canadian Institute for Substance Use Resaerch and the Canadian Centre on Subbstance Use and Addiction.
- Cavanagh, J. T., Carson, A. J., Sharpe, M., & Lawrie, S. M. (2003). Psychological autopsy studies of suicide: a systematic review. *Psychol med*, *33*(3), 395-405.
- Cornelius, J. R., Salloum, I. M., Mezzich, J., Cornelius, M. D., Fabrega, H., & Ehler, J. G. (1995). Disproportionate suicidality in patients with comorbid major depression and alcoholism. *Am. J. Psychiatry*, *152*, 358-364.
- Crabbe, J. C., Phillips, T. J., Feller, D., Hen, R., Wenger, C. D., Lessov, C. N., & Schaffer, G. L. (1996). Elevated alcohol consumption in null mutant mice lacking 5-HT1B serotonin receptors. *Nature Genetics*, *14*, 98-101.
- Currie, S. R., Patten, S. B., Williams, J. V., Wang, J., Beck, A. C., El-Guebaly, N., & Maxwell, C. (2005). Comorbidity of major depression with substance use disorders. *Can J Psychiatry*, *50*, 660-666.
- de Graaf, R., Bijl, R. V., Smit, F., Vollebergh, W. A., & Spijker, J. (2002). Risk factors for 12-month comorbidity of mood, anxiety, and substance use disorders: findings from the Netherlands Mental Health Survey and Incidence Study. *Am J Psychiatry*, 159, 620-629.
- Dodge, R., Sindelar, J., & Sinha, R. (2005). The role of depression symptoms in predicting drug abstinence in outpatient substance abuse treatment. *Journal of Substance Abuse Treatment*, 28, 189-196.
- Druss, B., Rosenheck, R., & Sledge, W. (2000). Health and disability costs of depressive illness in a major U.S. corporation. *Am J Psychiatry*, *157*, 1274-1278.
- Fawcett, J., Clark, D. C., & Busch, K. A. (1993). Assessing and treating the patient at risk for suicide. *Psychiatr Annals*, 23, 244-255.
- Ferrari, A. J., Norman, R. E., Freedman, G. D., Baxter, A., Pirkis, J., harris, M. G., . . . Whiteford, H. (2014). The burden attributable to mental and substance use disorders as risk factors for suicide: finding from the Global Burden of Disease 2010. *PloS one*, *9*, e91936.
- Flensborg-Madsen, T., Knop, J., Mortensen, E. L., Becker, U., Sher, L., & Grønbæk, M. (2009). Alcohol use disorders increase the risk of completed suicide- irrespective of other pyschaitric disorders. A longitudinal cohort study. *Psychiatry Research*, *167*, 123-130.
- Galbaud du Fort, G., Newman, S. C., Boothroyd, L. J., & Bland, R. C. (1999). Treatment seeking for depression: role of depressive symptoms and comorbid psychiatric diagnoses. *J. Affect Disord*, *52*, 31-40.
- GBD 2016 Alcohol Collaborators. (2018). Alcohol use and burden for 195 countries and territories, 1990-2016: a systematic analysis for the Global Burden of Disease Study 2016. *Lancet*, 392, 1015-35.

- GBD 2016 Risk Factors Collaborators. (2017). Global, regional, and national comparative risk assessment of 84 behavioural, environmental and occupational, and metabolic risk or clusters of risks, 1990-2016: a systematic analysis for the Global Burden of Disease Study 2016. *Lancet*, 390, 1345-422.
- Glasner-Edwards, S., Marinelli-Casey, P., Hillhouse, M., Ang, A., Mooney, L. J., & Rawson, R. (2009). Depression among methamphetamine users: Association with outcomes from the methamphetamine treatment project at 3-year follow-up. *Journal of Nervous and Mental Disease*, 197, 225-231.
- Glasner-Edwards, S., Mooney, L. J., Marinelli-Casey, P., Hillhouse, M., Ang, A., & Rawson, R. (2008). Risk factors for suicide attempts in methamphetamine-dependent patients. *The American Journa of Psychiatry*, 17(1), 24-27.
- Gliatto, M. F., & Rai, A. K. (1999). Evaluation and treatment of patients with suicidal ideation. *Am Fam Physician*, *59*, 1500-1506.
- Grant, B. F., & Hasin, D. S. (1999). Suicidal ideation among the United States drinking population: results from the National Longitudinal Alcohol Epidemiologic Survey. *J Stud Alcohol*, 60, 422-429.
- Grant, B. F., Goldstein, R. B., Saha, T. D., Chou, S. P., Jung, J., Zhang, H., . . . Hasin, D. S. (2015). Epidemiology of DSM-5 Alcohol use disorder. Results from the National Epidemiologic Survey on Alcohol and Related Conditions III. *JAMA Psychiatry*, 72(8), 757-766.
- Grant, B. F., Stinson, F. S., Dawson, D. A., Chou, P., Dufour, M. C., & Compton, W. (2004). Prevalence and co-occurrence of substance use disorders and independent mood and anxiety disorders: results from the national epidemiologic survey on alcohol and related conditions. *Arch. Gen. Psychiatry*, *61*, 807-816.
- Hasin, D. S., Goodwin, R. D., Stinson, F. S., & Grant, B. F. (2005). Epidemiology of major depressive disorders: results from the national epidemiologic survey on alcohol and related conditions. *Arch. Gen. Psychiatry*, 62, 1097-1106.
- Henriksson, M. M., Aro, H. M., Marttunen, M. J., Heikkinen, M. E., Isometsa, E. T., Kuoppasalmi, K. I., & Lonnqvist, J. K. (1993). Mental disorders and comorbidity in suicide. *Am J Psychiatry*, *150*, 935-940.
- Hjorthoj, C., Ostergaard, M., Benros, M., Toftdahl, N., Erlangsen, A., Andersen, J., & Nordentoft, M. (2015). Association between alcohol and substance use disorders and all cause and cause-specific mortalility in Schizophrenia, bipolar disorder and unipolar depression: a nationwide, prospective, register-based study. *Lancet Psychiatry*, 2, 801-808.
- Holder, H., & Blose, J. (1991). A comparison of occupational and non-occupational disability payments and work absences for alcoholics and nonalcoholics. *Journal of Ocupational Medicine*, *33*, 453-457.

- Jane-LIopis, E., & Matytsina, I. (2006). Mental health and alcohol, drugs and tobacco: a review of the comorbidity between mental disorders and the use of alcohol and illicit drugs. *Drug Alcohol Rev.*, 25, 515-536.
- Kennedy, B., Lin, Y., & Schwab, J. (2002). Work, social and family disabilities of subjects with anxiety and depression. *South Med J*, 95, 1424-1427.
- Kessler, R. (2004). The epidemiology of dual diagnosis. *Biol. Psychiatry*, 56, 730-737.
- Kessler, R. C. (1995). Epidemiology of Psychiatric comorbidity. In M. Tsuang, M. Tohen, & G. Zahner (Eds.), *Textbook in Psychiatric Epidemiology* (p. 186). New York: Wiley and Sons.
- Kessler, R. C., Foster, C., Saunders, W., & Stagg, P. (1995). The social consequences of psychiatric disorders, I: the effect of educational attainment. *Am J Psychiatry*, 1026-1032, 152.
- Kessler, R. C., Nelson, C. B., McGonagle, K. A., Edlund, M. J., Frank, R. G., & Leaf, P. J. (1996). The epidemiology of co-occurring addictive and mental disorders: Implications for prevention and service utilization. *Am J Orthopsychiatry*, 66, 17-31.
- Lev-Ran, S., Le Foll, B., McKenzie, K., George, T. P., & Rehm, J. (2013). Cannabis use and cannabis use disorders among individuals with mental illness. *Comprehensive Psychiatry*, 54(6), 589-598.
- Lim, S. S., Vos, T., Flaxman, A. D., Danaei, G., Shibuya, K., & Adair-Rohani, H. (2012). A comparative risk assessment of burden of disease and injury attributable to 67 risk factors and risk factor clusters in 21 regions, 1990-2010: a systematic analysis for the Global Burden of Disease Study 2010. *Lancet*, 380, 2224-60.
- Mann, J. J., & Malone, K. M. (1997). Cerebrospinal fluid amines and higher-lethality suicide attempts in depressed inpatients. *Biological Psychiatry*, 41, 162-171.
- Mann, J. J., Brent, D. A., & Arango, V. (2001). The neurobiology and gentics of suicide and attempted suicide: focus on the serotonergic system. *Neuropsychopharmacology*, 24, 467-477.
- Mann, J. J., Waternaux, C., Haas, G. L., & Malone, K. M. (1999). Toward a clinical model of suicidal behavior in psychaitric patients. *America Journal of Psychiatry*, 156, 181-189.
- Mathews, R. R., Hall, W. D., & Gartner, C. E. (2011). Depression and psychological distress in tobacco smokers and people with cannabis dependence in the National Survey of Mental Health and Wellbeing. *Medical Journal of Australia*, 195, S12-S15.
- Merikangas, K. R., Mehta, R. L., Molnar, B. E., Walters, E. E., Swendsen, J. D., Aguilar-Gaziola, S., . . . Wittchen, H.-U. (1998). Comorbidity of substance use disoders with mood and anxiety disorders: results of the International Consortium in Psychiatric Epidemiology. *Addict Behav.*, 23, 893-907.

- Miller, M., Borges, G., Orozco, R., Mukamal, K. J., Rimm, E. B., Benjet, C., & Medina-Mora, M. E. (2011). Exposure to alcohol, drugs and tobacco and the risk of subsequent suicidality: findings from the Mexican Adolescent Mental Health Survey. *Drug Alcohol Depend*, 113, 110-117.
- Nock, M. K., Borges, G., Bromet, E., Cha, C. B., Kessler, R. C., & Lee, S. (2008). Suicide and suicidal behavior. *Epidemiol. Rev.*, 30, 133-154.
- Olfson, M., Fireman, B., Weissman, M., Leon, A. C., Sheehan, D. V., & Kathol, R. (1997). Mental disorders and disability among patients in a primary care group practice. *The American Journal of Psychiatry*, *154*, 1734-1740.
- Pearson, C., Janz, T., & Ali, J. (2013). *Mental and substance use disorders in Canada*. Retrieved August 04, 2015, from http://www.statcan.gc.ca/pub/82-624-x/2013001/article/11855-eng.pdf
- Petronis, K. R., Samuel, J. F., Mosckicki, E. K., & Anthony, J. C. (1990). An epidemiologic investigation of potential risk factors for suicide attempts. *Soc. Psychiatry Psychiatr . Epidemiol*, 25, 193-199.
- RachBeisel, J., Scott, J., & Dixon, L. (1999). Co-occurring severe mental illness and substance use disorders: a review of recent research. *Psychiatr Serv*, *50*, 1427-34.
- Rudd, M. D., Dahm, P., & Rajab, M. H. (1993). Diagnostic comorbidity in persons with suicidal ideation and behavior. *Am J Psychiatry*, 150, 928-934.
- Saatcioglu, O., Yapici, A., & Cakmak, D. (2008). Quality of life, depression and anxiety in alcohol dependence. *Drug and Alcohol Review*, 27, 83-90.
- Saudou, F., Amara, D. A., Dierich, A., LeMeur, M., Ramboz, S., Segu, L., . . . Hen, R. (1994). Enhanced aggressive behavior in micelacking 5-HT1B receptor. *Science*, 265, 1875-1878.
- Schneider, B. (2009). Substance use disorders and risk for completed suicide. *Arch Suicide Res*, 13(4), 303-16.
- Shalit, N., Shoval, G., Shlosberg, D., Feingold, D., & Lev-Ran, S. (2016). The association between cannabis use and suicidality among men and womaen: a population-based longitudinal study. *J. Affect. Disord.*, 205, 216-224.
- Sher, L., Stanley, B. H., Harkavy-Friedman, J., Carballo, J. J., Arendt, M., Brent, D. A., . . . Oquendo, M. A. (2008). Depressed patients with co-occurring alcohol use disorders: a unique patient population. *J. Clin. Psychiatry*, 69, 907-915.
- Shi, Y. (2014). At high risk and want to quit: Marijauna use among adults with depression or serious psychological distress. *Addictive Behaviors*, *39*, 761-767.
- Statistics Canada. (2014). *Canadian Community Health Survey, 2012: Mental Health Component*. Retrieved November 11, 2017, from http://odesi1.scholarsportal.info/webview/velocity?mode=download&analysismode=regr

- ession&regMod=corr&study=http%3A%2F%2F142.150.190.11%3A80%2Fobj%2FfStudy%2Fcchs-82M0013-E-2012-mental-health
- Statistics Canada. (2014, November 30). *Canadian Community Health Survey, 2012: Mental Health Component*. Retrieved November 11, 2017, from http://odesi1.scholarsportal.info/webview/velocity?mode=download&analysismode=regression&regMod=corr&study=http%3A%2F%2F142.150.190.11%3A80%2Fobj%2FfStudy%2Fcchs-82M0013-E-2012-mental-health
- Statistics Canada. (2017a). *Canadian Tobacco*, *Alcohol and Drugs Survey: 2015 Summary*. Retrieved January 28, 2018, from https://www.canada.ca/en/health-canada/services/canadian-tobacco-alcohol-drugs-survey/2015-summary.html
- Statistics Canada. (2017b). *The Research Data Centres (RDC) Program*. Retrieved April 11, 2018, from https://www.statcan.gc.ca/eng/rdc/index
- Stewart, W., Ricci, J., Chee, E., Hahn, S., & Morganstein, D. (2003). Cost of lost productive work time among US workers with depression. *JAMA*, 289, 3135-3144.
- Tharoor, H., NarasimhanaSharma, P. S., & Chauhan, A. (2007). Disability and quality of life in euthymic patients with bipolar affective or recurrent depressive disorder. *Ger J Psychiatry*, 10, 111 116.
- Thomas, S. P., Nisha, A., & Varghese, P. J. (2016). Disability and quality of life of subjects with bipolar affectivedisorder in remission. *Indian J Psychol Med*, *38*, 336-340.
- United Nations Office on Drugs and Crime. (2015). *World Drug Report 2015*. New York: United Nations publication.
- Üstün, T. B., Chatterji, S., Kostanjsek, N., Rehm, J., Kennedy, C., Epping-Jordan, J., . . . WHO/NIH-Joint-Project. (2010). Developing the World Health organization Disability Assessment Schedule 2.0. *Bulletin of the World Health Organization*, 88, 815-823.
- Volkow, N. D., Baler, R. D., Compton, W. M., & Weiss, S. R. (2014). Adverse health effects of marijuana use. *N Engl J Med*, *370*(23), 2219-2227.
- Waller, S. J., Lyons, J. S., & Costantini-Ferrando, M. F. (1999). Imapet of comorbid affective and alcohol use disorders on suicidal ideation and attempts. *J Clin Psychol*, *55*, 585-595.
- Westman, J., Wahlbeck, K., Laursen, T. M., Gissler, M., Nordentoft, M., Hailgren, J., . . . Osby, U. (2015). Mortality and life expenctancy of people with alcohol use disorder in Denmark, Finland and Sweden. *Acta Psychiatry Scand*, *131*, 297-306.
- Wilk, J., West, J. C., Rae, D. S., & Regier, D. A. (2006). Realtionship of comorbid substance and alcohol use disorders to disability among patients in routine psychiatric paractice. *Am J on Addictions*, 15, 180-185.
- Willis, A. G., Willis, G. B., Male, A., Henderson, M., & Manderscheid, R. W. (1998). Mental illness and disability in the US adult household population. In R. W. Menderscheid, & M.

- J. Henderson (Eds.), *Mental Health United States. Center for Mental Health Services* (p. 118). Washington US: Center for Mental Services, DHHS Pub No. (SMA) 99-3285.
- Wong, S. S., Zhou, B., Goebert, D. A., & Hishinuma, E. S. (2013). The risk of adolescent suicide across patterns of drug use: a national representative stdy of high school students in the United States from 1999 to 2009. *Soc. Psychiatry Psychiatr. Epidemiol*, 48, 1611-1620.
- World Health Organization. (2011). *The global status report on alcohol and health 2011*. Geneva, Switzerland: World Health Organization. Retrieved November 2, 2017, from http://www.who.int/substance\_abuse/publications/global\_alcohol\_report/msbgsruprofiles .pdf?ua=1
- World Health Organization. (2014a). *Global status report on alcohol and health 2014*. Retrieved January 31, 2018, from http://apps.who.int/iris/bitstream/10665/112736/1/9789240692763\_eng.pdf
- World Health Organization. (2014b). *Preventing suicide: a global imperative*. Geneva, Switzerland: World Health Oragnization.
- World Health Organization. (2016). WHO Disability Assessment Schedule 2.0 (WHODAS 2.0). Geneva, Switzerland: WHO.
- World Health Organization. (2018). *Substance abuse*. Retrieved April 28, 2018, from //www.who.int/topics/substance\_abuse/en/
- Wright, S., & Metts, J. (2016). Recreational cannabinoid use: The hazard behind the "high". *J Fam Pract*, 65(11), 770-779.

# Appendix A. Missing values analysis

Table A.1 Summary of missing values

Variables	Observed	Missing	Imputed	Total
Marital status	25,045	68	68	25113
Educational status	25,002	111	111	25113
Race	25,012	101	101	25113
Income	25,099	14	14	25113
12-month CUD	24,910	203	203	25113
Lifetime CUD	24,905	208	208	25113
12-month DUD	24,833	280	280	25113
Lifetime DUD	24,828	285	285	25113
12-month AUD	24,737	376	376	25113
Lifetime AUD	24,719	394	394	25113
12-month MDE	24,954	159	159	25113
Lifetime MDE	24,951	162	162	25113
12-month suicide ideation	25038	75	75	25113
Lifetime suicide ideation	25040	73	73	25113
WHO disability assessment score	24974	319	319	25113
Childhood maltreatment	22562	2551	2551	25113
Smoking status	25,097	16	16	25113
Family history of mental illness	24,832	281	281	25113
Personal history of mental illness	24,373	740	740	25113
History chronic condition	25086	27	27	25113

 $CUD\mbox{-} cannabis \ us \ disorder; \ AUD\mbox{-} alcohol \ use \ disorder; \ DUD\mbox{-} other \ drugs \ (excluding \ cannabis) \ use \ disorder; \ MDE\mbox{-} major \ depressive \ episode; \ WHO\mbox{-} World \ health \ Organization$ 

# Test for Missing Completely At Random (MCAR)

Little's MCAR test: Prob > chi-square = 0.0000

Data is not MCAR.

Table A.2 Association of predictor variables and missingness in 12-month suicide ideation

Variables	Chi square p-value
Province of residence	0.10
Age	0.55
Sex	0.46
Marital status	0.36
Educational status	0.05
Race	0.58
Income	0.003
12-month CUD	0.33
Lifetime CUD	0.08
12-month DUD	0.48
Lifetime DUD	0.27
12-month AUD	0.15
Lifetime AUD	0.001
12-month MDE	0.96
Lifetime MDE	0.67
Smoking status	0.47
Childhood maltreatment	0.31
Family history of mental illness	<0.0001
Personal history of mental illness	0.95
History of a chronic condition	0.07

CUD- cannabis us disorder; AUD- alcohol use disorder; DUD – other drugs (excluding cannabis) use disorder;

MDE – major depressive episode

Table A.3 Association of predictor variables and missingness in WHO disability assessment score

Variables	Chi square p-value
Province of residence	0.20
Age	<0.0001
Sex	<0.0001
Marital status	<0.0001
Educational status	<0.0001
Race	0.82
Income	<0.0001
Body mass index	0.76
12-month CUD	0.04
Lifetime CUD	0.52
12-month DUD	0.43
Lifetime DUD	0.41
12-month AUD	0.09
Lifetime AUD	0.05
12-month MDE	<0.0001
Lifetime MDE	0.04
Smoking status	0.08
Childhood maltreatment	0.16
Family history of mental illness	<0.0001
Personal history of mental illness	0.63
Has a chronic condition	<0.0001

WHO- World Health Organization; CUD- cannabis us disorder; AUD- alcohol use disorder; DUD – other drugs (excluding cannabis) use disorder; MDE – major depressive episode

# CHAPTER 5. SUBSTANCE USE DISORDER, OVERWEIGHT/OBESITY AND CO-MORBID MAJOR DEPRESSION

### 5.1 Introduction

Obesity/overweight and substance use disorders (SUDs) are major risk factors in the global burden of disease (Pasch, Velazquez, Cance, Moe, & Lytle, 2012). They are significant public health problems associated with increased health risks, morbidity, mortality, medical costs and reduced life expectancy (Bertakis & Azari, 2005; McGinnis & Foege, 1999; Must, et al., 1999; N'Goran, et al., 2015). Psychiatric disorders also contribute immensely to global disease burden (Kessler, Chiu, Delmer, Merikangas, & Walters, 2005; Greenberg, et al., 1999), and frequently co-occur with both obesity (Simon, et al., 2006) and substance use disorders (Kessler, Chiu, Delmer, Merikangas, & Walters, 2005; Grant, et al., 2004; Hasin, Goodwin, Stinson, & Grant, 2005) with major depression having an increased likelihood for this association. Despite this comorbidity with psychiatric disorders, an inverse relationship is said to exist between obesity and SUD (Gruchow, Sobocinski, Barboriak, & Scheller, 1985; Lahti-Koski, Pietinen, Heliovaara, & Vartiainen, 2002; Liu, Serdula, Williamson, Mokdad, & Byers, 1994; Kleiner, et al., 2004; Gearhardt & Corbin, 2009; Warren, Frost-Pineda, & Gold, 2005; Pickering, et al., 2011).

Several mechanisms have been suggested to explain the association between body mass index (BMI) and substance use. One mechanism is the 'coping model'. Here, it is suggested that to cope with the negative social and emotional consequences of their excess weight, individuals problematically use substances (Pasch, Velazquez, Cance, Moe, & Lytle, 2012). Those who are overweight/obese may also use substances as a weight control strategy in the 'weight control model' (Pasch, Velazquez, Cance, Moe, & Lytle, 2012). In another mechanism, some substances may increase the risk of future weight gain especially alcohol and cannabis, in the 'weight gain model' (Pasch, Velazquez, Cance, Moe, & Lytle, 2012). Alcohol may affect the energy balance and cannabis has been linked to increased appetite and decreased inhibitions. This can lead to increased calorie intake and dulling of the incentive to physical activity (Pasch, Velazquez, Cance, Moe, & Lytle, 2012). Finally, it is suggested that food intake and substance use both

compete for the same neural reward sites in the brain and as such, a higher BMI is most likely to be associated with lower substance use (Blüml, et al., 2012).

Some literature support the hypothesis that common neural substrates underlie both food and illicit drug consumption (Kalivas & Volkow, 2005; Trinko, Sears, Guarnieri, & DiLeone, 2007; Volkow, Wang, Fowler, & Telang, 2008; Volkow & Wise, 2005). The hypothesized neurobiological pathways responsible for the regulation of food intake and substance use are the mesolimbic and mesocortical dopaminergic reward-motivation circuits and endogenous opioid systems (Volkow & Wise, 2005; Trinko, Sears, Guarnieri, & DiLeone, 2007; Wang, Volkow, Thanos, & Fowler, 2004; Di Chiara & Imperato, 1988; MacDonald, Billington, & Levine, 2004). A disorder in the reward homeostasis and/or a deficit in the neural reward circuits are thought to be the mechanisms through which obesity and substance use disorder occur (Johnson & Kenny, 2010). Evidence from neuro-functional imaging studies showed low levels of dopamine D2 in drug-addicted subjects (Volkow, Fowler, & Wang, 2004) and in obese patients with an inverse relationship between BMI and dopamine D2 receptor levels (Wang, et al., 2001). In addition, genome scan studies reported that different consumption phenotypes, that is food or drug abuse, have common genetic determinants (Ehlers & Wilhelmsen, 2007).

Several large epidemiological studies show the inverse relationship between substance use and BMI (Gearhardt & Corbin, 2009; Kleiner, et al., 2004; Duncan, et al., 2009; Breslow & Smothers, 2005; Blüml, et al., 2012) but these results are not unanimous as other studies could not find this inverse association (Arif & Rohrer, 2005; Barry & Petry, 2009; Pickering, Grant, Chou, & Compton, 2007; Petry, Barry, & Pietrzak, 2008; McLaren, Beck, Patten, Fick, & Adair, 2008). However, most of these studies were cross-sectional and lack the ability to determine causality since cross-sectional study designs do not have the temporality criterion; an important determinant of causality (Hill A. B., 1965). Even though some studies found no association (Mather, Cox, Enns, & Sareen, 2009; Petry, Barry, & Pietrzak, 2008) or a positive relationship (McLaren, Beck, Patten, Fick, & Adair, 2008) between obesity and SUD, in their longitudinal study, Pickering et al., (2011) found that persons who were overweight or obese had a reduced likelihood of having alcohol or SUDs after 3 years. Thus, with the excess consumption of one substance (e.g., drug abuse), the reward system is activated and the desire for and use of the other substance (e.g., food) may be blocked or reduced (Gearhardt, Harrison, & McKee, 2012).

Few studies have been done to examine the association between obesity and substance use with underlying major depression and none in Canada. Studying the association between obesity and SUD with depression is important since depression may encourage the excessive consumption of food and addictive substances (Gearhardt, Harrison, & McKee, 2012). Major depression may increase the likelihood of either obesity or SUDs, but does it alter the relationship between obesity and SUDs? This forms the basis for the hypothesis, that major depression could alter the inverse relationship between obesity and SUDs.

# 5.2 Objective

This study was aimed to examine the associations between substance use disorders and overweight/obesity, and the effect major depression has on this relationship.

### 5.3 Methods

# 5.3.1 Subjects

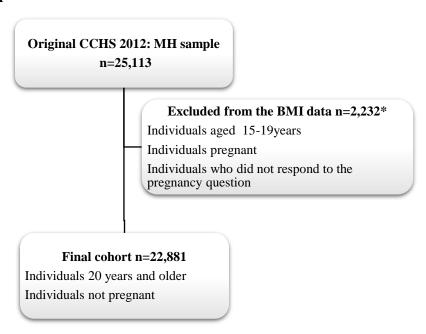
Data for these analyses came from the Canadian Community Health Survey (CCHS), 2012: Mental Health Component (CCHS 2012: MH) (Statistics Canada, 2014). Briefly, it is a cross sectional survey of persons aged 15 years or more and resident in one of the ten Canadian provinces. Criteria for exclusion from the survey were living in certain remote areas, institutions, and reserves. In addition, full-time members of the Canadian Forces were not surveyed. These excluded populations make an estimated 3% of the target national population (Statistics Canada, 2014). The CCHS 2012: MH is a comprehensive look at mental health with respect to who is affected by specific mental health disorders, positive mental health, access to and utilization of formal and informal mental health services and support; as well as individual functionality, regardless of the presence of a mental health problem (Statistics Canada, 2014). The data was collected by Statistics Canada between January and December of 2012, (N = 25,113) with a response rate of 86.3%.

The current analysis was conducted for the cohort of individuals who met the inclusion criteria for deriving Body Mass Index (BMI) in the data, N= 22,881 (Figure 5-1). Inclusion criteria for BMI in the data was adult respondents aged 20 and over and not pregnant. Female respondents who were between ages 18 to 49 years and were pregnant or did not respond to the

pregnancy question were excluded from the BMI data. In addition, the BMI data was suppressed for individuals 15-19year old since BMI classification for less than 18 is different from adults (Statistics Canada, 2014).

This secondary analysis of the CCHS 2012: MH dataset was done using the Public Use Microdata Files (PUMF). Unlike the confidential microdata files (Master data files) which are accessible through Research Data Centres only, the PUMF is manipulated by aggregating, capping, or completely erasing variables that are considered personal identifiers to allow for accessibility through University libraries while maintaining confidentiality (Statistics Canada, 2017).

Figure 5-1. Cohort sample derivation



<sup>\*</sup>Excluded from the analysis

# 5.3.2 Major Depression

Unipolar Major Depressive Episode (MDE) was defined using the World Mental Health version of the Composite International Diagnostic Interview (WMH-CIDI) algorithm derived from the Diagnostic and Statistical Manual of Mental Disorders IV (DSM IV). This analysis was based on both the 12-month and lifetime MDE (Statistics Canada, 2014).

## **5.3.3** Substance Use Disorder (SUD)

The WMH-CIDI algorithms derived from DSM IV were used to define substance abuse or dependence for alcohol (alcohol use disorder -AUD), cannabis (cannabis use disorder – CUD) and other drugs excluding cannabis (drugs use disorder- DUD) in the data (Statistics Canada 2014). This analysis was based on symptoms of abuse or dependence reported in the last 12-months and lifetime (Statistics Canada, 2014).

## 5.3.4 Body Mass Index (BMI)

Body Mass Index was derived from self-reported weight and height in the survey data and was classified as: underweight (<18.5), normal weight (18.5 - 24.9), over-weight (25.0 - 29.9) and obese (>=30.0) for adults 20years and over using the international standard (Statistics Canada, 2014). Female respondents aged 18 to 49 who were pregnant or did not answer the pregnancy question were excluded from the BMI data (Statistics Canada, 2014).

#### 5.3.5 Other measures

Demographic information was obtained for: age, sex, gender, marital status, (married, common-law, widowed, divorced or separated, single), highest level of education (less than secondary education, secondary education graduate, some post secondary education, post secondary education graduate), total household income in Canadian dollars (no income or <20,000, 20,000-39,999, 40,000-59,999, 60,000-79,999, 80,000 or more), race (white, non-white), smoking status, personal and family history of mental health disorder.

# **5.3.6** Statistical Analyses

First, by merging each SUD (alcohol, cannabis, other drugs) variable and MDE, a new variable, comorbid SUD with MDE was created. For each SUD, the new variable created had four levels – no diagnosis (neither SUD nor MDE), single diagnosis of SUD (AUD or CUD or DUD), single diagnosis of MDE and comorbid diagnosis of SUD with MDE. Second, participants were described according to the BMI category. Third, analyses to examine the sociodemographic and other risk factors of BMI was done. The main associations between major depression, SUDs (alcohol, cannabis only and other drugs excluding cannabis) on BMI category were also done. Then, the comorbid associations, that is, SUDs with MDE on BMI category

were assessed. These associations were assessed using multinomial logistic regression models in STATA version 14 after a failed proportional odds assumption test (the Brant test). In these analyses, individuals with normal weight BMI category were the reference category.

Missing values were assessed using MCAR test on Stata 14 to determine if data was missing completely at random (MCAR) and a justification for a complete case analysis. Data was not MCAR (Appendix 1). Multiple imputations using chained equations was then carried out following significant Chi Square associations between the independent variables and the missingness in the outcome variable (BMI) (Appendix 1). Generalized Hosmer–Lemeshow goodness of fit was used to fit the outcome models and imputation models prior to imputation. After estimation with the imputed data, the models were tested for equal fraction-missing-information to check that the between-imputation and within-imputation variances were proportional. The complex sampling method of the data was accounted for by using the sampling weights provided by Statistics Canada on the survey (svy) command in Stata.

Four models (AUD, CUD, DUD and MDE) were assessed for the main associations with BMI while three models (alcohol and depression, cannabis and depression, other drugs excluding cannabis and depression) were examined for the comorbid associations between SUD and MDE on BMI. Using a stepwise multinomial logistic regression analysis with backward elimination of covariates, multivariate models were built with the addition of sociodemographic factors and other risk factors as covariates. Since the multinomial models of multiply data did not allow pairwise comparison post hoc analyses, comparisons of different levels of the comorbid variable were generated by changing the reference category. The relative risk ratios (RRR) of the risk factors of BMI, the main associations and comorbid models were reported. Confounding was assessed for variables eliminated from the multivariate models and re-entered into the models if present. Since the focus of the analysis was to understand the main effects and the differences between isolated substance use disorders, major depression and the comorbidities on the risk of overweight/obesity, biologically plausible interaction terms were not assessed.

# **5.4 Results**

# **5.4.1** Participant characteristics

Table 5-1 below shows the participants sociodemographic distributions in relation to their BMI status. About a fifth of the population was obese while a third was overweight. Obese participants were more likely to be middle-aged, more likely to be married, more likely to be a post-secondary graduate and white.

Table 5-1. CCHS 2012: MH participants characteristics by BMI

	Underweight % (95%CI)	Normal weight	Overweight	Obese	Total
	(95%C1)	% (95%CI)	% (95%CI)	% (95%CI)	% (95%CI)
Age					
20 to 24 years	0.5 (0.3-0.6)	5.3 (4.8-5.7)	1.6 (1.4-1.9)	1.0 (0.8-1.1)	8.3 (7.8-8.9)
25 to 44 years	0.9 (0.7-1.1)	17.1 (16.1-18.0)	11.2 (10.4-12.0)	6.3 (5.8-6.9)	35.5 (34.3-36.6)
45 to 64 years	0.5 (0.4-0.6)	14.7 (13.8-15.7)	13.8 (13.0-14.6)	8.6 (7.9-9.3)	37.5 (36.4-38.7)
65 years and above	0.4 (0.3-0.6)	7.6 (7.1-8.0)	7.0 (6.6-7.5)	3.7 (3.3-4.0)	18.7 (18.0-19.4)
Sex					
Male	0.7 (0.5-0.8)	19.5 (18.5-20.5)	19.9 (19.1-20.9)	10.1 (9.4-10.8)	50.2 (49.0-51.4)
Female	1.6 (1.4-1.9)	25.1 (24.1-26.2)	13.6 (12.4-14.4)	9.4 (8.7-10.1)	49.8 (48.6-51.0)
Marital status					
Married	0.8 (0.6-0.9)	22.2 (21.2-23.2)	19.4 (18.5-20.3)	11.3 (10.6-12.1)	53.7 (52.5-54.8)
Common law	0.3 (0.2-0.5)	5.4 (5.0-6.0)	3.7 (3.2-4.2)	2.2 (1.9-2.5)	11.6 (10.9-12.4)
Widowed	0.2 (0.1-0.4)	2.2 (2.0-2.4)	1.6 (1.5-1.8)	1.2 (1.0-1.4)	5.2 (4.9-5.6)
Divorced/Separated	0.2 (0.1-0.3)	3.9 (3.4-4.5)	3.3 (2.9-3.8)	1.4 (1.2-1.6)	8.8 (8.1-9.6)
Single	0.8 (0.6-1.0)	10.9-10.2-11.7)	5.4 (5.1-6.1)	3.5 (3.1-3.9)	20.7 (19.8-21.7)
Highest level of education					
< secondary	0.4 (0.3-0.5)	5.5 (5.0-6.1)	5.1 (4.7-5.6)	3.6 (3.3-4.1)	14.6 (13.8-15.4)
Secondary grad	0.4 (0.3-0.6)	6.3 (5.8-6.8)	5.6 (5.1-6.1)	3.3 (2.9-3.8)	15.6 (14.8-16.4)
Some post sec	0.2 (0.1-0.3)	2.8 (2.4-3.2)	1.8 (1.5-2.2)	1.2 (1.0-1.5)	6.0 (5.5-6.6)
Post-secondary grad	1.3 (1.1-1.5)	30.1 (29.0-31.2)	21.1 (20.2-22.1)	11.4 (10.7-12.1)	63.9 (62.7-65.0)
Race					
White	1.5 (1.3-1.7)	32.7 (31.6-33.8)	26.6 (25.7-27.7)	17.0 (16.2-17.9)	77.8 (76.7-78.8)
Non-white	0.8 (0.6-1.0)	11.9 (11.0-12.8)	7.0 (6.3-7.7)	2.6 (2.3-3.0)	22.2 (21.2-23.3)
Total household income					
<\$20,000 or no income	0.2 (0.1-0.3)	2.1 (1.8-2.5)	1.3 (1.1-1.5)	0.8 (0.7-1.0)	4.5 (4.1-4.9)
\$20,000-39,999	0.4 (0.3-0.5)	5.4 (5.0-5.9)	4.1 (3.7-4.5)	2.5 (2.2-2.8)	12.3 (11.7-13.0)
\$40,000-59,999	0.6 (0.5-0.8)	8.3 (7.7-9.0)	5.9 (5.4-6.5)	3.6 (3.3-4.0)	18.4 (17.6-19.3)
\$60,000-79,999	0.4 (0.3-0.5)	7.8 (7.2-8.5)	5.9 (5.4-6.4)	3.5 (3.1-4.0)	17.6 (16.7-18.5)
\$80,000 or more	0.7 (0.6-0.9)	21.0 (20.0-22.1)	16.4 (15.6-17.4)	9.0 (8.4-9.8)	47.2 (46.0-48.4)

Type of smoker					
Daily	0.6 (0.5-0.8)	7.4 (6.9-8.0)	5.4 (4.8-6.0)	3.1 (2.7-3.5)	16.4 (15.6-17.3)
Occasionally	0.1 (0.06-0.2)	2.8 (2.3-3.3)	1.8 (1.5-2.2)	0.8 (0.7-1.0)	5.5 (4.9-6.2)
Not at all	0.6 (1.4-1.9)	34.4 (33.3-35.6)	26.4 (25.4-27.4)	15.7 (14.9-16.5)	78.1 (77.1-79.1)
History of mental health disorder					
Yes	0.7 (0.6-0.9)	14.2 (13.4-15.0)	12.0 (11.3-12.7)	7.4 (6.9-8.0)	34.2 (33.2-35.3)
No	1.5 (1.3-1.8)	30.4 (29.2-31.5)	21.7 (20.7-22.7)	12.2 (11.4-13.0)	65.8 (64.7-66.8)
Family history of mental health disorder					
Yes	0.8 (0.7-0.9)	17.1 (16.2-18.1)	12.7 (12.0-13.4)	8.4 (7.8-9.0)	39.0 (37.8-40.1)
No	1.5 (1.3-1.8)	27.4 (26.3-28.5)	21.0 (20.0-22.0)	11.2 (10.5-11.9)	61.0 (60.0-62.2)
All participants	2.3 (2.0-2.6)	44.6 (43.4-45.8)	33.6 (32.5-34.7)	19.5 (18.6-20.4)	1

CCHS 2012:MH - Canadian Community Health Survey (CCHS), 2012: Mental Health Component

<sup>&</sup>lt; Secondary-less than secondary education; Secondary grad-secondary education graduate; Some post sec - some post secondary education; Post-secondary grad - post secondary education graduate

Table 5-2. CCHS 2012: MH participants distribution of DSM-IV diagnoses by BMI categories

		Underweight (95% CI)	Normal weight % (95% CI)	Overweight % (95% CI)	Obesity % (95% CI)	Total % (95% CI)
	<sup>a</sup> Alcohol use disorders					
	12month	0.05 (0.03-0.1)	1.3 (1.1-1.6)	1.0 (0.8-1.3)	0.5 (0.3-0.8)	2.9 (2.5-3.3)
	Lifetime	0.3 (0.25-0.5)	7.4 (6.9-7.9)	7.3 (6.7-7.9)	4.1 (3.7-4.5)	19.1 (18.3-20.0)
	<sup>b</sup> Cannabis use disorders					
	12month	0.06 (0.03-0.1)	0.5 (0.4-0.7)	0.3 (0.2-0.4)	0.1 (0.07-0.2)	1.0 (0.8-1.2)
	Lifetime	0.2 (0.1-0.3)	3.1 (2.7-3.6)	2.2 (1.9-2.5)	1.3 (1.1-1.6)	6.8 (6.3-7.4)
	<sup>c</sup> Other drugs (excluding cannabis) use disorders					
	12month	0.001 (0.0005-0.0011)	0.4 (0.3-0.5)	0.1 (0.07-0.2)	0.2 (0.1-0.3)	0.6 (0.5-0.8)
	Lifetime	0.1 (0.06-0.2)	1.7 (1.5-2.0)	1.4 (1.2-1.7)	0.9 (0.7-1.2)	4.1 (3.7-4.6)
	<sup>d</sup> Major depression					
	12month	0.14 (0.1-0.2)	2.2 (1.9-2.5)	1.3 (1.1-1.5)	1.0 (0.9-1.2)	4.6 (4.2-5.1)
	Lifetime	0.3 (0.2-0.4)	5.0 (4.5-5.5)	3.7 (3.3-4.1)	2.6 (2.3-3.0)	11.6 (10.9-12.3)
9	Alcohol use disorder and major depression					
96	12month	0.009 (0.003-0.02)	0.2 (0.17-0.4)	0.1 (0.05-0.2)	0.1 (0.05-0.2)	0.5 (0.3-0.6)
	Lifetime	0.1 (0.05-0.2)	1.4 (1.2-1.6)	1.2 (1.0-1.4)	0.7 (0.6-0.9)	3.4 (3.1-3.8)
	Cannabis use disorder and major depression					
	12month	0.002 (0.0003-0.003)	0.2 (0.09-0.3)	0.01 (0.004-0.03)	0.05 (0.02-0.2)	0.2 (0.1-0.4)
	Lifetime	0.04 (0.008-0.2)	0.7 (0.5-0.8)	0.5 (0.4-0.7)	0.4 (0.3-0.6)	1.7 (1.4-2.0)
	Other drugs use disorder & major depression					
	12month	0.003 (0.0001-0.004)	0.1 (0.09-0.2)	0.03 (0.01-0.06)	0.1 (0.05-0.2)	0.3 (0.2-0.4)
	Lifetime	0.02 (0.006-0.04)	0.5 (0.4-0.7)	0.4 (0.3-0.5)	0.4 (0.3-0.5)	1.3 (1.1-1.6)

<sup>&</sup>lt;sup>a</sup>Alcohol use disorders is defined DSM-IV Alcohol Abuse /or Dependence diagnoses (past 12months and lifetime).

<sup>&</sup>lt;sup>b</sup>Cannabis use disorders is defined DSM-IV Cannabis Abuse /or Dependence diagnoses (past 12months and lifetime).

<sup>&</sup>lt;sup>c</sup>Drug use disorders is defined as DSM-IV diagnoses of drug abuse/or dependence diagnoses on opiates, sedatives, tranquilizers, amphetamines hallucinogens, heroin, cocaine, inhalants, and/or other drugs except cannabis (past 12months and lifetime)

<sup>&</sup>lt;sup>d</sup>Major Depression is defined DSM-IV diagnosis of major depressive episode (past 12 months or lifetime).

Table 5-2 shows the distribution of DSM-IV diagnoses by BMI categories. Participants were more likely to have major depression and alcohol use disorders. Lifetime AUD and MDE were found in 19.1% and 11.5% of individuals respectively while lifetime concurrent AUD and MDE was found in 3.4% of the population.

The associated risk of being overweight and obese was significantly higher across the age groups compared to the youngest age group (Table 5-3). Compared to single participants, individuals that were married, divorced or separated had increased risk of being overweight. A history of mental health disorder was shown to increase the risk of overweight and obesity. Participants had reduced risk of overweight or obesity if they were females, had higher level of education and were daily smokers. In contrast, being female or a daily smoker increased the risk of being underweight among the participants.

Table 5-3. Participants sociodemographic factors and the risk of overweight/obesity

	Crude RRR (95%	6CI)		<sup>a</sup> Adjusted RRR (95%CI)			
	Underweight vs normal weight	Overweight vs normal weight	Obese vs normal weight	Underweight vs normal weight	Overweight vs normal weight	Obese vs normal weight	Statistic (p- value)
Age							< 0.0001
20 to 24 years	1	1	1	1	1	1	
25 to 44 years	<b>0.62</b> (0.43– 0.89)*	<b>2.09</b> (1.73-2.58)**	<b>2.01</b> (1.61-2.53)**	0.81 (0.51-1.28)	<b>1.99</b> (1.61-2.47)**	<b>2.18</b> (1.68-2.83)**	
45 to 64 years	0.39 (0.25-0.60)**	<b>2.96</b> (2.45-3.58)**	<b>3.13</b> (2.50-3.92)**	<b>0.57</b> (0.33-0.97)*	<b>2.58</b> (2.06-3.23)**	<b>2.92</b> (2.24-3.80)**	
65 years and above	0.69 (0.46-1.01)	<b>2.95</b> (2.45-3.54)**	<b>2.62</b> (2.09-3.29)**	0.88 (0.53-1.49)	<b>2.46</b> (1.94-3.13)**	<b>1.96</b> (1.47-2.30)**	
Sex							
Male	1	1	1	1	1	1	
Female	<b>1.91</b> (1.40-2.61)**	<b>0.53</b> (0.48-0.60)**	<b>0.73</b> (0.64-0.82)**	<b>2.00</b> (1.46-2.73)**	<b>0.51</b> (0.46-0.58)**	<b>0.71</b> (0.62-0.81)**	
Marital status							< 0.0001
Married	<b>0.48</b> (0.35-0.67)**	<b>1.71</b> (1.49-1.95)**	<b>1.58</b> (1.35-1.86)**	<b>0.60</b> (0.39-0.91)*	<b>1.31</b> (1.11-1.55)**	1.19 (0.99-1.44)	<0.0001
Common law	0.86 (0.56-1.33)	<b>1.32</b> (1.08-1.62)**	1.24 (1.00-1.55)	1.00 (0.62-1.61)	1.09 (0.88-1.34)	0.93 (0.73-1.17)	
Widowed	1.42 (0.88-2.29)	<b>1.41</b> (1.17-1.71)**	<b>1.60</b> (1.26-2.04)**	1.33 (0.74-2.38)	1.12 (0.89-1.42)	1.19 (0.90-1.58)	
Divorced/Separated	0.66 (0.37-1.16)	<b>1.67</b> (1.33-2.11)**	1.12 (0.89-1.41)	0.75 (0.41-1.37)	<b>1.38</b> (1.07-1.78)*	0.84 (0.66-1.07)	
Single	1	1	1	1	1	1	
Highest level of education							< 0.0001
< Secondary	1	1	1	1	1	1	10.0001
Secondary grad	1.05 (0.66-1.67)	0.94 (0.78-1.13)	0.80 (0.64-0.99)	1.17 (0.71-1.93)	1.04 (0.85-1.27)	0.80 (0.64-1.01)	
Some post sec	1.19 (0.72-1.97)	<b>0.70</b> (0.53-0.92)*	<b>0.67</b> (0.49-0.90)**	1.17 (0.67-2.04)	0.86 (0.64-1.17)	0.75 (0.55-1.02)	
Post-secondary grad	<b>0.67</b> (0.46-0.95)*	<b>0.75</b> (0.64-0.88)**	<b>0.57</b> (0.48-0.68)**	0.82 (0.57-1.19)	<b>0.77</b> (0.65-0.92)**	<b>0.54</b> (0.45-0.66)**	
Total Houshold income							
Less than \$20,000	1	1	1	x	X	X	X
\$20,000 – 39,999	0.71 (0.41-1.24)	1.25 (0.98-1.60)	1.18 (0.88-1.58)	A	Λ	Λ	Λ
\$40,000 - 59,999	0.74 (0.43-1.30)	1.18 (0.93-1.50)	1.13 (0.85-1.50)				
\$60,000 – 79,999	0.54 (0.30-0.97)*	1.24 (0.98-1.58)	1.17 (0.87-1.58)				
\$80,000 or more	0.37 (0.22-0.65)**	1.29 (1.03-1.60)*	1.11 (0.84-1.45)				
Race							
Non-white	1	1	1	1	1	1	
White	<b>0.70</b> (0.50-0.98)*	1.39 (1.21-1.60)**	<b>2.37</b> (1.99-2.82)**	<b>0.63</b> (0.45-0.89)**	<b>1.29</b> (1.11-1.50)**	<b>2.24</b> (1.86-2.70)**	
Type of smoker							< 0.0001
Daily	<b>1.70</b> (1.25-2.33)**	0.95 (0.81-1.10)	0.90 (0.77-1.06)	<b>1.77</b> (1.29-2.43)**	<b>0.84</b> (0.72-0.99)*	<b>0.75</b> (0.63-0.89)**	<0.0001
Occasionally	0.78 (0.45-1.33)	0.86 (0.65-1.13)	<b>0.65</b> (0.48-0.88)**	0.69 (0.40-1.19)	0.93 (0.69-1.26)	0.73 (0.52-1.01)	
Not at all	1	1	1	1	1	1	
History of mental health							
disorder							
Yes	1.03 (0.78-1.36)	<b>1.19</b> (1.06-1.33)**	<b>1.31</b> (1.15-1.48)**	1.01 (0.75-1.36)	<b>1.15</b> (1.02-1.29)*	<b>1.23</b> (1.07-1.41)**	

No	1	1	1	1	1		
Family history of mental health disorder Yes No	0.81 (0.62-1.05) 1	0.97 (0.87-1.09) 1	<b>1.20</b> (1.06-1.36)**	x	x	x	x

a – adjusted in a multivariate model

Significant values are marked in bold print

<sup>\*</sup> p-value < =0.05

<sup>\*\*</sup> p-value <0.01

x – lost in multivariate model

<sup>&</sup>lt; Secondary-less than secondary education; Secondary grad- secondary education graduate; Some post sec – some post secondary education; Post-secondary grad – post secondary education graduate

# 5.4.2 DSM IV diagnoses and BMI status

Table 5-4. DSM-IV diagnoses and the risk of overweight/obesity

	Crude models RRR (9	95%CI)		<sup>a</sup> Adjusted models RRR (95%CI)			
	Underweight vs normal weight	Overweight vs normal weight	Obese vs normal weight	Underweight vs normal weight	Overweight vs normal weight	Obese vs normal weight	
AUD (Model 1)							
12month	0.81 (0.42-1.58)	1.02 (0.77-1.35)	0.84 (0.53-1.34)	0.71 (0.35-1.44)	1.03 (0.82-1.46)	0.90 (0.56-1.44)	
Lifetime	0.90 (0.62-1.31)	<b>1.42</b> (1.25-1.61)**	<b>1.35</b> (1.17-1.56)**	0.92 (0.63-1.34)	<b>1.23</b> (1.08-1.41)**	<b>1.21</b> (1.03-1.41)*	
CUD (model 2)							
12months	<b>2.27</b> (1.02-5.06)*	0.52 (0.46-1.01)	0.52 (0.27-1.00)	2.01 (0.83-4.86)	0.77 (0.50-1.19)	0.60 (0.30-1.19)	
Lifetime	1.15 (0.67-1.97)	0.92 (0.76-1.12)	0.95 (0.75-1.20)	1.04 (0.59-1.85)	<b>0.79</b> (0.63-0.99)*	0.80 (0.61-1.04)	
DUD (model 3)							
12months	0.003 (0.002-0.01)**	<b>0.42</b> (0.25-0.71)**	1.03 (0.54-1.96)	<b>0.004</b> (0.001-0.01)**	<b>0.44</b> (0.27-0.74)*	1.16 (0.60-2.24)	
Lifetime	1.09 (0.64-1.88)	1.08 (0.85-1.38)	1.22 (0.91-1.63)	0.90 (0.49-1.64)	0.98 (0.75-1.27)	1.05 (0.77-1.43)	
MDE (model 4)							
12months	1.30 (0.82-2.07)	<b>0.77</b> (0.61-0.97)*	1.09 (0.86-1.39)	0.98 (0.61-1.57)	0.90 (0.71-1.16)	1.24 (0.97-1.59)	
Lifetime	1.14 (0.77-1.67)	0.98 (0.84-1.14)	<b>1.23</b> (1.04-1.47)*	1.00 (0.67-1.48)	1.10 (0.94-1.30)	<b>1.30</b> (1.08-1.56)**	

Significant values are marked in bold print

<sup>\*</sup> p-value < =0.05

<sup>\*\*</sup> p-value <0.01

<sup>&</sup>lt;sup>a</sup>Adjusted for age, gender, marital status, highest level of education, race, smoking status, history of any mental health disorder, family history of mental health disorder in multivariate models AUD - Alcohol use disorders is defined DSM-IV Alcohol Abuse /or Dependence diagnoses

CUD - Cannabis use disorders is defined DSM-IV Cannabis Abuse /or Dependence diagnoses (lifetime).

DUD - Drug use disorders is defined as DSM-IV diagnoses of drug abuse/or dependence diagnoses on opiates, sedatives, tranquilizers, amphetamines hallucinogens, heroin, cocaine, inhalants, and/or other drugs except cannabis (lifetime)

MDE - Major Depression is defined DSM-IV diagnosis of major depressive episode (lifetime).

The main associations between BMI and substance use disorders or major depression are shown in Table 5-4. Lifetime major depression is associated with a higher risk of being obese compared with normal weight. Individuals with lifetime alcohol use disorder had higher risk of being overweight or obese compared to normal weight. Lifetime CUD and 12-month DUD were associated with decreased risk of overweight, hence inversely proportional.

Table 5-5 shows the lifetime diagnosis of comorbid SUD with major depression predicting obesity and overweight. Here, the comparison groups are either no diagnosis (ND), isolated diagnosis of SUD (AUD, CUD, DUD) or MDE (without the other) and comorbid SUD with MDE. Adults with co-morbid AUD or DUD with major depression had significantly higher associated risk of being obese compared to ND. Isolated diagnosis of CUD without co-occurring major depression was found to reduce the risk of overweight and obesity by about 30% compared to ND. Compared to isolated diagnosis of CUD or DUD, individuals with comorbid SUD (CUD or DUD) with MD had about 2 times higher risk of being obese.

102

Table 5-5. Lifetime comorbid SUD with major depression predicting overweight/obesity

	Underweight vs normal weight RRR (95%CI)		Overweight vs normal	Overweight vs normal weight RRR (95%CI)			Obese vs normal weight RRR (95%CI)				
	Ref= ND	Ref = SUD	Ref = MD	Ref = ND	Ref = SUD	Ref = MD	Ref = ND	Ref = SUD	Ref = MD		
Alcohol and ma	jor depression (model	1)									
ND	1	1.22 (0.82-1.82)	1.14 (0.78-1.67)	1	<b>0.81</b> (0.70-0.94)**	0.92 (0.76-1.12)	1	<b>0.82</b> (0.69-0.97)*	<b>0.76</b> (0.61-0.94)*		
AUD only	0.82 (0.55-1.22)	1	0.93 (0.56-1.55)	<b>1.24</b> (1.07-1.43)**	1	1.14 (0.91-1.42)	<b>1.22</b> (1.03-1.46)*	1	0.93 (0.71-1.20)		
MDE only	0.88 (0.60-1.28)	1.07 (0.64-1.78)	1	1.09 (0.90-1.32)	0.88 (0.70-1.10)	1	<b>1.32</b> (1.06-1.65)*	1.08 (0.84-1.40)	1		
AUD & MDE	1.16 (0.51-2.65)	1.42 (0.58-3.46)	1.33 (0.56-3.14)	1.23 (0.94-1.62)	1.00 (0.75-1.33)	1.13 (0.83-1.55)	<b>1.38</b> (1.02-1.86)*	1.13 (0.82-1.55)	1.04 (0.73-1.48)		
Cannabis and mo	ajor depression (mode	l 2)									
ND	1	0.93 (0.49-1.76)	1.04 (0.62-1.73)	1	<b>1.41</b> (1.09-1.84)**	1.10 (0.89-1.35)	1	<b>1.54</b> (1.12-2.10)**	1.00 (0.79-1.26)		
CUD only	1.07 (0.57-2.04)	1	1.11 (0.59-2.10)	<b>0.71</b> (0.54-0.92)**	1	0.78 (0.59-1.03)	<b>0.65</b> (0.48-0.89)	1	<b>0.65</b> (0.46-0.92)**		
MDE only	0.97 (0.58-1.62)	0.90 (0.48-1.69)	1	0.91 (0.74-1.12)	1.29 (0.97-1.70)	1	1.00 (0.79-1.26)	<b>1.53</b> (1.09-2.16)*	1		
CUD & MDE	1.01 (0.20-5.17)	0.94 (0.17 -5.18)	1.05 (0.21-5.26)	1.01 (0.67-1.56)	1.44 (0.91-2.28)	1.11 (0.72-1.73)	1.40 (0.88-2.20)	<b>2.14</b> (1.28-3.59)**	1.40 (0.87-2.23)		
Drugs (excludin	Drugs (excluding cannabis) and major depression (model 3)										
ND	1	0.81 (0.44-1.49)	0.91 (0.60-1.38)	1	0.92 (0.67-1.26)	0.89 (0.75-1.06)	1	1.03 (0.70-1.53)	<b>0.81</b> (0.67-0.99)*		
DUD only	1.24 (0.67-2.29)	1	1.13 (0.54-2.35)	1.09 (0.79-1.49)	1	0.97 (0.68-1.37)	0.97 (0.65-1.43)	1	0.79 (0.52-1.21)		
MDE only	1.10 (0.72-1.67)	0.89 (0.43-1.85)	1	1.12 (0.94-1.34)	1.03 (0.73-1.46)	1	1.23 (1.01-1.50)*	1.27 (0.83-1.94)	1		
DUD & MDE	0.42 (0.14-1.23)	0.34 (0.10-1.13)	0.38 (0.12-1.20)	1.04 (0.70-1.53)	0.95 (0.59-1.55)	0.92 (0.61-1.39)	1.86 (1.21-2.85)**	1.92 (1.09-3.38)*	1.52 (0.96-2.39)		

Significant values are marked in bold print

Models adjusted for age, gender, marital status, highest level of education, race, smoking status, history of any mental health disorder, family history of mental health disorder in multivariate models ND – no diagnosis; AUD - Alcohol use disorders is defined DSM-IV Alcohol Abuse /or Dependence diagnoses.; CUD - Cannabis use disorders is defined DSM-IV Cannabis Abuse /or Dependence diagnoses.; DUD - Drug use disorders is defined as DSM-IV diagnoses of drug abuse/or dependence diagnoses on opiates, sedatives, tranquilizers, amphetamines hallucinogens, heroin, cocaine, inhalants, and/or other drugs except cannabis.; MDE - Major Depression is defined DSM-IV diagnosis of major depressive episode. SUD – AUD (model 1), CUD (model 2) and DUD (model 3)

<sup>\*</sup> p-value < =0.05

<sup>\*\*</sup> p-value < 0.01

<sup>1 –</sup> reference category

#### 5.5 Discussion and Conclusion

This study examined the relationship between overweight/obesity and substance use disorders with underlying major depression. The inverse relationship between BMI and substance use found in previous studies (Gruchow, Sobocinski, Barboriak, & Scheller, 1985; Lahti-Koski, Pietinen, Heliovaara, & Vartiainen, 2002; Liu, Serdula, Williamson, Mokdad, & Byers, 1994; Kleiner, et al., 2004; Gearhardt & Corbin, 2009; Warren, Frost-Pineda, & Gold, 2005; Pickering, et al., 2011; Gearhardt, Harrison, & McKee, 2012; Le Strat & Le Foll, 2011) continued to exist for cannabis use disorder and drug use disorders in our study.

This could be explained by the hypothesis that food and drug intake may be regulated by the same neurobiological pathways (dopaminergic reward system and endogenous opioid system), competing for the same target brain site, hence inversely related – increased illicit drug associated with decreased BMI (Volkow, et al., 2008; Volkow & Wise, 2005; Di Chiara & Imperato, 1988; MacDonald, et al., 2004). It is important to note that behaviours such as cravings, loss of control (Gearhardt, Corbin, & Brownell, 2009) underlie excessive food consumption and substance use disorders. Some authors suggest that consequent to deficiencies in these neural reward systems, compensating behaviour in the form of increased food or drug intake may occur (Trinko, Sears, Guarnieri, & DiLeone, 2007; Johnson & Kenny, 2010). Another explanation stem from the fact that substance use disorders increase vulnerability to malnutrition which worsens with chronic disruption of eating habits, anorexia, and infections (Santolaria-Fernández, et al., 1995). Malnutrition could also occur through neglect of physical health, including insufficient calorie intake arising from the adverse effects of substance use disorder (McIntyre, et al., 2007; Nazrul Islam, Jahangir, Ahmed, & Ahsan, 2002). This inverse relationship found in our study provides further evidence to support the similarities between problematic food consumption and addiction (Volkow, Wang, Fowler, & Telang, 2008; Gearhardt, Corbin, & Brownell, 2009).

Major depression was associated with an increased risk of obesity and this was consistent with previous studies ( (Pickering, et al., 2011; McLaren, Beck, Patten, Fick, & Adair, 2008). Two hypothesized psychosocial models explain this finding. The self-appraisal model where stigma following overweight/obesity promotes low self-esteem and negative self-image,

resulting in major depression (Puhl & Brownell, 2003). The fitting norms of appearance model is a consequence of societal values for thinness (McLaren, Beck, Patten, Fick, & Adair, 2008; Paeratakul, White, Williamson, Ryan, & Bray, 2002; Smolak & Striegel Moore, 2002). This argues that fitting the norm for weight becomes stressful for the overweight and obese as dieting is often unsuccessful resulting in major depression (Pickering, et al., 2011). In addition, our finding could reflect emotional overeating linked with suppressed mood (McLaren, Beck, Patten, Fick, & Adair, 2008), differential reporting of atypical depression (e.g., increased appetite, weight gain) and biological factors such as genetic susceptibility to both overweight and major depression (Comings, Gade, MacMurray, Muhlema, & Peters, 1996).

Inconsistent with a recent study (Gearhardt, Harrison, & McKee, 2012), comorbid SUDs (AUD, DUD) with depression compared with no diagnosis increased the risk of obesity in our study. In addition, our study showed a 2-fold associated increase in the risk of obesity in comorbid SUD (CUD, DUD) with major depression compared to the SUD (CUD, DUD) only. Thus, the inverse relationship between DUD and BMI ceased to exist in the presence of major depression in this population. This could be due to major depression mediating the effect on BMI. Another possible explanation is the contribution of the subtypes of depression. Atypical depression is associated with hypersomnia and weight gain and an increased likelihood of substance dependence (Matza, Revicki, Davidson, & Stewart, 2003). Thus, a combined effect could occur. Alcohol use disorder was associated with increased risk of overweight/obesity as seen in other studies (McLaren, Beck, Patten, Fick, & Adair, 2008). This can be explained by one component of substance use, that is, excessive calorie intake due to alcohol consumption (McLaren, Beck, Patten, Fick, & Adair, 2008).

The large sample size being representative of the Canadian population is a major strength of this study. Another strong point was that the diagnoses of substance use disorders and major depressive episodes were derived from DSM IV criteria. Other strengths include accounting for missing values with multiple imputation and for the complex data structure with survey weights, enabling generalizability. Limitations of this study include the cross-sectional study design which does not allow for causal inference. Further studies would be required to assess causality. Individuals living on reserves and other Aboriginal settlements, in institutions and full-time members of the Canadian Forces were excluded from the data. Since these populations account

for about 3% of the total population, our study may have underestimated the true strength of associations found in these conditions. This study was based on self-reported data, thus could be compromised by recall-bias and under-reporting.

In conclusion, the inverse relationship observed in other studies between substance use disorders and obesity ceased to exist in the presence of an underlying common risk factor, major depression. It is imperative that health professionals are aware of the associations that exist between substance-related behaviors, problematic food intake, and depression.

#### References

- Arif, A. A., & Rohrer, J. E. (2005). Patterns of alcohol drinking and its association with obesity: Data from the Third National Health and Nutrition Examination Survey, 1988-1994. BMC Public Health, 5, 126.
- Barry, D., & Petry, N. M. (2009). Associations between body mass index and substance use disorders differ by gender: Results from the National Epidemiologic Survey on Alcohol and Related Conditions. *Addict Behav*, *34*, 51-60.
- Bertakis, K. D., & Azari, R. (2005). The impact of obesity on primary care visits. *Obesity Reearch*, 13, 1615-1623.
- Blüml, V., Kapusta, N., Vyssoki, B., Kogoj, D., Walter, H., & Lesch, O. (2012). Relationship between substance use and body mass index in young males. *Am J Addict*, 21(1), 72-77.
- Breslow, R. A., & Smothers, B. A. (2005). Drinking patterns and body mass index in never smokers: National Health Interview Survey, 1997-2001. *Am J Epidemiology, 161*, 368-376.
- Comings, D. E., Gade, R., MacMurray, J. P., Muhlema, D., & Peters, W. R. (1996). Genetic variants of the human obesity (OB) gene: association with body mass index in young women, psychiatric symptoms, and interaction with the dopamine D2 receptor (DRD2) gene. *Mol Psychiatry*, 1, 325-335.
- Di Chiara, G., & Imperato, A. (1988). Drugs abused by humans preferentially increase synaptic dopamine concentrations in the mesolimbic system of freely moving rats. *Proc Natl Acad Sci U.S.A.*, 85, 5274-5278.
- Duncan, A. E., Grant, J. D., Bucholz, K. K., Madden, F, P. A., & Heath, C. A. (2009). Relationship between body mass index, alcohol use, and alcohol misuse in a young adult female twin sample. *Journal of studies on alcohol and drugs*, 70(3), 458-466.
- Ehlers, C. L., & Wilhelmsen, K. C. (2007). Genomic screen for substance dependence and body mass index in siuthwest California Indians. *Gene Brain Behav*, 6, 184-191.
- Gearhardt, A. N., & Corbin, W. R. (2009). Body mass index and alcohol consumption: family history as a moderator. *J Addict Behav*, 23, 216-225.
- Gearhardt, A. N., Corbin, W. R., & Brownell, K. D. (2009). Food addiction: an examination of the diagnostic criteria for dependence. *J. Addict. Med*, *3*, 1-7.
- Gearhardt, A. N., Harrison, E. L., & McKee, S. A. (2012). Does co-morbid depression alther the inverse relationship between obesity and substance use disorders? *Drug Alcohol Depend*, 124(1-2), 185-188.
- Grant, B. F., Stinson, F. S., Dawson, D. A., Chou, P., Dufour, M. C., & Compton, W. (2004). Prevalence and co-occurrence of substance use disorders and independent mood and

- anxiety disorders: results from the national epidemiologic survey on alcohol and related conditions. *Arch. Gen. Psychiatry*, *61*, 807-816.
- Greenberg, P. E., Sisitsky, T., Kessler, R. C., Finkelstein, S. N., Berndte, R., Davidson, J. R., . . . Fyer, A. J. (1999). The economic burden of anxiety disorders in the 1990s. *J. Clin. Psychiatry*, 60, 427-435.
- Gruchow, H. W., Sobocinski, K. A., Barboriak, J. J., & Scheller, J. G. (1985). Alcohol consumption, nutrient intake and and relative body weight among US adults. *Am J Clin Nutr*, 42, 289-295.
- Hasin, D. S., Goodwin, R. D., Stinson, F. S., & Grant, B. F. (2005). Epidemiology of major depressive disorders: results from the national epidemiologic survey on alcohol and related conditions. *Arch. Gen. Psychiatry*, 62, 1097-1106.
- Hill, A. B. (1965). The environment and disease: association or causation? . *Proc R Soc Med*, *58*, 295-300.
- Johnson, P. M., & Kenny, P. J. (2010). Dopamine D2 receptors in addiction-like rewarddysfunction and compulsive eating in obese rats. *Nat Neurosci*, *13*, 635-641.
- Kalivas, P. W., & Volkow, N. D. (2005). The neural basis of addiction: A pathology of motivation and choice. *Am J Psychiatry*, *162*, 1403-1413.
- Kessler, R. C., Chiu, W. T., Delmer, O. K., Merikangas, K. R., & Walters, E. E. (2005). Prevalence, severity, and comorbidity of 12-month DSM-IV disorders in the national Comorbidity Survey Replication. *Arch. Gen. Psychiatry*, 62(6), 617-627.
- Kleiner, K. D., Gold, M. S., Frost-Pineda, K., Lenz-Brunsman, B., Perri, M. G., & Jacobs, W. S. (2004). Body mass index and alcohol use. *J Addict Dis*, *23*, 105-118.
- Lahti-Koski, M., Pietinen, P., Heliovaara, M., & Vartiainen, E. (2002). Associations of body mass index and obesity with physical activity, food choices, alcohol intake, and smoking in the 1982-1997 FINRISK studies. *Am J Clin Nutr*, 75, 809-817.
- Le Strat, Y., & Le Foll, B. (2011). Obesity and Cannabis Use: Results From 2 Representative National Surveys. *American journal of Epidemiology*, 174(8), 929-933.
- Liu, S., Serdula, M. K., Williamson, D. F., Mokdad, A. H., & Byers, T. (1994). A prospective study of alcohol intake and change in body weight among US adults. *Am J Epidemiol*, 140, 912-920.
- MacDonald, A. F., Billington, C. J., & Levine, A. S. (2004). Alterations in food intake by opioid and dopamine signalling pathways between the ventral tegmental area and the shell of the nucleus accumbens. *Brain Res*, 1018, 78-85.
- Mather, A. A., Cox, B. J., Enns, M. W., & Sareen, J. (2009). Associations of obesity with psychiatric disorders and suicidal behaviours in a nationally representative sample. *J Psychosom*, 66, 277-285.

- Matza, L. S., Revicki, D. A., Davidson, J. R., & Stewart, J. W. (2003). Depression with atypical features in the National Comorbidity Survey. *Arch. Gen. Psychaitry*, 60, 817-826.
- McGinnis, J. M., & Foege, W. H. (1999). Mortality and morbidity attributable to use of addictive substances in the United States. . *Proceedings of the Association of American Physicians*, 111, 109-118.
- McIntyre, R. S., McElroy, S. L., Konarski, J. Z., Soczynska, J. K., Bottas, A., Castel, S., . . . Kennedy, S. H. (2007). Substance use disorders and overweight/obesity in bipolar I disorder: preliminary evidence forcompeting addictions. *J Clin Psychiatry*, 68, 1352-1357.
- McLaren, L., Beck, C. A., Patten, S. B., Fick, G., & Adair, C. E. (2008). The relationship between body mass index and mental health: a population-based study of the effects of the definition of mental health. *Social Psychiatry and Psychiatry Epidemiology*, 43, 63-71.
- Must, A., Spadano, J., Coakley, E. H., Field, A. E., Colditz, G., & Dietz, W. H. (1999). The disease burden associated with overweight and obesity. *Journal of the American Medical Association*, 282, 1523-1529.
- N'Goran, A. A., Studer, J., Deline, S., Henchoz, Y., Baggio, S., Mohler-Kuo, M., . . . Gmel. (2015). Bidirectional relationship between the body mass index and substance use in young men. *Substance Abuse*, 0, 1-7.
- Nazrul Islam, S. K., Jahangir, H. K., Ahmed, A., & Ahsan, M. (2002). Nutritional statusof drug addicts undergoing detoxification: prevalence of malnutrition and influence of illicit drugs lifestyle. *Br J Nutr*, 88, 507-513.
- Paeratakul, S., White, M. A., Williamson, D. A., Ryan, D. H., & Bray, G. A. (2002). Sex, race/ethnicity, socioeconomic status, and BMI in relation to self-perception of overweight. *Obes Res*, *10*, 345-350.
- Pasch, K. E., Velazquez, C. E., Cance, J. D., Moe, S. G., & Lytle, L. A. (2012). Youth substance use and body composition: does risk in one area predict risk in the other? *J Yout Adolesc*, 41, 14-26.
- Petry, N. M., Barry, D., & Pietrzak, R. H. (2008). Overweight and obesity are associated with psychiatric disorders: results from the National Epidemiologic Survey on Alcohol and Related Conditions. *Psychosom Med.*, 70, 288-297.
- Pickering, R. P., Goldstein, R. B., Hasin, D. S., Carlos, B., Smith, S. M., Huang, B., . . . Grant, B. F. (2011). Temporal Relationships between overweight and obesity and DSM-IV substance use, mood, and anxiety disorders: Results from a propsective study. *J Clin Psychiatry*, 72(11), 1494-1502.

- Pickering, R. P., Grant, B. F., Chou, S. P., & Compton, W. M. (2007). Are overweight, obesity, and extreme obesity associated with psychopathology? Results from the national epidemiologic survey on alcohol and related conditions. *J Clin Psychiatry*, 68, 998-1009.
- Puhl, R. M., & Brownell, K. D. (2003). Psychosocial origins of obesistystigma: toward changing a powerful and pervasive bias. *Obes Res*, *4*, 213-227.
- Santolaria-Fernández, F. J., Gómez-Sirvent, J. L., González-Reimers, C. E., Batista-López, J. N., Martínez-Riera, J. A., & Hernández-García, M. T. (1995). Nutritional assessment of drug addicts. *Drug Alcohol depend.*, *38*, 11-18.
- Simon, G. E., Von Korff, M., Saunders, K. J., Miglioretti, D. L., Crane, P. K., van Belle, G., & Kessler, R. C. (2006). Association Between Obesity and Psychiatric Disorders in the US Adult Population. *Arch Gen Psychiatry*, *63*(7), 824-830.
- Smolak, L., & Striegel Moore, R. H. (2002). Gender and eating problems. In R. H. Striegel Moore, & L. Smolak (Eds.), *Eating Disorders: Innovative Directions in Research and Practice*. Washington DC: American Psychological Associations.
- Statistics Canada. (2014, November 30). *Canadian Community Health Survey, 2012: Mental Health Component*. Retrieved November 11, 2017, from http://odesi1.scholarsportal.info/webview/velocity?mode=download&analysismode=regression&regMod=corr&study=http%3A%2F%2F142.150.190.11%3A80%2Fobj%2FfStudy%2Fcchs-82M0013-E-2012-mental-health
- Statistics Canada. (2017). *The Research Data Centres (RDC) Program*. Retrieved April 11, 2018, from https://www.statcan.gc.ca/eng/rdc/index
- Trinko, R., Sears, R. M., Guarnieri, D. J., & DiLeone, R. J. (2007). Neural mechanisms underlying obesity and drug addiction. *Physiol Behav*, *91*, 499-505.
- Volkow, N. D., & Wise, R. A. (2005). How can drug addiction help us understand obesity? *Nat Neurosci*, 8, 555-560.
- Volkow, N. D., Fowler, J. S., & Wang, G. J. (2004). Dopamine in drug abuse and addiction:Results from imaging studies and treatment implications. *Mol Psychiatry*, 9, 557-569.
- Volkow, N. D., Wang, G. J., Fowler, J. S., & Telang, F. (2008). Overlapping neuronal circuits in addiction and obesity: Evidence of systems pathology. *Philos Trans R Soc Lond B Biol Sci*, 363, 3191-3200.
- Wang, G. J., Volkow, N. D., Logan, J. J., Pappas, N. R., Wong, C. T., Zhu, W., . . . Fowler, J. S. (2001). Brain dopamine and obesity. *Lancet*, *357*(9253), 354-357.
- Wang, G. J., Volkow, N. D., Thanos, P. K., & Fowler, J. S. (2004). Similarity between obesity and drug addiction as assessed by neurofunctional imaging: A concept review. *J Addict Dis*, 23, 39-53.

Warren, M., Frost-Pineda, K., & Gold, M. (2005). Body mass index and marijuana use. *J. Addict. Dis.*, 24, 95-100.

# Appendix A. Missing values analysis

**Table A.1 Summary of missing values** 

Variables	Observed	Missing	Imputed	Total
Marital status	22824	57	57	22881
Educational status	22774	107	107	22881
Race	22787	94	94	22881
Income	22873	8	8	22881
Body mass index	22308	573	573	22881
12-month CUD	22691	190	190	22881
Lifetime CUD	22686	195	195	22881
12-month DUD	22622	259	259	22881
Lifetime DUD	22617	264	264	22881
12-month AUD	22530	351	351	22881
Lifetime AUD	22513	368	368	22881
12-month MDE	22730	151	151	22881
Lifetime MDE	22727	154	154	22881
Smoking status	22866	15	15	22881
Family history of mental illness	22630	251	251	22881
Personal history of mental illness	22197	684	684	22881

 $CUD\mbox{-} cannabis \ us \ disorder; \ AUD\mbox{-} alcohol \ use \ disorder; \ DUD\mbox{-} other \ drugs \ (excluding \ cannabis) \ use \ disorder; \ MDE\mbox{-} major \ depressive \ episode$ 

## Test for Missing Completely At Random (MCAR)

Little's MCAR test: Prob > chi-square = 0.0000

Data is not MCAR

Table A.2 Association of predictor variables and missingness in Body Mass Index

Variables	Chi square p-value
Province of residence	<0.0001
Age	0.001
Sex	<0.0001
Marital status	<0.0001
Educational status	<0.0001
Race	0.08
Income	<0.0001
12-month CUD	0.05
Lifetime CUD	<0.0001
12-month DUD	0.04
Lifetime DUD	<0.001
12-month AUD	0.06
Lifetime AUD	<0.0001
12-month MDE	0.4
Lifetime MDE	0.08
Smoking status	0.008
Family history of mental illness	<0.0001
Personal history of mental illness	<0.0001

 $CUD\mbox{-} cannabis us disorder; AUD\mbox{-} alcohol use disorder; DUD\mbox{-} other drugs (excluding cannabis) use disorder; MDE\mbox{-} major depressive episode$ 

# CHAPTER 6. ALCOHOL DEPENDENCE AND THE PERSISTENCE OR RECURRENCE OF MAJOR DEPRESSION

#### 6.1 Introduction

Alcohol use disorders (AUD) are some of the most prevalent disorders worldwide (Grant, et al., 2004b; Kessler, Chiu, Demler, Merikangas, & Walters, 2005) and they frequently co-occur at significantly higher levels with major depression (Sullivan, Fiellin, & O'Connor, 2005; Swendson & Merikangas, 2000). In the 2016 Global Burden of Disease study, alcohol use was estimated to be the 7th-leading risk factor in terms of disability-adjusted life-years (DALYs) (GBD 2016 Risk Factors Collaborators, 2017; GBD 2016 Alcohol Collaborators, 2018) while major depressive disorder was amongst the five leading causes of years lived with disability (YLD) (GBD 2016 Disease and Injury Incidence and Prevalence Collaborators, 2017). Comorbid AUD with depression is associated with an earlier onset of alcohol dependence and higher prevalence rates of drug dependence (Schuckit, et al., 1997; Brière, Rohde, Seeley, & Daniel Klein, 2014), poor outcomes in those entering treatment for drug and alcohol problems (Hasin, et al., 2002), and increased relapse rate following AUD treatment (Cornelius J. R., et al., 1995). This comorbidity is also associated with an increased likelihood of completed suicides, suicide attempts, and severity of suicidality in terms of frequency and duration of suicidal thoughts, death wishes and intent to take lethal actions (Preuss, et al., 2002; Britton, et al., 2015; Brière, Rohde, Seeley, & Daniel Klein, 2014; Cornelius J. R., et al., 1995).

Alcohol dependence and major depression occur commonly together (Regier, et al., 1990; Grant & Harford, 1995; Brière, Rohde, Seeley, & Daniel Klein, 2014; Grant B. F., et al., 2004a; Grant, et al., 2015) and this comorbidity is particularly high in patient samples (Lynskey M. T., 1998; Britton, et al., 2015). With depression, the risk of alcohol dependence is higher than in the general population (Kessler, et al., 1996; Brière, Rohde, Seeley, & Daniel Klein, 2014) and, depression is more prevalent with alcohol dependence than without alcohol dependence (Kessler, et al., 1997; Britton, et al., 2015). Evidence suggests an increased prevalence of major depression among patients seeking treatment for addiction (Miller, Klamen, Hoffman, & Flaherty, 1996; Schuckit, et al., 1997; Britton, et al., 2015). For example, the Collaborative Study on the Genetics of Alcoholism (COGA) found a lifetime prevalence of major depressive disorder

among treatment-seeking alcoholics to be 42.2% while the prevalence prior to alcohol dependence was 5.3% and prevalence occurring outside of the context of alcohol dependence was 11.5% (Schuckit, et al., 1997).

Depression was predicted by the World Health Organization (WHO) to be the second most important factor influencing the global burden of disease by 2020 and the principal cause in developed countries by 2030 (Lépine & Briley, 2011; World Health Organization, 2004). The major clinical problems associated with depression resulting in significant personal and public health consequences are persistence and recurrence (Judd, 1997; Burcusa & Iacono, 2007). About half of those who recover from the first episode of major depression, would have at least one additional event in their lifetime and nearly 80% of those with a history of two events will have another recurrence (Burcusa & Iacono, 2007; American Psychiatric Association, 2000; Kupfer, Frank, & Wamhoff, 1996). The long-term course or persistence and recurrence often associated with depression is one of the reasons it is a burden (Balkrishnan, Joish, Yang, Jayawant, & Mullins, 2008; Fostick, Silberman, Beckman, Spivak, & Amital, 2010; Judd, et al., 2000; Burcusa & Iacono, 2007). Previous studies suggest there may be differences in risk factors, neurobiological basis and therapeutic response between major depression and recurrent or persistent major depression (Holzel, Harter, Reese, & Kriston, 2011; de Maat, Dekker, Schoevers, & de Jonghe, 2007; Szádóczky, Fazekas, Rihmer, & Arató, 1994; Burcusa & Iacono, 2007). Using the 'dynamic stress-vulnerability model' (Ormel & Neeleman, 2000), Spijker et al. (2004) classified the many risk factors of persistent major depression identified in the literature (Table 6-1) (Spijker, et al., 2004).

Table 6-1. Potential determinants of the persistence of major depression from literature

<b>Determinants</b>	Results
Demographic factors	
Age	Older (Sargeant, Bruce, Florio, & Weismann, 1990);
	Younger (Spijker, Bijl, De Graaf, & Nolen, 2000)
Gender	Female (Sargeant, Bruce, Florio, & Weismann, 1990; Keitner, Ryan, Miller, & Norman, 1992),
	No association (Simpson, Nee, & Endicott, 1997)
Social Vulnerability factors	1 1 1/G P. Fil. 1 0 W. 1
Education	Low level (Sargeant, Bruce, Florio, & Weismann, 1990)
Social economic status  Marital status	Low (Keller, 1994)  Married (Keller, 1994), no partner (Mueller, et al., 1996)
	Marriea (Kener, 1994), no pariner (Muener, et al., 1990)
Psychobiological vulnerability factors	CIPIL I I I O O M 1004 D H I H 1 O D I 1 1004
Youth experiences	Childhood adversity (Brown & Moran, 1994; Brown, Harris, Hepworth, & Robinson, 1994)
Personality characteristics	High neuroticism (Scott, Eccleston, & Boys, 1992; Keitner, Ryan, Miller, & Norman, 1992) low mastery (Spijker, Bijl, De Graaf, & Nolen, 2000)
Previous psychiatry illness	Other psychiatry illness (Keller, 1994)
Somatic illness	Presence of somatic illness (Keitner, Ryan, Miller, & Norman, 1992)
Sustaining factors	
Negative life events	Multiple (Spijker, Bijl, De Graaf, & Nolen, 2000)
G	No association (Paykel, Cooper, Ramanda, & Hayhurst, 1996)
Ongoing difficulties	Interpersonal difficulties (Brown & Moran, 1994; Brown, Harris, Hepworth, & Robinson, 1994)
Social support	Lack of support (Brown, Harris, Hepworth, & Robinson, 1994)
	No association (Paykel, Cooper, Ramanda, & Hayhurst, 1996)
Illness-related factors	
Severity of depression	Severe (Sargeant, Bruce, Florio, & Weismann, 1990; Spijker, Bijl, De Graaf, & Nolen, 2000; Keller, 1994; Mueller,
	et al., 1996; Ramana, et al., 1995; Furukawa, Kiturama, & Takahashi, 2000; Mueller, et al., 1994)
Comorbidity	With dysthymia (Keller, 1994)
	Anxiety disorders (Ormel, Oldehinkel, Brilman, & van den Brink, 1993)
	Alcohol dependence (Mueller, et al., 1994),  No association (Spijker, et al., 2004; Garcia-Toro, et al., 2013),
Previous episodes	Multiple (Sargeant, Bruce, Florio, & Weismann, 1990), No association (Keller, 1994)
Duration of previous episodes	Long (Sargeant, Bruce, Florio, & Weismann, 1990; Spijker, Bijl, De Graaf, & Nolen, 2000; Scott, Eccleston, &
	Boys, 1992; Ramana, et al., 1995)

Adapted with permission from: (Spijker, et al., 2004)

Previous studies suggest the characteristics of the index episode of depression such as the severity, duration, comorbidity with other psychiatric disorders and suicidality as the strongest predictors of recurrence or persistence (Burcusa & Iacono, 2007; Barkow, et al., 2003; Spijker & Nolen, 1998). The review by Burcusa and Iacono (2007) point to severity as an indicator for recurrence whether assessed using the International Classification of Disease (ICD) severity, Diagnostic and Statistical Manual of Mental Disorders (DSM) severity, presence of higher number of symptoms, higher Becker Depression Inventory (BDI) scores, higher Hamilton rating scale scores or the presence of certain symptoms such as suicidality (Burcusa & Iacono, 2007; Kessing, 2004). The more severe the first episode, the more likely there would be a recurrence or persistence.

Evidence of symptom exacerbation, disruptive behaviors, decreased social functioning, treatment nonadherence, poor response to conventional treatment, recurrence, increased service utilization and hospitalizations (Hobbs, Kushner, Lee, Reardon, & Maurer, 2011; Kushner, et al., 2005; Grant, et al., 2004b; Petrakis, Gonzalez, Rosenheck, & Krystal, 2002; Gilman & Abraham, 2001; Salloum & Thase, 2000; Owen, Fischer, Booth, & Cuffel, 1996; Volkow, Baler, Compton, & Weiss, 2014; Odlaug, et al., 2016) support the adverse consequences of substance use disorder on the course of severe mental illness. However, studies have been inconsistent in showing the relationship between alcohol dependence and persistent or recurrent depression. While some researchers have found an association between substance use disorders and recurrent depression, suggesting a resolution of depressive symptoms and consequent loss of depressive diagnosis with abstinence from alcohol, others have not (Garcia-Toro, et al., 2013; Spijker, et al., 2004; Mueller, et al., 1994; Barkow, et al., 2003; Alpert, Maddocks, Rosenbaum, & Fava, 1994; Coryell, Endicott, & Keller, 1991; Brown & Schuckit, 1988).

Comorbid alcohol dependence and major depression was found to predict treatment seeking (Kaufmann, Chen, Crum, & Mojtabai, 2014; Wu, Kouzis, & Leaf, 1999), and higher rates of treatment seeking most likely reflects greater disorder severity (Blanco, et al., 2010; Kessler, et al., 1996; Klein, Schwartz, Rose, & Leader, 2000; McFarland & Klein, 2005; Olfson, Liu, Grant, & Blanco, 2012; Rush, et al., 2009); therefore, studies based on patient samples may overestimate the association between alcohol dependence and major depression in the general population due to the inadvertent selection of more severe cases into treatment (Berkson, 1946).

To expand current knowledge on this topic, this study was aimed to determine if comorbid alcohol dependence predicts the persistence or recurrence of major depression in a cohort sample of the general Canadian population.

## **6.2** Objectives

This study aimed to first, determine if concurrent alcohol dependence predicts persistence or recurrence of major depression after 6 years and 16 years of follow-up. Second, to determine other factors that predict persistent or recurrent major depression after 6 years and 16 years of follow-up.

#### **6.3** Methods

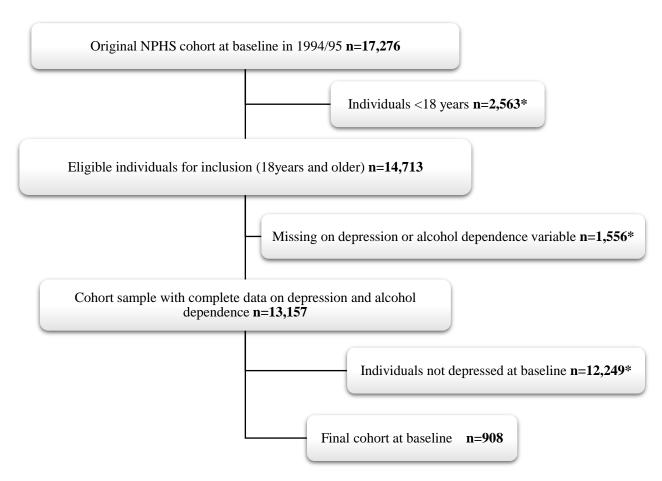
#### **6.3.1** Data Source and study cohort

Data came from the longitudinal National Population Health Survey (NPHS, 1994/1995-2010/2011), a nationally representative prospective epidemiologic survey (Statistics Canada, 2012). Detailed information on the NPHS methodology is available on the Statistics Canada web page (Statistics Canada, 2012). Briefly, the participants of the longitudinal NPHS were individuals 12 years and older, resident in the ten Canadian provinces in 1994/1995. Criteria for exclusion from the survey were living in certain remote areas, institutions, and reserves. In addition, full-time members of the Canadian were not included. The population comprised of 17,276 participants who were re-interviewed every 2 years for 9 cycles (cycles 1 to 9) (Statistics Canada, 2012).

This secondary analysis of the NPHS data included only individuals 18 years and older who met criteria for a diagnosis of 12-month major depressive episode at baseline (n=908) (Figure 6-1). The age restriction was because the structured instrument for the diagnosis of major depression, the World Health Organization Composite International Diagnostic Interview Short Form (CIDI-SF) based on DSM-III-R criteria, was administered to individuals 18 years and older (Statistics Canada, 2009). This study focused on cycles 4 (6 years from baseline) and 9 (16 years from baseline). The follow-up period ended in cycle 9. Cycle 4 was added to this analysis due to a significant loss to follow-up in cycle 9 (Figure 6-2). The estimated response rates reported by

Statistics Canada were 84.9% and 69.7% for cycles 4 and 9 respectively (Statistics Canada, 2012).

Figure 6-1. Cohort sample derivation



\*Excluded from the analysis NPHS – National Population Health Survey

NPHS 1994/1995 Baseline (Cycle 1) = **908**1996/1997 (Cycle 2) = **896**1998/1999 (Cycle 3) = **809**2000/2001 (Cycle 4) = **718**2002/2003 (Cycle 5) = **675**2004/2005 (Cycle 6) = **632**2006/2007 (Cycle 7) = **563** 

2010/2011 (Cycle 9) = **461** 

Figure 6-2. Cohort sample follow-up chart

NPHS- National Population Health Survey

#### 6.3.2 Measures

#### **Major Depressive Episode (MDE)**

Major depressive episode was assessed at baseline (1994/1995) using the World Health Organization Composite International Diagnostic Interview Short Form (CIDI-SF) based on DSM-III-R criteria (Statistics Canada, 2009).

The past year MDE was evaluated on the same cohort every 2years. Six-year and 16-year persistence or recurrence of major depression were defined as meeting the diagnosis of MDE at cycle 4 (2000/2001) and at cycle 9 (2010/2011) respectively. The positive diagnosis of MDE in the subsequent cycles represent persistent episodes and, in some instances, recurrence – but it was not possible to distinguish between these two possibilities.

### Alcohol dependence

Alcohol dependence was assessed at cycle 2 (1996/1997) using World Health Organization Composite International Diagnostic Interview Short Form (CIDI-SF) based on DSM-III-R criteria (Statistics Canada, 2009). Alcohol dependence was not assessed at baseline.

#### Other measures

These were assessed at baseline. These measures are listed in table 6-2 and were identified as covariates using the table adopted from (Spijker, et al., 2004) (Table 6-1).

Table 6-2. Potential covariates for model building

Risk factors for persistent major depression from the literature	Proxy covariates from the data
Demographic factors	Age
	Gender
Social Vulnerability factors	Education
	Social economic status (dwelling owned used as proxy)
Danah shi ala si sal	Marital status
Psychobiological vulnerability factors	
Youth experiences	Childhood and adult stress index - this measures the number of traumatic events respondents have been exposed to during their childhood, adolescence or adulthood. Higher values
	indicate more stressors/ traumatic events respondent has been exposed to in
	childhood/adolescent (Statistics Canada, 2009)
Personality characteristics	Mastery index, Self-esteem index scores. Higher scores indicate better mastery or self esteem (Statistics Canada, 2009)
Somatic illness	Presence of chronic physical illness
Sustaining factors	
Negative life events	Recent life events score (the events included in the survey were physical abuse, unwanted pregnancy, abortion or miscarriage, major financial difficulties, and serious problems at work or in school) (Statistics Canada, 2009).
Ongoing difficulties	Family stress index (the stressors include activity overload, financial difficulties and problems with relationships in day-to-day encounters) (Statistics Canada, 2009).
Social support	Perceived social support
Illness-related factors	
Duration of previous episodes	Number of weeks felt depressed

## **6.3.3** Statistical analyses

All statistical analyses were carried out using STATA version 14.0. First, baseline and cohort samples were used to describe participants sociodemographic characteristics and risk

factors for persistent or recurrent major depression. Second, Modified Poisson models were used to fit the data. The Modified Poisson model is an effective way of estimating the Relative Risk (RR) of binary data in a cohort (Zou, 2004).

The RR for the persistence or recurrence of MDE, the main outcome of interest was assessed for 6 years (model 1) and 16 years (model 2) of follow-up. The modelling was carried out in two stages for each model. First, all covariates were assessed independently as potential predictors of persistent or recurrent major depression. In stage two, covariates that were independent risk factors or met a significance level of p<0.25 were included in a multivariate model. The multivariate Modified Poisson models were built using stepwise analyses with backward elimination of covariates. Covariates that were eliminated were assessed for confounding and re-entered into the model if found to confound the RR for alcohol dependence. Biologically, plausible interactions for gender and alcohol dependence, smoking and alcohol dependence were tested for each model but were not significant. Deviance and Pearson goodness-of-fit were tested on each model to justify the use of Poisson models. The post-estimation command 'fitstat' in Stata 14 was used to compute other measures of fit and to compare models with interaction term and models without the interaction term. Sensitivity analysis was done to assess the presence of a difference in the response to major depression between those that were lost to follow-up and those that remained in the study (Appendix 1).

#### 6.4 Results

#### **6.4.1** Participants characteristics

At baseline, about half of the cohort sample were aged 25-44years, a third were males and married while two-thirds had a chronic condition (Table 6-3). After 6 years (cycle 4) and 16years (cycle 9), about 20% and 49% of participants were lost to follow-up (Figure 6-2).

Table 6-3. Participants characteristics of the NPHS and cohort sample at baseline

	<b>Baseline Cohort Sample</b>	<b>Baseline NPHS Sample</b>
	Frequency (%)	Frequency (%)
	N =908	N =14,713
Age		, -
18 to 24 years	149 (16.4)	2258 (15.4)
25 to 44 years	442 (48.7)	5828 (39.6)
45 to 64 years	231 (25.4)	3887 (26.4)
65 years and above	86 (9.5)	2740 (18.6)
Sex		, , , , , , , , , , , , , , , , , , , ,
Male	288 (31.7)	6733 (45.8)
Female	620 (68.3)	7980 (54.2)
Marital status	020 (08.3)	7960 (34.2)
Married	325 (35.8)	7254 (49.3)
		, ,
Common-law/ with a partner	63 (6.9)	968 (6.6)
Widowed	80 (8.8)	1380 (9.4)
Divorced or Separated	173 (19.1)	1445 (9.8)
Single/ never married	267 (29.4)	3662 (24.9)
Highest level of education		
	239 (26.3)	4721 (32.2)
Secondary grad	137 (15.1)	2184 (14.9)
Some post-secondary	269 (29.6)	3545 (24.2)
Post-secondary grad	263 (29.0)	4224 (28.8)
Chronic condition		(20.0)
No	279 (30.7)	6215 (42.3)
Yes	629 (69.3)	8475 (57.7)
Alcohol dependence	02) (0).3)	07/3 (3/./)
	870 (06.8)	12 875 (07 0)
No Vas	879 (96.8)	12,875 (97.9)
Yes Total household income (CDN\$)	29 (3.2)	282 (2.1)
Total household income (CDN\$)	220 (24.2)	2646 (19.0)
<15,000	220 (24.2)	2646 (18.9)
15,000-29,999	247 (27.2)	3572 (25.5)
30,000-49,999	210 (23.1)	3817 (27.2)
50,000-79,999	160 (17.6)	2762 (19.7)
80,000 or more	71 (7.8)	1241 (8.8)
welling owned by a household member		
No	387 (42.6)	4592 (31.2)
Yes	521 (57.4)	10,115 (68.8)
Self-esteem index		
Self-esteem index <18	299 (32.9)	1826 (13.5)
Self-esteem index $= 18$	190 (20.9)	3506 (25.8)
Self-esteem index 19-22	266 (29.3)	4434 (32.7)
Self-esteem index 23-24	153 (16.9)	3804 (28.0)
Mastery index		200. (20.0)
Mastery index <17	407 (44.8)	2960 (21.9)
Mastery index <17  Mastery index 17-19	212 (23.4)	3421 (25.3)
	I to the state of	
Mastery index 20-21	157 (17.3)	3396 (25.2)
Mastery index 22-28	132 (14.5)	3728 (27.6)
Type of smoker	255 (20.2)	500 c (05 4)
Never Smoked	256 (28.2)	5286 (37.1)
Daily	374 (41.2)	3851 (27.0)
ormer daily/ Occasionally but former daily	201 (22.1)	3781 (26.5)
Always/ former occasional	77 (8.5)	1331 (9.3)
Recent life events scores		
No recent life events	397 (43.7)	8738 (66.7)
<3 recent life events	400 (44.1)	3866 (29.5)
3 or more recent life events	111 (12.2)	488 (3.7)
	1 ' '	\/
Childhood and adult stress index	260 (28.6)	6696 (51.2)
	260 (28.6) 414 (45.6)	6696 (51.2) 5060 (38.7)

Perceived social support index		
No social support	38 (4.2)	133 (1.0)
Minimal social support	37 (4.1)	256 (1.9)
Some social support	162 (17.8)	1914 (14.2)
Adequate social support	671 (73.9)	11,234 (83.0)
Number of weeks felt depressed		
Did not feel depressed	X	12,341 (91.1)
Felt depressed for <6 weeks	418 (46.0)	573 (4.2)
Felt depressed for 6-52 weeks	490 (54.0)	626 (4.6)
Family stress index		
No stress	584 (64.3)	9983 (76.3)
Some stress	267 (29.4)	2752 (21.0)
Stress overload	57 (6.3)	356 (2.7)
Activities prevented by pain		
No pain or discomfort	618 (68.1)	11,647 (82.1)
Pain does not prevent activities	51 (5.6)	697 (4.9)
Pain prevents few activities	81 (8.9)	813 (5.7)
Pain prevents some activities	76 (8.4)	552 (3.9)
Pain prevents most activities	82 (9.0)	478 (3.4)

NPHS- National Population Health Survey

# 6.4.2 Alcohol dependence and 6-year persistence or recurrence of major depression

After 6 years (cycle 4), 718 participants remained in the study (Figure 6-2). A hundred and twenty-four (124) participants out of 908 depressed participants at baseline, met the criteria for MDE at this time. This accounted for 17.3% of the participants who were still in the study at cycle 4. Overall, 13.7% of the baseline cohort continued to have MDE after 6years. The presence of alcohol dependence gave a three-fold increase in the risk of having persistent or recurrent depression (Table 6-4). Other factors predicting the risk of persistent or recurrent depression were being a female, a daily smoker, having pain that prevents activities and experiences of 3 or more traumatic life events. A self-esteem index of 23 and above reduced the risk of persistent or recurrent depression by 46%.

<sup>&</sup>lt; Secondary-less than secondary education; Secondary grad-secondary education graduate; Some post sec – some post secondary education; Post-secondary grad – post secondary education graduate

x - All participants in the cohort were depressed at baseline

Table 6-4. Alcohol dependence, other risk factors for 6-year persistent or recurrent major depression

		<sup>a</sup> A	djusted
	Crude RR (95%CI)	RR (95%CI)	Statistic (p-value)
Alcohol dependence			
No	1	1	
Yes	<b>2.54</b> (1.46-4.41)**	<b>3.03</b> (1.68-5.48)**	0.06
Age 18 to 24 years	1	1	0.06
25 to 44 years	1.33 (0.85-2.08)	1.37 (0.82-2.28)	
45 to 59 years	0.79 (0.45-1.38)	0.84 (0.44-1.61)	
60 years and above	0.59 (0.23-1.49)	0.97 (0.35-2.68)	
Sex			
Male	1	1	
Female	1.39 (0.95-2.04)	<b>1.53</b> (1.02-2.29)*	
<b>Marital status</b> Married	1	1	
Common-law/ with a partner	1.29 (0.69-2.40)	0.81 (0.41- 1.59)	
Widowed	.053 (0.22-1.28)	0.62 (0.24-1.56)	
Divorced or Separated	1.48 (0.98-2.23)	1.01 (0.65-1.56)	
Single/ never married	1.07 (0.71-1.61)	0.86 (0.53-1.38)	
Highest level of education	, , , , , ,		0.90
<secondary< td=""><td>1</td><td>X</td><td></td></secondary<>	1	X	
Secondary grad	0.77 (0.44-1.35)		
Some post-secondary	0.97 (0.64-1.46)		
Post-secondary grad	0.83 (0.54-1.28)		
Dwelling owned by a household member No	1	1	
Yes	<b>0.61</b> (0.44-0.83)**	0.74 (0.53-1.03)	
History of chronic condition	0.01 (0.44 0.03)	0.74 (0.55 1.05)	
No	1	X	
Yes	1.13 (0.79-1.61)		
Self-esteem index			< 0.0001
Self-esteem index <18	1	1	
Self-esteem index = 18	0.56 (0.36-0.87)**	0.73 (0.47-1.12)	
Self-esteem index 19-22	0.49 (0.32-0.74)**	<b>0.59</b> (0.40-0.89)**	
Self-esteem index 23-24  Mastery index	0.43 (0.25-0.74)**	<b>0.54</b> (0.32-0.92)*	
Mastery index <17	1	X	
Mastery index 17-19	<b>0.56</b> (0.36-0.86)**	71	
Mastery index 20-21	0.64 (0.40-1.01)		
Mastery index 22-28	0.43 (0.23-0.77)**		
Type of smoker			0.02
Never Smoked	1	1	
Daily	<b>2.05</b> (1.34-3.12)**	<b>1.58</b> (1.03-2.43)*	
Former daily/ Occasionally but former daily	1.09 (0.62-1.91)	1.09 (0.63-1.87)	
Always/ former occasional	1.50 (0.78-2.88)	1.24 (0.63-2.44)	0.42
Recent life events scores  No recent life events	1	1	0.43
<3 recent life events	<b>1.59</b> (1.11-2.27)*	1.19 (0.81-1.76)	
3 or more recent life events	1.47 (0.88-2.47)	0.92 (0.54-1.57)	
Childhood and adult stress index		,	0.03
No traumatic events	1	1	
<3 traumatic events	<b>1.68</b> (1.05-2.69)*	1.38 (0.87-2.19)	
3 or more traumatic events	<b>2.67</b> (1.66-4.28)**	<b>1.72</b> (1.04-2.83)*	
Perceived social support index	1	V	
No social support	1 0.78 (0.10.3.14)	X	
Minimal social support Some social support	0.78 (0.19-3.14) 1.54 (0.59-4.02)		
Adequate social support	1.06 (0.42-2.66)		
Number of weeks felt depressed	1.00 (0.72-2.00)		
Felt depressed for <6 weeks	1	X	
Felt depressed for 6-52 weeks	1.25 (0.90-1.74)		

	ı		
Family stress index			0.68
No stress	1	1	
Some stress	<b>1.40</b> (1.01-1.96)*	1.08 (0.76-1.52)	
Stress overload	1.11 (0.57-2.16)	0.73 (0.37-1.46)	
Activities prevented by pain			0.03
No pain or discomfort	1	1	
Pain does not prevent activities	1.33 (0.69-2.55)	0.95 (0.54-1.68)	
Pain prevents few activities	1.19 (0.68-2.07)	0.96 (0.59-1.56)	
Pain prevents some activities	1.35 (0.77-2.39)	1.14 (0.63-2.06)	
Pain prevents most activities	<b>2.13</b> (1.37-3.31)**	<b>1.70</b> (1.06-2.71)*	

a – adjusted in a multivariate model

#### 6.4.3 16-year persistence or recurrence of major depression

After 16 years of follow-up (cycle 9), 461 (51%) participants remained in the study (Figure 6-2). Seventy-nine of them (17.14%) still met the criteria for MDE, that is 8.7% of the baseline cohort of 908 depressed participants continued to have depression after 16 years. Alcohol dependence remained a risk factor for the persistence or recurrence of major depression with a three-fold increase in the risk compared to those who were not alcohol dependent (Table 6-5). There was a two-fold increase in the risk of persistent or recurrent depression if participants had pain preventing activities compared to no pain or discomfort. After 16years of follow-up, being divorced or separated at baseline compared to being married was associated with a reduction in the risk of persistent or recurrent depression by 62%.

x – lost in multivariate analysis

Significant values are marked in bold print

<sup>\*</sup> p-value < =0.05

<sup>\*\*</sup> p-value < 0.001

<sup>&</sup>lt; Secondary-less than secondary education; Secondary grad-secondary education graduate; Some post sec – some post secondary education; Post-secondary grad – post secondary education graduate

 ${\bf Table~6-5.~Alcohol~dependence,~other~risk~factors~for~16-year~persistent~or~recurrent~major~depression}$ 

	Crude RR (95%CI)	*A	djusted
		RR (95%CI)	Statistic (p-value
Alcohol dependence			
No Ves	1 <b>2.41</b> (1.09-5.29)*	1 <b>3.17</b> (1.15-8.77)*	
Yes Age	2.41 (1.09-3.29)	<b>3.17</b> (1.13-0.77)	0.07
18 to 24 years	1	1	0.07
25 to 44 years	1.29 (0.74-2.24)	1.16 (0.64-2.10)	
45 to 59 years	0.67 (0.32-1.42)	0.49 (0.22-1.12)	
60 years and above	0.60 (0.18-1.95)	0.48 (0.13-1.73)	
Sex			
Male	1	1	
Female	1.23 (0.76-1.97)	1.39 (0.85-2.27)	
Marital status			0.003
Married	1	1	
Common-law/ with a partner	0.97 (0.41-2.29)	0.86 (0.31-2.37)	
Widowed	0.47 (0.12-1.83)	0.63 (0.15-2.85)	
Divorced or Separated	0.62 (0.32-1.21)	<b>0.38</b> (0.19-0.74)**	
Single/ never married	1.22 (0.79-1.90)	1.10 (0.66-1.84)	
Highest level of education <secondary< td=""><td>1</td><td>X</td><td></td></secondary<>	1	X	
Secondary grad	0.82 (0.34-1.96)	Λ	
Some post-secondary	1.52 (0.82-2.80)		
Post-secondary grad	1.28 (0.69-2.39)		
Dwelling owned by a household member			
No	1	1	
Yes	<b>0.63</b> (0.42-0.94)*	0.69 (0.44-1.07)	
History of chronic condition			
No	1	1	
Yes	1.57 (0.98-2.51)	1.32 (0.80-2.18)	
Self esteem index	1	v	
Self-esteem index <18 Self-esteem index = 18	0.81 (0.46-1.41)	X	
Self-esteem index = 16 Self-esteem index 19-22	0.69 (0.41-1.14)		
Self-esteem index 23-24	0.72 (0.40-1.30)		
Mastery index			0.01
Mastery index <17	1	1	
Mastery index 17-19	<b>0.48</b> (0.25-0.91)*	<b>0.47</b> (0.25-0.90)*	
Mastery index 20-21	0.66 (0.37-1.16)	0.68 (0.38-1.25)	
Mastery index 22-28	0.73 (0.41-1.28)	0.82 (0.48-1.40)	
Type of smoker			0.03
Never Smoked	1	1	
Daily	1.35 (0.83-2.20)	1.15 (0.70-1.89)	
Former daily/ Occasionally but former daily	1.29 (0.74-2.24)	1.28 (0.74-2.22)	
Always/ former occasional	0.33 (0.08-1.35)	<b>0.23</b> (0.06-0.95)*	
Recent life events scores			0.51
No recent life events	1	1	
<3 recent life events	1.24 (0.79-1.95)	1.09 (0.69-1.72)	
3 or more recent life events	1.53 (0.86-2.72)	0.90 (0.49-1.66)	
Childhood and adult stress index			0.58
No traumatic events	1	1	
<3 traumatic events	1.18 (0.69-2.00)	1.30 (0.78-2.19)	
3 or more traumatic events	<b>1.86</b> (1.09-3.19)*	1.32 (0.74-2.37)	
Perceived social support index		1	0.002
No social support	1	1	
Minimal social support	0.38 (0.08-1.70) <b>0.24</b> (0.08-0.74)*	0.27 (0.05-1.32)	
Some social support Adequate social support	0.24 (0.08-0.74)* 0.64 (0.30-1.38)	<b>0.20</b> (0.07-0.57)* 0.52 (0.24-1.14)	
	0.07 (0.50-1.50)	0.32 (0.24-1.14)	
Number of weeks felt depressed Felt depressed for <6 weeks	1	v	
Felt depressed for 6-52 weeks	1.12 (0.74-1.68)	X	
i on depressed for 0-32 weeks	1.12 (0.77 1.00)		

Family stress index			0.21
No stress	1	1	
Some stress	<b>1.70</b> (1.13-2.56)**	1.27 (0.82-1.98)	
Stress overload	1.00 (0.39-2.58)	0.53 (0.20-1.45)	
Activities prevented by pain			0.001
No pain or discomfort	1	1	
Pain does not prevent activities	1.02 (0.39-2.64)	0.63 (0.22-1.77)	
Pain prevents few activities	<b>2.70</b> (1.67-4.39)**	<b>2.24</b> (1.39-3.63)**	
Pain prevents some activities	<b>2.19</b> (1.15-4.16)*	1.89 (0.94-3.78)	
Pain prevents most activities	1.85 (0.88-3.89)	<b>2.23</b> (1.08-4.62)*	

a – adjusted in a multivariate model

#### 6.5 Discussion

#### 6.5.1 Alcohol dependence

This study showed the risk for persistence or recurrence of major depression was three times higher with concurrent alcohol dependence. This supports the evidence that comorbidity is one of the strongest predictors of persistent or recurrent major depression (Spijker & Nolen, 1998; Mueller, et al., 1994; Burcusa & Iacono, 2007; Barkow, et al., 2003; Segal, Pearson, & Thase, 2003). This also supports the evidence of the adverse effects of substance use disorders on the course of severe mental illness (Owen, Fischer, Booth, & Cuffel, 1996; Dixon, McNary, & Lehman, 1998; Mueser, Bellack, & Blanchard, 1992; Volkow, Baler, Compton, & Weiss, 2014; Hobbs, Kushner, Lee, Reardon, & Maurer, 2011). Alcohol dependence could increase the risk of persistent or recurrent depression by increasing the likelihood of symptom exacerbation, decreased social functioning and treatment nonadherence (Owen, Fischer, Booth, & Cuffel, 1996; Dixon, McNary, & Lehman, 1998; Mueser, Bellack, & Blanchard, 1992; Burcusa & Iacono, 2007).

Several possible mechanisms postulated for the co-occurrence of alcohol dependence and major depression could explain the findings of this study. However, two theories receive more recognition: the disorder inducing theory and overlapping predisposition theory. The disorder inducing theory believes one disorder causes the other and lends itself to the self-mediation theory, where major depression is being treated with alcohol to suppress symptoms (Khantzian, 1985; Merikangas, et al., 2008; Maremmani, Perugi, Pacini, & Akiskal, 2006; MacDonald, Baker, Stewart, & Skinner, 2000). In contrast, in substance-induced mood disorder, major

x – lost in multivariate analysis

Significant values are marked in bold print

<sup>\*</sup> p-value < =0.05

<sup>\*\*</sup> p-value < 0.001

<sup>&</sup>lt; Secondary-less than secondary education; Secondary grad-secondary education graduate; Some post sec – some post secondary education; Post-secondary grad – post secondary education graduate

depression becomes a consequence of alcohol dependence (American Psychiatric Association, 2000). The overlapping predisposition consists of the idea of a common underlying vulnerability to alcohol dependence and major depression. This common vulnerability may be genetic and/or environmental (Goldman, Orozi, & Ducci, 2005; Kendler, Prescott, Myers, & Neale, 2003) with possible predisposition of individuals high in the vulnerability to not only the recurrent major depressive episodes, but also to the significant psychosocial risk factors that often accompany recurrence or persistence such as the co-occurrence of alcohol dependence (Canadian Centre on Substance Abuse, 2009; Edvardsen, et al., 2008; Agrawal & Lynskey, 2014; Li & Burmeister, 2009; Stewart & Conrod, 2008b; Agrawal & Lynskey, 2008; Burcusa & Iacono, 2007).

Irrespective of the pathway involved in causing the comorbid occurrence of major depression and alcohol dependence, once it is formed, a vicious cycle where one disorder maintains or worsens the other, may have been triggered (Stewart & Conrod, 2008; Stewart & Conrod, 2008b). In other words, if one were to treat one disorder without addressing the other, the risk of relapse, recurrence, or persistence would be very high (Canadian Centre on Substance Abuse, 2009; Stewart & O'Connor, 2009; Foa & Kozak, 1986; Forbes, Creamer, Hawthorne, Allen, & McHugh, 2003; Bruce, et al., 2005; Kushner, et al., 2005; Driessen, et al., 2001; Book, McNeil, & Simpson, 2005) resulting in increased health care utilization and costs (Willinger, Lenzinger, Hornik, Fischer, & Meszaros, 2002).

#### 6.5.2 Other risk factors

Childhood and adult stress index was associated with an increased risk for persistent or recurrent major depression. This prospective finding which is a measure of the number of traumatic events respondents have been exposed to during their childhood, adolescence or adulthood, is in line with previous findings (Garcia-Toro, et al., 2013; Johnstone, et al., 2009; Klein, et al., 2009; Perez-Fuentes, et al., 2013; Sugaya, et al., 2012). Traumatic events such as physical and sexual abuse increase the prevalence, risk, and chronicity of depression (Perez-Fuentes, et al., 2013; Klein, et al., 2009). Physiologic dysregulation which results from stressful events during development also increases the risk of chronic conditions such as depression (Friis, Wittchen, Pfister, & Lieb, 2002; Gonzalez, et al., 2012; Choi, DiNitto, Marti, & Choi, 2017; Merrick, et al., 2017) and possibly treatment resistance (Klein, et al., 2009; Nemeroff, et al., 2003; Perez-Fuentes, et al., 2013; Sugaya, et al., 2012). Parental psychopathology, abuse, and the

resultant chaotic family environment could interfere with normal childhood development, coping mechanisms and self-esteem leading to future and severe psychopathology (Garcia-Toro, et al., 2013).

Consistent with previous findings, pain, smoking, lack of social support, low mastery or low self-esteem were associated with persistent or recurrent depression (Patten, et al., 2010; Bottomley, et al., 2010; Burcusa & Iacono, 2007; Spijker, Bijl, De Graaf, & Nolen, 2000; Keitner, Ryan, Miller, & Norman, 1992). Social vulnerability factors such as education and socioeconomic status were not associated with persistence or recurrence, consistent with findings from the Netherlands (Spijker, et al., 2004), but inconsistent with findings from the USA (Keller, 1994; Sargeant, Bruce, Florio, & Weismann, 1990; Mueller, et al., 1996). This may reflect the income inequality in these countries with the US having more income inequality than the Netherlands and Canada (The Conference Board of Canada, 2018).

The risk of persistent or recurrent depression was increased in females after 6years of follow-up, consistent with previous findings (Sargeant, Bruce, Florio, & Weismann, 1990; Keitner, Ryan, Miller, & Norman, 1992) but after 16years of follow-up, gender became a confounder. Age was not a determinant of persistent depression contrary to previous findings (Spijker, Bijl, De Graaf, & Nolen, 2000; Sargeant, Bruce, Florio, & Weismann, 1990; Spijker, et al., 2004) but a confounder. There was no association between the duration of the most recent episode (number weeks depressed) and persistent depression. This was consistent with previous findings of no associated risk of recurrence with the duration of the index episode (Burcusa & Iacono, 2007; Kaminski & Garber, 2002; O'Leary, Costello, Gormley, & Webb, 2000). This finding can be explained by the fact that the index episode may not be the first episode and results may simply be reflecting treatment response of participants (Gonzales, Lewinsohn, & Clarke, 1985). Also, our findings may be affected by recall bias.

One of the strengths of this study is that this prospective analysis was based on a nationally representative sample of the Canadian population giving an inference among individuals irrespective of their health-seeking behaviors and severity of their conditions. The diagnoses of alcohol dependence and MDE were derived using structured diagnostic instruments based on DSM III-R criteria. Limitations of this study include the loss to follow-up. Diagnosis of depression and alcohol dependence were interview-based, possibly introducing recall bias.

Assessing participants characteristics at baseline as an indication for persistence or recurrence over a long time (6 years and 16 years) is a drawback in this analysis. In addition, an important determinant of prognosis, the severity of the index MDE, was not assessed in the data.

#### 6.6 Conclusion

The significant overlap in the mechanisms leading to alcohol dependence and major depression, the adverse effects of dependence on the course of major depression and the increased health care utilization caused by this comorbidity, is a public health concern. It is therefore of utmost importance to treat both disorders simultaneously to improve treatment outcome and reduce health care costs.

#### References

- Agrawal, A., & Lynskey, M. (2014). Cannabis controversies: how genetics can inform the study of comorbidity. *Addiction*, *109*, 360-370.
- Agrawal, A., & Lynskey, M. T. (2008). Are there genetic influences on addiction: Evidence from family, adoption and twin studies. *Addiction*, 103(7), 1069-81.
- Alpert, J. E., Maddocks, A., Rosenbaum, J. F., & Fava, M. (1994). Childhood psychopathology retrospectively assessed among adults with early onset major depression. *Journal of Affective Disorders*, 31, 165-171.
- American Psychiatric Association. (2000). *Diagnostic and Statistical Manual of Mental Disorders. Text Revision Fourth.* Washington, D. C.: American Psychiatric Association.
- Balkrishnan, R., Joish, V. N., Yang, T., Jayawant, S. S., & Mullins, C. D. (2008). The economic burden associated with SSRI treatment failure in a managed care population. *Journal of Medical Economics*, 11, 601-610.
- Barkow, K., Maier, W., Ustun, T. B., Gansicke, M., Wittchen, H. U., & Heun, R. (2003). Risk factors for depression at 12-month follow-up in adult primary health care patients with major depression: an international prospective study. *Journal of Affective Disorders*, 76, 157-169.
- Berkson, J. (1946). Limitations of the application of the 4-fold table analyses to hospital data. *Biometrics*, 2, 47-53.
- Blanco, C., Okuda, M., Markowitz, J. C., Liu, S. M., Grant, B. F., & Hasin, D. S. (2010). The epidemiology of chronic major depressive disorder and dysthymic disorder: results from the National Epidemiologic Survey on Alcohol and Related Conditions. *Journal of Clinical Psychairty*, 71, 1645-1656.
- Book, S. W., McNeil, R. B., & Simpson, K. N. (2005). Treating alcoholics with a co-occurring anxiety disorder: A Markov model to predict long term costs. *Journal of Dual Diagnosis*, 1, 53-62.
- Bottomley, C., Nazareth, I., Torres-Gonzalez, F., Svab, I., Maaroos, H.-I., Geerlings, M. I., . . . King, M. (2010). Comparion of risk factors for the onset and maintenace of depression. *Br. J. Psychiatry*, 196(1), 13-17.
- Brière, F. N., Rohde, P., Seeley, J. R., & Daniel Klein, D. (2014). Comorbidity Between Major Depression and Alcohol Use Disorder From Adolescent to Adulthood. *Compr Psychiatry*, 55(3), 526-533.
- Britton, P. C., Stephens, B., Wu, J., Kane, C., Gallegos, L. A., Tu, X., & Conner, K. R. (2015). Comorbid depression and alcohol use disorders and prospective risk for suicide attampt in the year following inpatient hospitalization. *Journal of Affective Disorders*, 187, 151-155.

- Brown, G. W., & Moran, P. (1994). Clinical and psychosocial origins of chronic depressive episodes: I. A community survey. *Br. J. Psychiatry*, *165*, 447-456.
- Brown, G. W., Harris, T. O., Hepworth, C., & Robinson, R. (1994). Clinical and psychosocial origins of chronic depressive episodes: II. A patient enquiry. *Br. J. Psychaitry*, *165*, 457-465.
- Brown, S. A., & Schuckit, M. A. (1988). Changes in depression among abstinent alcoholics. *J Stud Alcohol*, 49, 412-417.
- Bruce, S. E., Yonkers, K. A., Otto, M. W., Eisen, J. L., Weisberg, R. B., Pagano, M., . . . Keller, M. B. (2005). Influence of psychiatric comorbidity on recovery and recurrence in generalized anxiety disorder, social phobia, and panis disorder: A 12-year prospective study. *American Journal of Psychaitry*, *162*, 1179-1187.
- Burcusa, S. L., & Iacono, W. G. (2007). Risk of Recurrence in Depression. *Clin Psychol Rev*, 27(8), 959-985.
- Canadian Centre on Substance Abuse. (2009). Substance Abuse in Canada: concurrent disorders. Ottawa, ON: Canadian Centre on Substance Abuse.
- Choi, N. G., DiNitto, D. M., Marti, C. N., & Choi, B. Y. (2017). Association of adverse childhood experiences with lifetime mental and substance use disorders among men and women aged 50+ years. *International Psychogeriatric Association*, 29(3), 359-372.
- Cornelius, J. R., Salloum, I. M., Mezzich, J., Cornelius, M. D., Fabrega, H., & Ehler, J. G. (1995). Disproportionate suicidality in patients with comorbid major depression and alcoholism. *Am. J. Psychiatry*, *152*, 358-364.
- Coryell, W., Endicott, J., & Keller, M. (1991). Predictors of relapse into major depressive disorder in a nonclinical population. *American Journal of Psychiatry*, *148*(10), 1353-1358.
- de Maat, S. M., Dekker, J., Schoevers, R. A., & de Jonghe, F. (2007). Relative efficacy of psychotherapy and combined therapy in the treatment of depression: a meta-analysis. *European Psychiatry*, 22, 1-8.
- Dixon, L., McNary, S., & Lehman, A. (1998). Remission of substance use disorder among psychiatric inpatients with mental illness. *American Journal of Psychiatry*, 155, 239-243.
- Driessen, M., Meier, S., Hill, A., Wetterling, T., Lange, W., & Junghanns, K. (2001). The course of anxiety, depression and drinking behaviors after completed detoxification in alcoholics with and without co-morbid anxiety and depressive disorders. *Alcohol and Alcoholism*, *36*, 249-255.
- Edvardsen, J., Torgersen, S., Røysamb, E., Lygren, S., Skre, I., Onstad, S., & Oien, P. A. (2008). Heritability of bipolar spectrum disorders. Unity or heterogeneity? *Journal of Affective Disorders*, 106(3), 229-40.

- Foa, E. B., & Kozak, M. J. (1986). Emotional processing of fear: Exposure to corrective information. *Psychological Bulletin*, *99*, 20-35.
- Forbes, D., Creamer, M., Hawthorne, G., Allen, N., & McHugh, T. (2003). Comorbidity as a predictor of symptom change after treatment in combat-related posttraumatic stress disorder. *Journal of Nervous and Mental Disease*, 191, 93-99.
- Fostick, L., Silberman, A., Beckman, M., Spivak, B., & Amital, C. (2010). The economic impact of depression: resistance or severity? . *European Neuropsychopharmacology*, 20, 671-675.
- Friis, R., Wittchen, H., Pfister, H., & Lieb, R. (2002). Life events and changes in the course of depression in young adults. *European Psychiatry*, *17*, 241-253.
- Furukawa, T. A., Kiturama, T., & Takahashi, K. (2000). Time to recovery of an inception cohort of hitherto untreated unipolar depressive episodes. *Br. J. Psychiatry*, *177*, 331-335.
- Garcia-Toro, M., Rubio, J. M., Gili, M., Roca, M., Jin, C. J., Liu, S.-M., . . . Blanco, C. (2013). Persistence of chronic major depression: A national prospective study. *Journal of Affective Disorders*, 151, 306-312.
- GBD 2016 Alcohol Collaborators. (2018). Alcohol use and burden for 195 countries and territories, 1990-2016: a systematic analysis for the Global Burden of Disease Study 2016. *Lancet*, 392, 1015-35.
- GBD 2016 Disease and Injury Incidence and Prevalence Collaborators. (2017). Global, regional, and national incidence, prevalence, and years lived with disability for 328 diseases and injuries for 195 countries, 1990-2016: a systematic analysis for the Global Burden of Disease Study 2016. *Lancet*, 390, 1211-59.
- GBD 2016 Risk Factors Collaborators. (2017). Global, regional, and national comparative risk assessment of 84 behavioural, environmental and occupational, and metabolic risk or clusters of risks, 1990-2016: a systematic analysis for the Global Burden of Disease Study 2016. *Lancet*, 390, 1345-422.
- Gilman, S. E., & Abraham, H. D. (2001). A longitudinal study of the order of ondet of alcohol dependence and major depression. *Drug Alcohol Depend*, 63, 277-286.
- Goldman, D., Orozi, G., & Ducci, F. (2005). The gentics of addictions: Uncovering the genes. *Nature Reviews Genetics*, 6, 521-532.
- Gonzales, L. R., Lewinsohn, P. M., & Clarke, G. N. (1985). Longitudinal follow-up of unipolar depressives: An investigation of predictors to relapse. *Journal of Consulting and Clinical Psychology*, *53*(4), 461-469.
- Gonzalez, A., Boyle, M. H., Kyu, H. H., Georgiades, K., Duncan, L., & MacMilan, H. L. (2012). Childhood and family influences on depression, chronic physical conditions, and their comorbidity: findings from the Ontario Child Health Study. *Journal of Psychiatric Research*, 46, 1475-1482.

- Grant, B. F., & Harford, T. C. (1995). Comorbidity between DSM-IV alcohol use disorders and major depression: results of a national survey. *Drug Alcohol depend.*, *39*, 197-206.
- Grant, B. F., Dawson, D. A., Stinson, F. S., Chou, P. S., Dufour, M. C., & Pickering, R. P. (2004a). The 12-month prevalence and trends in DSM-IV alcohol abuse and dependence: United States, 1991-1992 and 2001-2002. *Drug Alcohol and Dependence*, 74, 223-234.
- Grant, B. F., Goldstein, R. B., Saha, T. D., Chou, S. P., Jung, J., Zhang, H., . . . Hasin, D. S. (2015). Epidemiology of DSM-5 Alcohol use disorder. Results from the National Epidemiologic Survey on Alcohol and Related Conditions III. *JAMA Psychiatry*, 72(8), 757-766.
- Grant, B. F., Stinson, F. S., Dawson, D. A., Chou, P., Dufour, M. C., & Compton, W. (2004b). Prevalence and co-occurrence of substance use disorders and independent mood and anxiety disorders: results from the national epidemiologic survey on alcohol and related conditions. *Arch. Gen. Psychiatry*, *61*, 807-816.
- Hasin, D. S., Liu, X., Nunes, E., McCloud, S., Samet, S., & Endicott, J. (2002). Effects of major depression on remission and relapse of substance dependence. *Arch. Gen. Psychiatry*, 59, 375-380.
- Hobbs, J. D., Kushner, M. G., Lee, S. S., Reardon, S. M., & Maurer, E. W. (2011). Meta-Analysis of Supplemental Treatment for Depressive and Anxiety Disorders in Patients being Treted fo Alcohol Dependence. *Am J Addict*, 20(4), 319-329.
- Holzel, L., Harter, M., Reese, C., & Kriston, L. (2011). Risk factors of chronic depression a systematic review. *Journal of Affective Disorders*, 129, 1-13.
- Johnstone, J. M., Luty, S. E., Carter, J. D., Mulder, R. T., Frampton, C. M., & Joyce, P. R. (2009). Childhood neglect and abuse as predictors of antidepressant response in adult depression. *Depression and Anxiety*, 26, 711-717.
- Judd, L. L. (1997). The Clinical course of unipolar major depressive disorders. Commentary. *Arch. Gen. Psychiatry*, *54*, 989-991.
- Judd, L. L., Akiskal, H. S., Zeller, P. J., Paulus, M., Leon, A. C., Maser, J. D., . . . Keller, M. B. (2000). Psychosocial disability during the long-term course of unipolar major depressive disorder. *Archives of General Psychiatry*, *57*, 375-380.
- Kaminski, K. M., & Garber, J. (2002). Depressive spectrum disorders in high-risk adolescents: Episode duration and predictors of time to recovery. *Journal of the American Academy of Child and Adolescent Psychiatry*, 41(4), 410-418.
- Kaufmann, C. N., Chen, L.-Y., Crum, R. M., & Mojtabai, R. (2014). Treatment Seeking and Barriers to Treatment for Alcohol Use in Persons with Alcohol Use Disorders and Comorbid Mood or Anxiety Disorders. *Soc Psychiatry Psychiatr Epidemiol*, 49(9), 1489-1499.

- Keitner, G. I., Ryan, C. E., Miller, I. W., & Norman, W. H. (1992). Recovery and major depression: factors associated with twelve month outcome. *Am. J. Psychiatry*, *149*, 93-99.
- Keller, M. B. (1994). Depression: a long term illness. Br. J. Psychiatry, 165(suppl. 26), 9-15.
- Kendler, K. S., Prescott, C. A., Myers, J., & Neale, M. C. (2003). The structure of genetic and environmental risk factors for common psychiatric and substance use diorders in men and women. *Archives of Psychiatry*, 60(9), 929-37.
- Kessing, L. V. (2004). Severity of depressive episodes according to ICD-10: Prediction of risk of relapse and suicide. *British Journal of Psychiatry*, 184, 153-156.
- Kessler, R. C., Chiu, W. T., Demler, R. O., Merikangas, K., & Walters, E. E. (2005). Prevalence, severity, and comorbidity of 12-month DSM-IV disorders in the national Comorbidity Survey Replication. *Arch. Gen. Psychiatry*, 62(6), 617-627.
- Kessler, R. C., Crum, R. M., Warner, L. A., Nelson, C. B., Schulenberg, J., & Anthony, J. C. (1997). Lifetime co-occurrence of DSM-III-R alcohol abuse and dependence with other psychiatric disorders in the National Comorbidity Survey. *Arch Gen Psychiatry*, *54*, 313-321.
- Kessler, R. C., Nelson, C. B., McGonagle, K. A., Liu, J., Swartz, M., & Blazer, D. G. (1996). Comorbidity of DSM-III-R major depressive disorder in the general population: results from the US National Comorbidity Survey. *British Journal of Psychiatry Supplement*, 17-30.
- Khantzian, E. J. (1985). The self-medication hypothesis of addictive disorders: Focus on heroin and cocaine dependence. *American Journal of Psychiatry*, *142*, 1259-1264.
- Klein, D. N., Arnow, B. A., Barkin, J. L., Dowling, F., Kocsis, J. H., Leon, A. C., . . . Wisniewski, S. R. (2009). Early adversity in chronic depression: clinical correlates and response to pharmacotherapy. *Depression and Anxiety*, 26, 710-710.
- Klein, D., Schwartz, J., Rose, S., & Leader, J. (2000). Five-year course and outcome of dysthymic disorder: a prospective, naturalistic follow-up study. *American Journal of Psychiatry*, 157, 931.
- Kupfer, D. J., Frank, E., & Wamhoff, J. (1996). Mood disorders: Update on prevention of recurrence. In C. Mundt, & M. J. Goldstein, *Interpersonal factors in the origin and course of affective disorders* (pp. 289-302). London, England: Gaskell/ Royal College of Psychiatrists.
- Kushner, M. G., Abrams, K., Thuras, P., Hanson, K., Brekke, M., & Sletten, S. (2005). Follow up study of anxiety disorder and alcohol dependence in co-morbid patients. *alcoholism: Clinacl and Experimental Research*, 29, 1432-1443.
- Lépine, J.-P., & Briley, M. (2011). The increasing burden of depression. *Journal of Neuropsychiatric Disease and Treatment*, 7 (Suppl 1), 3-7.

- Li, M. D., & Burmeister, M. (2009). New insights into the genetics of addiction. *Nature Reviews Genetics*, 10, 225-231.
- Lynskey, M. T. (1998). The comorbidity of alcohol dependence and affective disorders: treatment implications. *Drug and Alcohol Dependence*, *52*, 201-209.
- MacDonald, A. B., Baker, J. M., Stewart, S. H., & Skinner, M. (2000). Effects of alcohol on the response to hyperventilation of participants high and low in anxiety sensitivity. *Alcoholism: Clinical and Experimental Research*, 24, 1656-1665.
- Maremmani, I., Perugi, G., Pacini, M., & Akiskal, H. S. (2006). Toward a uniatry perspective on the bipolar spectrum and substance abuse: Opiate addiction as a pardigm. *Journal of Affective Disorders*, 93(1-3), 1-12.
- McFarland, B., & Klein, D. (2005). Mental health service use by patients with dysthymic disorder: treatment use and dropuout in a 71/2-years naturalis follow-up study. *Comprehensive Psychaitry*, 46, 246-253.
- Merikangas, K. R., Herrell, R., Swendsen, J., R, Rössler, W., Ajdacic-Gross, V., & Angst, J. (2008). Specificity of Bipolar Spectrum Conditions in the Comorbidity of Mood and Substnace Use Disorders: Results from The Zurich Cohort Study. *Archives of General Psychiatry*, 65(1), 47-52.
- Merrick, M. T., Ports, K. A., Ford, D. C., Afifi, T. O., Gershoff, E. T., & Grogan-Kaylor, A. (2017). Unpacking the impact of adverse childhood experiences on adult mental health. *Child Abuse & Neglect*, 69, 10-19.
- Miller, N. S., Klamen, D., Hoffman, N. G., & Flaherty, J. A. (1996). Prevalence of depression and alcohol and other drug dependence in addictions treatment populations. *Journal of Psychoactive Drugs*, 28, 111-124.
- Mueller, T. I., Keller, M. B., Leon, A. C., Solomon, D. A., Shea, M. T., Coryell, W., & Endicott, J. (1996). Recovery after 5 years of unremitting major depressive disorder. *Arch. Gen. Psychiatry*, *53*, 794-799.
- Mueller, T. I., Lavori, P. W., Keller, M. B., Swartz, A., Warshaw, M., Hasin, D., . . . Akiskal, H. l. (1994). Prognostic effect of the variable course of alcoholism on the 10-year course of depression. *Am. J. Psychiatry*, *151*, 701-706.
- Mueser, K. T., Bellack, A. S., & Blanchard, J. J. (1992). Comorbidity of schizophrenia and substance abuse: implications for treatment. *Journal of Consulting and Clinical Psychlogy*, 60, 845-856.
- Nemeroff, C. B., Heim, C. M., Thase, M. E., Klein, D. N., Rush, A. J., Schatzberg, A. F., . . . Keller, M. B. (2003). Differential responses to psychotherapy versus pharmacotherapy in patients with chronic forms of major depression and childhood trauma. . *Proceedings of the National Academy of Sciences of the United States of America*, 100, 14293-14296.

- Odlaug, B. L., Gual, A., DeCourcy, J., Perry, R., Pike, J., Heron, L., & Rehm, J. (2016). Alcohol Dependence, Co-occurring Conditions and Attributable Burden. *Alcohol and Alcoholism*, 51(2), 201-209.
- O'Leary, D., Costello, F., Gormley, N., & Webb, M. (2000). Remission onset and relapse in depression: An 18-month prospective study of course for 100 first admission patients. *Journal of Affective Disorders*, 57, 159-171.
- Olfson, M., Liu, S. M., Grant, B. F., & Blanco, C. (2012). Influence of comorbid mental disorders on time to seeking treatment for major depressive disorder. *Medical Care*, 50, 227-232.
- Ormel, J., & Neeleman, J. (2000). Towards a dynamic stress-vulnerability model of depression. The role of neuroticism, life events and gender. In T. Harris (Ed.), *Where Inner and Outer Worlds Meet* (pp. 151-169). London: Routledge.
- Ormel, J., Oldehinkel, T., Brilman, E., & van den Brink, W. (1993). Outcome of depression and anxiety in primary care. A three-wave study of psychopathology and disability. *Arch. Gen. Psychiatry*, *50*, 759-766.
- Owen, R. R., Fischer, E. P., Booth, B. M., & Cuffel, B. J. (1996). Medication noncompliance and substance abuse among patients with schizophrenia. *Psychiatric Services*, 47, 853-858.
- Patten, S. B., Wang, J. L., Williams, J. V., Lavorato, D. H., Khaled, S. M., & Bulloch, A. G. (2010). Predictors of the Longitudinal Course of Major Depression in a Canadian Population Sample. *Canadian Journal of Psychiatry*, 55(10), 669-675.
- Paykel, E. S., Cooper, Z., Ramanda, R., & Hayhurst, H. (1996). Life events, social support and marital relationships in the outcome of severe depression. *Psychol. Med.*, 26, 121-133.
- Perez-Fuentes, G., Olfson, M., Villegas, L., Morcillo, C., Wang, S., & Blanco, C. (2013). Prevalence and correlates of child sexual abuse: a national study. *Comrehensive Psychiatry*, *54*, 16-27.
- Petrakis, I. L., Gonzalez, G., Rosenheck, R., & Krystal, J. H. (2002). Comorbidity of alcoholism and psychiatric disorders: an overview. *Alcohol Res Health*, 26, 81-89.
- Preuss, U. W., Schuckit, M. A., Smith, T. L., Danko, G. R., Dasher, A. C., Hesselbrock, M. N., . . . . Nurnberger, J. I. (2002). A comparison of alcohol-induced and independent depression in alcoholics with histories of suicide attempts. *J Stud Alcohol*, *63*, 498-502.
- Ramana, R., Paykel, E. S., Cooper, Z., Hayhurst, H., Saxty, M., & Surtees, P. G. (1995). Remission and Relpase in major depression: a two year prospective follow-up study. *Psychol. Med*, *25*, 1161-1170.
- Regier, D. A., Farmer, M. E., Rae, D. S., Locke, B. Z., Keith, S. J., & Judd, L. L. (1990). Comorbidity of mental disorders with alcohol and other drug abuse. *JAMA*, 264, 2511-2518.

- Rush, A. J., Warden, D., Wisniewski, S. R., Fava, M., Trivedi, M. H., Gaynes, B. N., & Nierenberg, A. A. (2009). STARD: revising conventional wisdom. *CNS Drugs*, 23, 627-647.
- Salloum, I. M., & Thase, M. E. (2000). Impact of substance abuse on the course and treatment of bipolar disorder. *Bipolar Disord*, 2, 269-280.
- Sargeant, J. K., Bruce, M. L., Florio, L. P., & Weismann, M. M. (1990). Factors associated with 1-year outcome major depression in the community. *Arch. Gen. Psychiatry*, 47, 519-526.
- Schuckit, M. A., Tipp, J. F., Bucholz, K. K., Nurnberger, J. I., Hesselbrock, V. M., & Crowe, R. R. (1997). The lifetime rates of three major mood disorders and four major anxiety disorders in alcoholics and controls. *Addiction*, *92*(10), 1289-304.
- Scott, J., Eccleston, D., & Boys, R. (1992). Can we predict the persistence of depression? *Br.J. Psychiatry*, *161*, 633-637.
- Segal, Z. V., Pearson, J. L., & Thase, M. (2003). Challenges in preventing relapse in major depression: Report of a National Institute of Mental Health Workshop on state science of relapse prevention in major depression. *Journal of Affective Disorders*, 77, 97-108.
- Simpson, B. H., Nee, J. C., & Endicott, J. (1997). First-episode major depression; few sex differences in course. *Arch. Gen. Psychiatry*, *54*, 633-639.
- Spijker, J., Bijl, R. V., De Graaf, R., & Nolen, W. A. (2000). Determinants of poor 1-year outcome of DSM-III-R major depression in the general population: results from the Netherlands Mental Health Survey and Incidence Study (NEMESIS). *Acta Psychiatr. Scand.*, 103, 122-130.
- Spijker, J., de Graaf, R., Bijl, R., Beekman, A. T., Ormel, J., & Nolen, W. A. (2004). Determinants of persistence of major depressive episodes in the general population. Results from the Netherlands Mental Health Survey and Incidence Study (NEMESIS). *Journal of Affective Disorders*, 81, 231-240.
- Spijker, K., & Nolen, W. A. (1998). Voorspellende factoren voor chroniciteit vab een depressie. Een Literattronderzoek. *Tijdschr. Psychiatrie*, 40, 696-708.
- Statistics Canada. (2009). *National Population Health Survey Household Component Cycle 1 to* 9 (1994/1995 to 2006/2007) *Longitudinal documentation*. Ottawa, ON: Statistics Canada.
- Statistics Canada. (2012). *National Population Health Survey: Household Component, Longitudinal (NPHS)*. Retrieved November 1, 2017, from http://www23.statcan.gc.ca/imdb/p2SV.pl?Function=getSurvey&SDDS=3225
- Stewart, S. H., & Conrod, P. J. (2008). *Anxiety and substance use disorders: The vicious cycle of comorbidity*. New York: Springer.
- Stewart, S. H., & Conrod, P. J. (2008b). Anxiety disorder and substance use disorder comorbidity: Common themes and future directions. In S. H. Stwaert, & P. J. Conrod

- (Eds.), Anxiety and substance use disorder: The vicoius cycle of co-morbidity (pp. 239-257). New York: Springer.
- Stewart, S. H., & O'Connor, R. M. (2009). Treating anxiety disorders in the context of concurrent substance misuse. In D. Sookman, & R. Leahy (Eds.), *Treatment of Resistent Anxiety Disorders* (pp. 291-323). New York: Routledge.
- Sugaya, L., Hasin, D. S., Olfson, M., Lin, K. H., Grant, B. F., & Blanc, C. (2012). Child physical abuse and adult mental health: a national study. *Journal of traumatic Stress*, 25, 384-392.
- Sullivan, L. E., Fiellin, D. A., & O'Connor, P. G. (2005). The prevalence and impact of alcohol problms in major depression: a systematic review. *Am. J. Med*, *118*, 330-341.
- Swendson, J. D., & Merikangas, K. R. (2000). The comorbidity of depression and substance use disorders. *Clinical Psychology Review*, 20(2), 173-189.
- Szádóczky, E., Fazekas, I., Rihmer, Z., & Arató, M. (1994). The role of psychosocial and biological variables in separating chronic and non-chronic major depression and early-late-onset dysthymia. *Journal of Affective Disorders*, 32, 1-11.
- The Conference Board of Canada. (2018). *Income inequality -Society Provincial Rankings How Canada Performs*. Retrieved April 28, 2018, from http://www.conferenceboard.ca/hcp/provincial/society/income-inequality.aspx
- Volkow, N. D., Baler, R. D., Compton, W. M., & Weiss, S. R. (2014). Adverse health effects of marijuana use. *N Engl J Med*, *370*(23), 2219-2227.
- Willinger, U., Lenzinger, E., Hornik, K., Fischer, G. S., & Meszaros, K. (2002). Anxiety as a predictor of relapse in detoxified alcohol-dependent patients. *Alcohol and Alcoholism*, *37*(6), 609-612.
- World Health Organization. (2004). *The global burden of disease*. Retrieved 07 22, 2015, from http://www.who.int/healthinfo/global\_burden\_disease/2004\_report\_update/en/index.html.
- Wu, L., Kouzis, A. C., & Leaf, P. J. (1999). influence of comorbid alcohol and psychiatric disorders on utilization of mental health services in the National Comorbidity Survey. *American Journal of Psychiatry*, *156*, 1230-1236.

# Appendix A. Loss to follow-up

Table A.1 Association of predictor variables and missingness in MDE at cycle 4 and 9  $\,$ 

Variables	Chi square p-value	
	MDE at cycle 4	MDE at cycle 9
Province of residence	0.59	0.75
Age	0.93	0.74
Sex	0.86	0.98
Marital status	0.43	0.05
Educational status	0.79	0.19
Income	0.53	0.35
History of chronic disease	0.91	0.29
Recent life events scores	0.25	0.65
Childhood and adult stress index	0.05	0.04
Dwelling owned	0.21	0.29
Alcohol dependence	0.88	0.25
Self esteem index	0.36	0.75
Mastery index	0.96	0.72
Number of weeks felt depressed	0.11	0.91
Perceived social support	0.06	0.23
Type of smoker	0.94	0.52
Pain preventing activities	0.53	0.42
Family stress index	0.04	0.22

MDE – major depressive episode

# CHAPTER 7. A SYSTEMATIC REVIEW AND META-ANALYSIS OF COMORBID SUBSTANCE USE DISORDERS, CANNABIS USE DISORDERS WITH MAJOR DEPRESSION

#### 7.1 Introduction

Substance use disorders (SUDs) are highly co-morbid with other psychiatric disorders in both the general population and in patient populations (Buckley & Brown, 2006; Compton, Thomas, Stinson, & Grant, 2007; Conway, Montoya, & Compton, 2007; de Leon & Diaz, 2005; Grant, et al., 2004; Jane-Liopis & Matytsina, 2006; Kessler, et al., 2003; Regier, et al., 1990) and are usually associated with poor treatment outcomes resulting in severe illnesses and increased health service utilization (Kessler, et al., 1994; Kessler R., 2004; Merikangas & Gelernter, 1990). Epidemiological patterns of several population-based studies (Grant & Harford, 1995; Kessler, et al., 1996a; Kessler, et al., 1997; Kessler, et al., 2001; Regier, et al., 1990; Grant, et al., 2004; Grant, et al., 2016) consistently found comorbid associations between mental health disorders and substance use disorders, and at much higher rates than chance levels.

Comorbid substance use and psychiatric disorders have been investigated extensively in large epidemiological studies: the Epidemiological Catchment Area (ECA) surveys in the United States of America (Regier, et al., 1990), the International Consortium in Psychiatric Epidemiology (ICPE) (Kessler, et al., 2001), the US National Comorbidity Survey (NCS) (Kessler, et al., 1996a), the Canadian Community Health Survey: Mental Health and Well-Being (CCHS 1.2) (Currie, et al., 2005; Rush, Urbanoski, Bassani, Castel, & Wild, 2008), the National Longitudinal Alcohol Epidemiologic Survey (NLAES) (Grant B., 1995), the Netherlands Mental Health Survey and Incidence Study (NEMESIS) (Bijl, Ravelli, & Van Zessen, 1998) and the National Epidemiologic Survey on Alcohol and Related Conditions (NESARC) (Compton, Thomas, Stinson, & Grant, 2007; Hasin, et al., 2016). Even though these surveys have demonstrated independently, the prevalence and associations of substance use and psychiatric disorders, a meta-analysis of these associations is necessary.

Comorbidity research has produced a range of prevalence rates (Grant, et al., 2004; Kessler, et al., 2003; Currie, et al., 2005; Schuckit, et al., 1997). Although definitive comparisons across studies are made impossible by methodological differences, Jane-Llopis & Matytsina

(2006) in their review found prevalence estimates overlap of 7% to 45% and 17% to 55% for mood or anxiety disorders with alcohol dependence and drug dependence respectively. These variations can be explained by the fact that the diagnostic criteria for major depression and substance use disorders have changed over the years and the overlap in symptomatology have been handled differently in different surveys (Currie, et al., 2005). In addition, a variety of instruments and different versions of the same instrument have been used in epidemiological surveys (Currie, et al., 2005; Hasin, et al., 1997), with advancements in some of these instruments such as the World Health Organization – Composite International Diagnostic Interview, WHO-CIDI resulting fewer false positives, hence reduced prevalence of comorbidity (Kessler, et al., 2003). In the Collaborative Study on Genetics of Alcoholism (COGA), the relationships between Diagnostic and Statistical Manual of Mental Disorders, DSM-IV, DSM-III-R and International Classification of Diseases, ICD-10 diagnostic criteria were evaluated for substance use disorders (Schuckit, et al., 1994). While analyses revealed similarity in the proportions of individuals diagnosed with the three systems for substance dependence (kappa 0.54-0.83), they were largely disparate for substance abuse or harmful alcohol use (kappa rarely exceeding 0.1) (Schuckit, et al., 1994).

Comorbid associations have been postulated to occur either by one disorder inducing the other or the individual having a shared vulnerability to both disorders (Canadian Centre on Substance Abuse, 2009). Concurrent disorders tend to be more frequent in treatment samples than in the general population (Weaver, et al., 2003). Treatment samples are often biased by the increased help-seeking behavior of individuals with comorbid, more severe and protracted mental health disorders (Berkson, 1946; Regier, et al., 1990; Rounsaville, Dolinsky, Babor, & Meyer, 1987). General population-based studies, therefore, provide more robust and generalizable estimates of the comorbidity distribution of SUDs and mental health disorders.

A previous systematic review of comorbid substance use disorders and mental health disorders in studies between 1998 and 2005, did not include a meta-analysis (Jane-LIopis & Matytsina, 2006). Another systematic review on comorbid substance use and mental health disorders had a meta-analysis and was based on studies between 1990 and 2014 included 22 studies from national epidemiological surveys and community-based samples of predominantly large urban centres (Lai, Cleary, Sitharthan, & Hunt, 2015). This may have introduced some

form of bias as there are disparities in access to care between rural and urban residents (Loftus, Allen, Call, & Everson-Rose, 2018).

To expand knowledge, our current systematic review with meta-analysis was intended to assess the prevalence and strength of associations between comorbid substance use disorders, cannabis use disorders with major depression in nationally representative samples. Since comorbidity is a significant predictor of treatment seeking (Wu, Kouzis, & Leaf, 1999), nationally representative studies where chosen to avoid including studies based on patient samples that may overestimate the comorbid associations (Berkson, 1946). In addition, national surveys were chosen to avoid population dynamics such as rural versus urban and the influence on comorbid treatment access and estimates. Nationally representative studies were defined as studies whose original participants were from national surveys capturing both rural and urban residents and stated by the authors as nationally representative. Our interest in cannabis stems from the fact that it is still the most frequently used controlled substance across the globe (United Nations Office on Drugs and Crime, 2016) and a significant political, health and lawenforcement issue. After alcohol, cannabis is the most consumed substance with several countries moving to its legalization and contemplating how its medical uses fit into the equation (Canadian Centre on Substance Abuse, 2017; United Nations Office on Drugs and Crime, 2016). In Canada, cannabis legalization took place on the 17<sup>th</sup> of October 2018, and this legalization is thought to replace a failed model that increased organized criminal activities and vulnerability to children (Tasker, 2018). Evidence of the negative health effects of cannabis appear to be inconsistent (Canadian Centre on Substance Abuse, 2017). A systematic review with a pooled effect could help to clarify the nature and extent of the relationship between substance use disorder, cannabis use disorder and major depression.

## 7.2 Objectives

In this study, we aimed to conduct a systematic review and meta-analyses assessing the prevalence and strength of associations between comorbid substance use disorders (alcohol use disorders, drug use disorders – all illicit drugs of abuse) with major depressive episodes (MDE), comorbid cannabis use disorders (CUDs) with MDE in nationally representative population-based surveys.

# 7.3 Methods

The methods were based on the Preferred Reporting Items for Systematic Reviews and Meta-analysis (PRISMA) guidelines (Liberati, et al., 2009; Moher, Liberati, Tetzlaff, Altman, & Group, 2009).

# 7.3.1 Data sources and search strategy

A computerized search of the following bibliographic databases: MEDLINE, CINAHL, PsycINFO and EMBASE was conducted using the following search terms: (co-morbid\* or comorbid\* or co-occur\*) OR diagnosis or dual diagnosis(psychiatry), AND (alcohol\* or cannabis\* or marijuana\* or drug\* or substance\* or SUD) OR (mental health or mental illness or bipolar or depress\* or mood disorder) AND (epidemiology or prevalence or incidence or occurrence), for population surveys of humans in English, published online between January 1st 1980 and May 31st 2018. Further search of related articles of selected authors (e.g. de Graaf, Grant, Kessler, Merikangas, Reiger, Conway and Swendson), the reference list of included studies and a previous meta-analysis on comorbid substance use, anxiety and mood disorders (Lai, Cleary, Sitharthan, & Hunt, 2015) was done. Gray literature for dissertations, conference abstracts, formally unpublished journal articles and books were made. Inclusion criteria were publications in English Language, original research, nationally representative samples, and nonclinical randomly selected adult populations. Studies whose target population were a close representation of the national population were assessed as nationally representative. Exclusion criteria were studies done on clinical/ patient samples, restricted geographic area or population of a country, children and adolescent.

# 7.3.2 Selection criteria

Two independent raters (Vivian Onaemo and Muzi Li) excluded materials that were irrelevant to the review and assessed for risk of bias using the tool developed by Hoy et al (2012). The first, second and third rounds of exclusions were based on the articles' titles, abstracts and full texts respectively. If there were any disagreements or uncertainties at the first and second rounds, a full text review was done. Disagreements with full text review were resolved by a third rater (Carl D'Arcy). Articles were chosen if they were original research on adults, randomly selected national representative surveys. Children and adolescent studies were excluded because interviews on them are usually complicated with consent and proxy issues.

Studies on subpopulations such as specific cities (e.g. Ontario (Offord, et al., 1996), Munich (Wittchen, Essau, von Zerssen, Krieg, & Zaudig, 1992), limited age (e.g. middle-aged), gender-specific or other specific groups (e.g. veterans), race (Merikangas, et al., 1998), other comorbidities (e.g. diabetes), institutionalized, homelessness, specific demographics (e.g. students, nurses) were excluded as they were not nationally representative. Studies were also screened based on the diagnostic criteria used. All included studies were based on structured diagnostic instruments.

# 7.3.3 Data abstraction

The two raters (VO and ML) independently abstracted using a semi-structured form for the study characteristics such as the name of study, name of survey, authors, setting (country), year survey was conducted, year of publication, journal, sample size, age range, diagnostic criteria used, type of SUD and psychiatric disorders (major depression).

Data abstraction for meta-analysis included the comorbidity prevalence, odds ratios (ORs) and 95% confidence intervals of major depression and SUDs (alcohol, drugs), and major depression and CUDs.

# 7.3.4 Meta-analysis

STATA version 14 was used to estimate the pooled ORs of selected articles in four separate meta-analyses.

- Substance use disorders<sup>2</sup> (SUD) and major depression (MD)
- Substance abuse<sup>3</sup> and MD

• Substance dependence and MD

• Cannabis use disorders (CUD) and MD

<sup>2</sup> Substance use disorders (alcohol, illicit drugs) refers to substance abuse and /or dependence (American Psychiatric Association, 1994).

<sup>&</sup>lt;sup>3</sup> "Substance abuse refers to the harmful or hazardous use of psychoactive substances (alcohol and illicit drugs) while substance dependence is a cluster of behavioural, cognitive, and psychological phenomena (difficulties controlling its use or the strong desire to use, persisting in its use despite harmful consequences, higher priority given to the drug use than other activities or obligations, increased tolerance, physical withdrawal) that develop secondary to repeated use of the substance" (World Health Organization, 2018).

In these analyses, substance use disorder is comprised of alcohol use disorders (AUD) and illicit drug use disorders (DUD). Substance abuse is comprised of alcohol abuse and illicit drug abuse while substance dependence is comprised of alcohol dependence and illicit drug dependence. Cannabis use disorder is comprised of cannabis use disorder, cannabis abuse and cannabis dependence. All diagnoses were derived using structured diagnostic instruments in the primary studies.

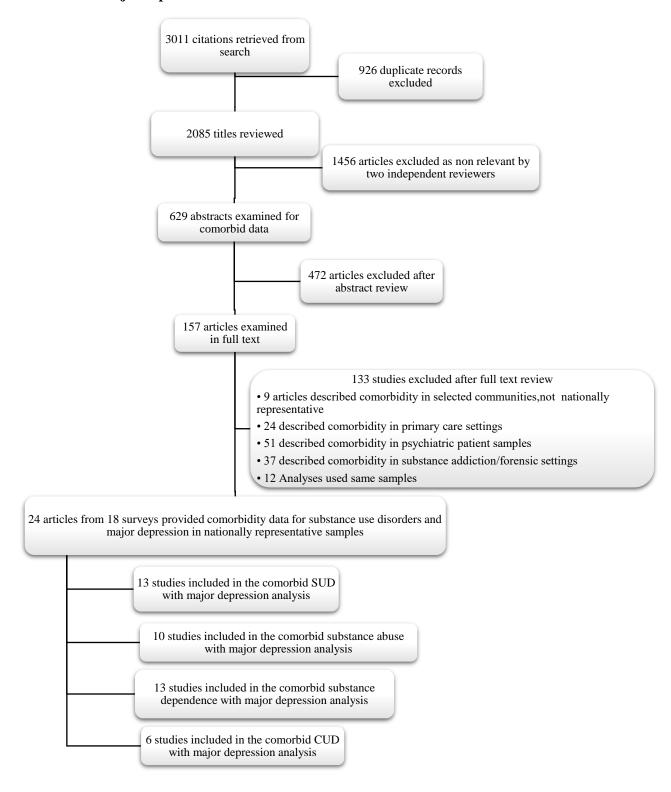
Since the prevalence would likely vary between populations of different nationalities and characteristics, we evaluated heterogeneity with DerSimonian and Laird I<sup>2</sup> Statistic to determine the degree of inconsistency across studies' results that is due to heterogeneity rather than chance (Higgins, Thompson, Deeks, & Altman, 2003). A random effects model was chosen over a fixed effects model when the percentage of total variation across studies was found to be significant. To avoid duplication, articles reporting odds ratios from the same survey were identified and one selected based on quality, estimates reported (lifetime chosen over 12-months) and date of publication (most recent chosen). Publication bias was accounted for with Egger's test and impact of study quality with meta-regression. Sensitivity analysis and meta-cumulative analysis were done to see the impact of individual studies on the overall estimate.

#### 7.4 Results

# 7.4.1 Search findings

After removal of duplicates, a total of 2085 titles were identified (Figure 7-1). The two independent reviewers (VO and ML) judged 1456 articles as not relevant by title. The reviewers examined 629 articles for comorbid associations by abstract and excluded 472 articles. A full text review of 157 articles was done and 24 articles from 18 surveys were identified as describing comorbid prevalence and associations in nationally representative samples.

Figure 7-1. PRISMA flow diagram of search strategies and results. - Comorbid substance use disorder with major depression



# 7.4.2 Study characteristics

The settings, sample sizes and characteristics of respondents for the 24 articles included in this review are summarised in Table 7-1. Sample sizes ranged from 1555 in Puerto Rico to 43,093 in the USA with a total sample size of 300,104 for all 18 surveys included in the analysis. Surveys included were from the USA, Canada, Europe (Belgium, France, Germany, Italy, The Netherlands, Spain), The Netherlands, Great Britain, Australia, Puerto Rico, South Korea, Singapore, Thailand and Taiwan. Some national surveys that were repeated at a different time point with different respondents (NSMH&WB 1 and 2 (study ID 12 and 13), NSERC wave I and III (study ID 8 and 9), and NCS and NCS-R (study ID 6 and 7) were included as different studies while the one that was based on the same respondents (NSERC wave II) from a previous survey (NSERC wave I) was excluded.

The quality of the studies (Appendix 3) and risk for bias were assessed using an assessment scale modified from the Newcastle-Ottawa Scale (NOS) (Wells, et al., 2012) and the tool developed for prevalence studies by Hoy et al (2012). The assessment was based on the external validity (representativeness of the national population, sampling frame a true representation of the target population, random selection of participants, likelihood of non-response minimal) and internal validity (data collected directly from the subjects not proxy, assessment of exposure and outcome, acceptable case definition used in the study, the same mode of data collection for all subjects, numerator(s) and denominator(s) for the parameter of interest appropriate, appropriate control of confounding) of the studies (Hoy, et al., 2012; Wells, et al., 2012). One study (ESEMed) had a medium risk of bias while others were low.

Table 7-1. Summary of study characteristics of included studies

Study	Survey name	Survey year	Setting	First author	Sample size	Age range (year)	Psychiatric disorders	SUDs	Diagnostic criteria	Risk of bias
1	Canadian Community Health Survey: Mental Health and Well-Being (CCHS 1.2)	2002	Canada	(Currie, et al., 2005)	36,984	15years and older	Major depression	Harmful alcohol use, alcohol dependence, drug dependence	WHM-CIDI (based on DSM-III-R)	Low; harmful alcohol use to mean alcohol abuse
2	Epidemiologic Study of Puerto Rico	1984	Puerto Rico	(Swendsen, et al., 1998)	1551	17-64years	Depression	AUD	DSM-III	Low
3	European Study of the Epidemiology of mental disorders (ESEMed)	2000	Belgium, France, Germany, Italy, The Netherlands , Spain	(Alonso, Lepine, & Scientific-Committee, 2007)	Phase 1 21,425 phase 2 8796	18years and older	Major depression	Alcohol abuse, alcohol dependence	CIDI 3.0	Medium: varied response rate across regions (46-79%), combined comorbidity indices
4	Korean Epidemiologic Catchment Area (KECA) study	2001	South Korea	(Chou, et al., 2012)	7867	18-65years	Major depression	Alcohol use disorders	K-CIDI 2.1	Low
5	Collaborative Psychiatric Epidemiology Studies (CPES)	2001- 2003	United States	(Mericle, Ta Park, Holck, & Arria, 2012)	19,729	18years and older	Major depressive episode	SUD (AUD and DUD)	WHM-CIDI (based on DSM-IV)	Low
6	National Comorbidity Survey (NCS)	1990- 1992	United States	(Kessler, et al., 1996b)	5,877	15-54years	Depression	Alcohol, drug, abuse, dependence, SUD	DSM-III-R	Low
7	National Comorbidity Survey Replication (NCS-R)	2001- 2002	United States	(Kessler, et al., 2003)	5,554	18years and older	Major depressive ds	SUD	DSM-IV	Low
8a	National Epidemiologic Survey on Alcohol and Related Conditions (NSERC)	2001- 2002	United States	(Conway, Compton, Stinson, & Grant, 2006)	43,093	18years and older	Major depression	DUD, abuse, dependence; CUD, abuse, dependence	AUDADIS-IV derived from DSM-IV	Low

	8b				(Hasin, Goodwin, Stinson, & Grant, 2005)	43,093	18years and older	Major depressive ds	AUD, DUD, abuse, dependence	AUDADIS-IV derived from DSM-IV	Low
	8c				(Stinson, Ruan, Pickering, & Grant, 2006)	43,093	18years and older	Major depression	CUD	AUDADIS-IV derived from DSM-IV	Low
	9a	National Epidemiological Survey on Alcohol and Related Conditions (NESARC) III	2012- 2013	United States	(Grant, et al., 2015)	36,309	18years and older	Major depression	AUD	AUDADIS-5 derived from DSM-5 criteria	Low
	9b				(Grant, et al., 2016)	36,309	18years and older	Major depression	DUD	AUDADIS-5 derived from DSM-5 criteria	Low
1 5	9c				(Hasin, et al., 2016)	36, 309	18years and older	Major depression	CUD	AUDADIS-5 derived from DSM-5 criteria	Low
٥	10	National Household Survey on Drug Abuse (NHSDA)	1994, 1995, 1996	United States	(Kandel, Huang, & Davies, 2001)	39,994	12years and older	Major depression	Alcohol, cannabis, drugs dependence	DSM-IV	Low
	11a	National Longitudinal Alcohol Epidemiology Survey (NLAES)	1992	United States	(Grant B., 1995)	42,862	18years and older	Major depression	DUD, abuse, dependence; CUD, abuse, dependence	AUDADIS-IV derived from DSM-IV	Low
	11b				(Grant & Harford, 1995)	42,862	18years and older	Major depression	AUD, abuse, dependence	AUDADIS-IV derived from DSM-IV	Low
	12	National Survey of Mental Health and Well Being (NSMH&WB)	1997	Australia	(Burns & Tesson, 2002)	10,641	Adults	Major depression	AUD	CIDI	Low

13a	National Survey on Mental Health and Well-being (NSMH&WB)	2007	Australia	(Teesson, et al., 2010)	8841	16-85years	Major Depressive Disorder	AUD	WMH-CIDI derived from DSM-IV	Low
13b				(Teesson, et al., 2012)	8841	16-85yeasr	Major depressive ds	CUD	WMH-CIDI derived from DSM-IV	Low
14	National Survey of Psychiatric Comorbidity	1995	Great Britain	(Farrell, et al., 2001)	10,018	16-64years	Depression	Alcohol dependence, drug dependence	ICD-10	Low
15	Netherlands Study of Depression and Anxiety (NESDA)	2004- 2007	The Netherlands	(Boschloo, et al., 2011)	2981	18-65years	Depressive ds	Alcohol abuse, alcohol dependence	CIDI	Low
16	Taiwan Psychiatric Morbidity Survey (TPMS)	2003- 2005	Taiwan	(Liao, et al., 2012)	10,135	18years and older	Major depressive disorder	SUD (AUD and DUD)	WHM-CIDI (based on DSM-IV)	Low
17	Thai National Mental Health Survey	2008	Thailand	(Suttajit, Kittirattanapaiboon, Junsirimongkol, Likhitsathian, & Srisurapanont, 2012)	17,140	15 and 59years	Major depressive disorder	AUD, DUD, SUD	MINI v5.0 based on DSM-IV	Low
18	The Singapore Mental Health Study	2009- 2010	Singapore	(Subramaniam, et al., 2012)	6,616	18years and older	Major depressive ds	AUD	WMH-CIDI	Low

AUD, Alcohol use disorders; CUD, Cannabis use disorders; DUD, Drug use disorders; SUD, Substance use disorders; CIDI, Composite International Diagnostic Interview (CIDI); CIDI-SF (short form); DIS, diagnostic; WMH-CIDI, World Mental Health-CIDI; DSM, Diagnostic Statistical Manual of Mental Disorders; AUDADIS-IV, Alcohol Use Disorder and Associated Disabilities Interview Schedule – DSM-IV version; AUDADIS-5, The Alcohol Use Disorder and Associated Disabilities Interview Schedule-5.

#### 7.4.3 Prevalence

The prevalence of major depression with SUDs, AUD, CUD and DUD are shown in Figure 7-2. Prevalence estimates were those of comorbid occurrence of substance use disorders with major depression. Comorbid substance use disorders with major depression are highly prevalent. Major depression co-occurring with cannabis or drug abuse is more prevalent than with cannabis or drug dependence while its co-occurrence with alcohol dependence is more prevalent than with alcohol abuse. Comorbid major depression with DUD and CUD are more prevalent than with AUD.

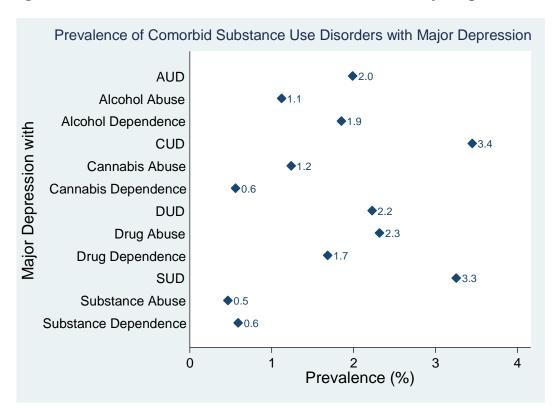


Figure 7-2. Prevalence of comorbid substance use disorder with major depression

AUD, Alcohol use disorders; CUD, Cannabis use disorders, DUD, Drug use disorders, SUD, Substance use disorders

# 7.4.4 Meta-analysis

The forest plot for SUD (AUD, DUD and SUD) and major depression is shown in figure 7-3. The meta-analysis pooled OR for AUD and major depression was 2.21 (95%CI 1.55-3.14), for DUD was 2.63 (95% CI 1.10-2.63) and SUD was 2.30 (95%CI 2.04-2.60). Thirteen studies

gave a pooled OR for comorbid major depression with substance use disorder as 2.33 (95%CI 1.72-3.15), indicating that individuals with SUD are 2 times more likely to have comorbid major depression. There was no evidence of publication bias using the Egger's test (p=0.85). Due to a significant DerSimonian and Laird I<sup>2</sup> heterogeneity test (p<0.0001), a random effects analysis was chosen.

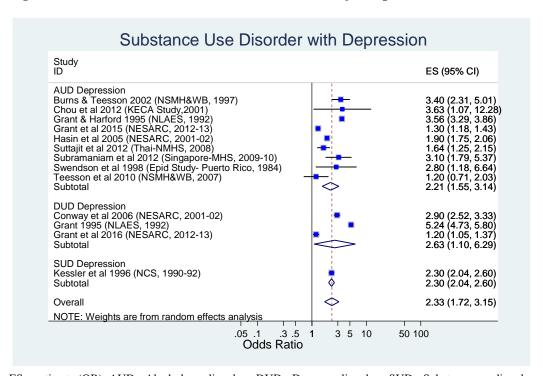


Figure 7-3. Comorbid substance use disorder with major depression

 $ES-estimate\ (OR);\ AUD\ -\ Alcohol\ use\ disorders;\ DUD\ -\ Drug\ use\ disorders;\ SUD\ -\ Substance\ use\ disorders$ 

Figure 7- 4 shows the forest plot for substance abuse (alcohol abuse, drug abuse) with depression. Meta-analysis pooled OR on 10 studies for major depression with substance abuse was 1.73 (95% CI 1.34-2.23), for alcohol abuse with depression was 1.42 (95% CI 1.13-1.80) and for drug abuse with depression was 2.26 (95% CI 1.57-3.25). Chou et al (2012) in their study on the Korean Epidemiologic Catchment Area (KECA) 2001 survey and Boschloo et al (2011) in their study on the Netherlands Study of Depression and Anxiety (NESDA) 2004 survey did not find associations between comorbid alcohol abuse with major depression. Other studies included in the meta-analysis showed significant risk of comorbid depression with substance abuse. There

was no evidence of publication bias with Egger's test (p=0.37) and random effects analysis chosen due to a significant DerSimonian and Laird  $I^2$  heterogeneity test (p<0.0001).

Substance Abuse with Depression Study ES (95% CI) Alcohol Abuse Depression Alonso & Lepine 2007 (ESEMed, 2000) 3.40 (1.31, 8.80) Boschloo et al 2011 (NESDA, 2004) 1.00 (0.71, 1.41) Chou et al 2012 (KECA Study, 2001) 4.14 (0.90, 19.06) Currie et al 2005 (CCHS, 2002) 2.10 (1.54, 2.87) Grant & Harford 1995 (NLAES, 1992) 1.69 (1.48, 1.93) Hasin et al 2005 (NESARC, 2001-02) 1.20 (1.10, 1.30) Kessler et al 1996 (NCS, 1990-92) 1.00 (0.87, 1.14) Subtotal 1.42 (1.13, 1.80) **Drug Abuse Depression** Conway et al 2006 (NESARC, 2001-02) 2.10 (1.82, 2.42) 3.26 (2.77, 3.84) Grant 1995 (NLAES, 1992) Kessler et al 1996 (NCS, 1990-92) 1.70 (1.51, 1.91) Subtotal 2.26 (1.57, 3.25) Overall 1.73 (1.34, 2.23) NOTE: Weights are from random effects analysis .05 .1 .3.5 1 3 5 10 50100 Odds Ratio

Figure 7-4. Comorbid substance abuse with major depression

ES – estimate (OR); AUD - Alcohol use disorders; DUD - Drug use disorders; SUD - Substance use disorders

The meta-analysis pooled OR for substance dependence (alcohol dependence, drug dependence) with major depression is shown in figure 7-5. The overall pooled estimate for 13 studies was 3.62 (95%CI 2.82-4.63) while that for alcohol dependence with major depression was 3.04 (95%CI 2.29-4.03) and drug dependence with major depression was 4.49 (2.93-6.87). This indicates a 3-folds and 4-folds increased risk of comorbid major depression with substance dependence and drug dependence respectively. DerSimonian and Laird I2 heterogeneity test was significant (p<0.0001) and a random effects analysis was chosen. Egger's test showed no evidence of publication bias (p=0.58).

Figure 7-5. Comorbid substance dependence with major depression

ES – estimate (OR); AUD - Alcohol use disorders; DUD - Drug use disorders; SUD - Substance use disorders

In figure 7-6, the meta-analysis pooled OR for CUD (Cannabis abuse, cannabis dependence, CUD) with major depression was 2.59 (95%CI 1.59-4.23) on 6 studies while the pooled OR for cannabis dependence with depression was 5.77 (95%CI 3.8-8.77). In other words, individuals with CUD and cannabis dependence are 2 times and 5 times more likely to have comorbid major depression respectively. One study, Teesson et al (2012) based on the 2007 Australian National Survey of Mental Health and WellBeing found a significant reduction in the risk of comorbid major depression with cannabis abuse. Other studies in the analysis showed increased risk of having comorbid major depression with cannabis use disorders. The DerSimonian and Laird  $I^2$  test for heterogeneity was significant (p<0.0001) and a random effects analysis was chosen. There was no evidence of publication bias with Egger's test (p=0.97).

Cannabis Use Disorder with Depression Study ID ES (95% CI) Cannabis Dependence Depression Conway et al 2006 (NESARC, 2001-02) 4.60 (3.51, 6.02) Grant 1995 (NLAES, 1992) 7.05 (5.98, 8.31) Subtotal 5.77 (3.80, 8.77) Cannabis Abuse Depression Grant 1995 (NLAES, 1992) 3.13 (2.63, 3.73) Stinson et al 2006 (NESARC, 2001-02) 1.80 (1.59, 2.04) Teesson et al 2012 (NSMH&WB, 2007) 0.50 (0.29, 0.87) Subtotal 1.52 (0.82, 2.82) **CUD** Depression Hasin et al 2016 (NESARC, 2012-2013) 2.60 (2.28, 2.97) Subtotal 2.60 (2.28, 2.97) Overall 2.59 (1.59, 4.23) NOTE: Weights are from random effects analysis .05 .1 .3.5 1 3 5 10 50100 Odds Ratio

Figure 7-6. Comorbid cannabis use disorder with major depression

ES - estimate (OR); AUD - Alcohol use disorders; DUD - Drug use disorders; SUD - Substance use disorders

# 7.5 Discussion

This systematic review and meta-analysis showed high prevalence and evidence of strong associations between substance use disorders (abuse, dependence or both) and major depression, irrespective of the type of substance use disorder (alcohol, drug or cannabis). Comorbid major depression with CUD and DUD were found to be more prevalent than with AUD. This corroborates previous findings of higher rates of comorbid mental health disorders with SUD and much higher rates in illicit drug use disorders than AUD (Jane-Llopis & Matytsina, 2006). Alcohol dependence was noted to be more prevalent than alcohol abuse unlike in cannabis and illicit drug use where the abuse is more prevalent than the dependence. This could be explained by the policies on alcohol and drugs. While alcohol is considered a legal substance, illicit drugs (and cannabis until recently in some countries including Canada) were not. This may have affected participants perception of abuse of these substances with under reporting of abuse relating to alcohol. In addition, since dependence is the severe form of the spectrum of alcohol

use disorder, individuals with alcohol dependence are therefore, more likely to acknowledge the problem as opposed to those with alcohol abuse.

The strongest associations of comorbidity were found between major depression and substance dependence (pooled OR, 95%CI - 3.62, 2.82-4.63) and, major depression and substance use disorder with pooled OR (95%CI) of 2.33 (1.72-3.15). In sub-analyses, major depression had very strong associations with cannabis dependence (OR, 95%CI - 5.77, 3.80-6.02), drug dependence (OR, 95%CI - 4.49, 2.93-6.87), alcohol dependence (OR, 95%CI - 3.04, 2.29-4.03), DUD (OR, 95%CI - 2.63, 1.10-6.29) and AUD (OR, 95%CI - 2.21, 1.55-3.14).

# 7.5.1 Substance use disorders with major depression

Major depression is significantly associated with substance use disorder (Figure 7-3) and this association was strongest for DUD. A closer inspection of the forest plot showed only one of the 13 studies included in the analysis (Teesson, et al., 2010) had a non-significant association between substance (alcohol) use disorder and depression (95%CI 0.71-2.03). Substance dependence was strongly associated with depression (Figure 7-5) and the strongest association was found for drug dependence. Only one of 13 studies did not show this association (Chou, et al., 2012) confirming the robustness of this association across countries of different population characteristics. These findings are consistent with a previous review finding of significant associations of comorbid SUDs with mood disorders across countries (Lai, Cleary, Sitharthan, & Hunt, 2015).

The strength of the association between major depression and substance abuse is weaker than that of dependence. This can be explained by the clinical differences and severity of substance abuse and substance dependence. Substance dependence which is defined as a cluster of behavioural, cognitive, and psychological phenomena is more severe and has a worse outcome such as comorbidity associations than substance abuse which is the harmful or hazardous use of substances (World Health Organization, 2018). This shows that dependence rather than abuse is the major driver in the association between substance use disorders and depression.

Several mechanisms have been postulated to mediate the co-occurrence of SUD and major depression. However, part of the difficulty in explaining how substance use disorders and depression co-occur is that the boundaries between different mood disorders and the variety of

substances make research and conclusions in this area quite a challenge (Canadian Centre on Substance Abuse, 2009). The onset of either of the disorders is also difficult to define (Canadian Centre on Substance Abuse, 2009). Comorbid associations of major depression and SUD are difficult to treat as there are several service barriers to overcome (McGovern, Xie, Segal, Siembab, & Drake, 2006; Mills, et al., 2012). Having both disorders affects the clinical course of both disorders and clinical outcomes, therefore, it is crucial to treat both conditions in an affected individual simultaneously (Canadian Centre on Substance Abuse, 2009).

# 7.5.2 Cannabis use disorders with major depression.

Major depression was strongly associated with cannabis use disorders and this association was stronger with cannabis dependence (pooled OR 5.77). A closer inspection of the forest plot showed one of six studies found a reduction in the risk of comorbid associations of major depression and cannabis abuse (Teesson, et al., 2012). As the most frequently used controlled substance globally (United Nations Office on Drugs and Crime, 2016), this meta-analysis, confirms the findings from several studies that cannabis, especially the heavy use increases the risk of comorbid major depression (Arseneault, et al., 2002; Chen, Wagner, & Anthony, 2002; Cheung, et al., 2010; van Laar, van Dorsselaer, Monshouwer, & de Graaf, 2007; Degenhardt, Hall, & Lynskey, 2003; Fergusson, Horwood, & Swain-Campbell, 2002; Lynskey, et al., 2004; Hayatbakhsh, et al., 2007; Marmorstein & Iacono, 2011; Bovasso, 2001) and negatively affects the outcome of pharmacological treatment for depressive symptoms (Bricker, et al., 2007).

The possibility of several mechanisms leading to the occurrence of comorbid cannabis use disorder and major depression has been proposed. First, biological effects where cannabis causes multiple effects in brain chemistry, thus increasing the likelihood of depression (Degenhardt, Hall, & Lynskey, 2003; Hayatbakhsh, et al., 2007; van Laar, van Dorsselaer, Monshouwer, & de Graaf, 2007; Patton, et al., 2002; Dean, Sundram, Bradbury, Scarr, & Copolov, 2001). It is also biologically plausible that long-term cannabinoid consumption may alter the responsiveness of the serotonin system in ways consistent with depression (Hill, Sun, Tse, & Gorzalka, 2006; Tsou, Mackie, Sanudo-Pena, & Walker, 1999; Bhagwager, Rabiner, Sargent, Grasby, & Cohen, 2004; Drevets, et al., 1999; Sargeant, Bruce, Florio, & Weismann, 1990). Another mechanism is through shared vulnerability where common genetic and/or environmental vulnerabilities predispose some people to have impaired psychosocial adjustment

from which mental health problems could arise (Lynskey, et al., 2004; Degenhardt, Hall, & Lynskey, 2003). In addition, the adverse psychological consequences of cannabis use such as educational under-achievement, unemployment, and crime exacerbate this association (Marmorstein & Iacono, 2011; Lev-Ran, et al., 2014; Degenhardt, Hall, & Lynskey, 2003).

The results of this meta-analysis further confirm the association between SUDs and major depression found in an earlier meta-analysis (Lai, Cleary, Sitharthan, & Hunt, 2015) on alcohol use, illicit drug use, and depression. The methods for this meta-analysis differed from Lai et al (2015) as we excluded studies from sub-populations within a geographic boundary such as community-based epidemiological studies of target cities. Nevertheless, the findings of strong associations between substance use disorder and major depression in two meta-analyses irrespective of the study question and sample definition do confirm a robust association between substance use disorders and major depression.

# 7.5.3 Strengths and limitations

Consistently, strong associations between SUDs and major depression were demonstrated by the epidemiological studies used for these analyses. The methods for individual studies were relatively consistent, using surveys of face-to-face interviews from random samples of general populations at the national level. In addition, studies included used structured diagnostic methods to derive the diagnosis of major depression and substance use disorders. Limitations of this study include interview-based diagnoses which do not allow for the eliminating of differential diagnoses, possibly inflating prevalence and associations. Also, such interviews do not allow for detailed history from the respondent nor repeated visits to confirm a diagnosis. Data combined were from studies across different geographic regions, cultures with varied response rates. This could have introduced some selection bias. Adjustment of prevalence and associations of the comorbidity varied across studies. While some studies adjusted for either the demographic or socioeconomic factors, others did both. Furthermore, different modifications of different versions of the Diagnostic Statistical Manual (DSM) or International Classification of Diseases (ICD) diagnostic criteria and the varying depth of the interviews could have contributed to the heterogeneity of the study. Finally, the studies did not consider polysubstance use or comorbidity clusters of more than two disorders (Rosenthal, Nunes, & Le Fauve, 2012).

# 7.6 Conclusion

This systematic review of epidemiological studies spanning three decades shows that the comorbid association between major depression and substance use disorders is not only strong but highly prevalent. This study showed that individuals with substance dependence were three times at higher risk for comorbid depression. In light of recent legislative changes around the use of cannabis in Canada, the finding of this review that risks of depression increases substantially with heavy cannabis use is to be noted as an area of concern.

Further reviews on prospective studies, comorbidity clusters of polysubstance use would be needed to understand the causal relationships and patterns better to help develop better preventive strategies and interventions.

#### References

- Alonso, J., Lepine, J. P., & Scientific-Committee. (2007). Overview of key data from the European Study of the Epidemiology of Mental Disorders (ESEMeD). *J. Clin. Psychiatry*, 68(Suppl.2), 3-9.
- American Psychiatric Association. (1994). *Diagnostic and Statistical Manual of Mental Disorders* (Fourth ed.). Arlington, VA: American Psychiatric Publishing.
- Arseneault, L., Cannon, M., Poulton, R., Murray, R., Caspi, A., & Moffitt, T. (2002). Cannabis use in adolescence and risk for adult psychosis: longitudinal prospective study. *Br. Med. J.*. 325, 1212-1213.
- Berkson, J. (1946). Limitations of the application of the 4-fold table analyses to hospital data. *Biometrics*, 2, 47-53.
- Bhagwager, Z., Rabiner, E., Sargent, P., Grasby, P., & Cohen, P. (2004). Persistent reduction in brain serotonin1A receptor binding in recovered depressed men measured by positron emission tomography with [11C]WAY-100635. *Mol. Psychiatry*, *9*, 386-392.
- Bijl, R. V., Ravelli, A., & Van Zessen, G. (1998). Prevalence of psychiatric disorder in thegeneral population: results of the Netherlands Mental Health Survey and Incidence Study (NEMESIS). *Soc. Psychiatry Psychiatr. Epidemiol.*, *33*, 587-595.
- Boschloo, L., Vogelzangs, N., Smit, J. H., van den Brink, W., Veltman, D. J., Beekman, A. T., & Penninx, B. W. (2011). Comorbidity and risk indicators for alcohol use disorders among persons with anxiety and/or depressive disorders: Findings from the Netherlands Study of depression and Anxiety (NESDA). *J. Affect. Disord*, 131, 233-242.
- Bovasso, G. (2001). Cannabis abuse as a risk factor for depressive symptoms. *Am. J. Psychiatry*, 158, 2033-2037.
- Bricker, J. B., Russo, J., Stein, M. B., Sherbourne, C., Craske, M., Schraufnagel, T. J., & Roy-Bryne, P. (2007). Does occasional cannabis use impact anxiety and depression treatment outcomes?: results from a randomized effectiveness trial. *Depress. Anxiety*, 24(6), 392-398.
- Buckley, P. F., & Brown, E. S. (2006). Prevalence and consequences of dual diagnosis. *J. Clin. Psychiatry*, 67(7), e01.
- Burns, L., & Tesson, M. (2002). Alcohol use disorders comorbid with anxiety, depression and drug use disorders: findings from the Australian national survey of mental health and well being. *Drug Alcohol*, 68, 299-307.
- Canadian Centre on Substance Abuse. (2009). Substance Abuse in Canada: concurrent disorders. Ottawa, ON: Canadian Centre on Substance Abuse.
- Canadian Centre on Substance Abuse. (2017, August). *Canadian Drug Summary: Cannabis*. Ottawa: Canadian Centre on Substance Use and Addiction (CCSA). Retrieved November

- 22, 2017, from http://www.ccdus.ca/Resource%20Library/CCSA-Canadian-Drug-Summary-Cannabis-2017-en.pdf
- Chen, C., Wagner, F., & Anthony, J. (2002). Marijuana use and the risk of major depressive episode: epidemiological evidence from the United States National Comorbidity Survey. *Soc. Psychol. Psychitric Epidemiology*, *37*, 199-206.
- Cheung, J. T., Mann, R. E., Ialomiteanu, A., Stoduto, G., Chan, V., Ala-Leppilampi, K., & Rehm, J. (2010). Anxiety and mood disorders and cannabis use. *Am. J. Drug Acohol Abuse*, *36*, 118-122.
- Chou, S. P., Lee, H. K., Cho, M. J., Park, J.-I., Dawson, D. A., & Grant, B. F. (2012). Alcohol use disorders, nicotine dependence, and co-occurring mood and anxiety disorders in the United States and South Korea A Cross-National Comparison. *Alcoholism: Clin. Exper. Res.*, *36*(4), 654-662.
- Compton, W. M., Thomas, Y. F., Stinson, F. S., & Grant, B. F. (2007). Prevalence, correlates, disability and comorbidity of DSM-IV drug abuse and dependence in the United States: results from the national epidemiologic survey on alcohol and related conditions. *Arch. Gen. Psychiatry*, *64*, 566-576.
- Conway, K. P., Compton, W., Stinson, F. S., & Grant, B. F. (2006). Lifetime comorbidity of DSM-IV mood and anxiety disorders and specific drug use disorders: results from the National Epidemiologic Survey on Alcohol and related conditions. *J. Clin. Psychiatry*, 67, 247-257.
- Conway, K. P., Montoya, I. D., & Compton, W. (2007). Lifetime psychiatric comorbidity of illicit drug use disorders. *Psychiatr. Times*, 24, 4.
- Currie, S. R., Patten, S. B., Williams, J. V., Wang, J., A, B. C., El-Guebaly, N., & Maxwell, C. (2005). Comorbidity of major depression with substance use disorders. *Can J Psychiatry*, 50, 660-666.
- de Leon, J., & Diaz, F. (2005). A meta-analysis of worldwide studies demonstrates an association between schizophrenia and tobacco smoking behaviours. *Schizophr. Res.*, 76, 135-157.
- Dean, B., Sundram, S., Bradbury, R., Scarr, E., & Copolov, D. (2001). Studies on [3H]CP-55940 binding in the human central nervous system: regional specific changes in density of cannabinoid-1-receptors associated with schizophrenia and cannbis use. *Neuroscience*, 103, 9-15.
- Degenhardt, L., Hall, W., & Lynskey, M. (2003). Exploring the association between cannabis use and depression. *Addiction*, *98*, 1493-1504.
- Drevets, W., Frank, E., Price, J., Kupfer, D., Holt, D., Greer, P., . . . Mathis, C. (1999). PET imaging of serotonin 1A receptor binding in depression. *Biol. Psychiatry*, 46, 1375-1387.

- Farrell, M., Howes, S., Bebbington, P., Brugha, T., Jenkins, R., Lewis, G., . . . Meltzer, H. (2001). Nicotine, alcohol and drug dependence and psychiatry comorbidity. *Br. J. Psychiatry*, *179*, 432-437.
- Fergusson, D. M., Horwood, L. J., & Swain-Campbell, N. (2002). Cannabis use and psychosocial adjustment in adolescence and young adulthood. *Addiction*, *97*, 1123-1135.
- Grant, B. (1995). Comorbidity between DSM-IV drug use disorders and major depression:. *J. Subst. Abuse*, 7, 481-497.
- Grant, B. F., & Harford, T. C. (1995). Comorbidity between DSM-IV alcohol use disorders and major depression: results of a national survey. *Drug Alcohol depend.*, *39*, 197-206.
- Grant, B. F., Goldstein, R. B., Saha, T. D., Chou, S. P., Jung, J., Zhang, H., . . . Hasin, D. S. (2015). Epidemiology of DSM-5 Alcohol use disorder. Results from the National Epidemiologic Survey on Alcohol and Related Conditions III. *JAMA Psychiatry*, 72(8), 757-766.
- Grant, B. F., Saha, T. D., Ruan, W. J., B, G. R., Chou, S. P., Jung, J., . . . Hasin, D. S. (2016). Epidemiology of DSM-5 drug use disorder: Results from the National Epidemiologic Survey on Alcohol and Related Conditions-III. *JAMA Psychiatry*, 73(1), 39-47.
- Grant, B. F., Stinson, F. S., Dawson, D. A., Chou, P., Dufour, M. C., & Compton, W. (2004). Prevalence and co-occurrence of substance use disorders and independent mood and anxiety disorders: results from the national epidemiologic survey on alcohol and related conditions. *Arch. Gen. Psychiatry*, *61*, 807-816.
- Hasin, D. S., Goodwin, R. D., Stinson, F. S., & Grant, B. F. (2005). Epidemiology of major depressive disorders: results from the national epidemiologic survey on alcohol and related conditions. *Arch. Gen. Psychiatry*, 62, 1097-1106.
- Hasin, D. S., Kerridge, B. T., Saha, T. D., Huang, B., Pickering, R., Smith, S. M., . . . Grant, B. F. (2016). Prevalence and Correlates of DSM-5 Cannabis Use Disorder, 2012-2013: Findings from the National Epidemiologic Survey on Alcohol and Related Condtions-III. *Am J Psychiatry*, 173, 588-599.
- Hasin, D., Grant, B. F., Cottler, L., Blaine, J., Towle, L., Ustun, B., & Sartorius, N. (1997). Nosological comparisons of alcohol and drug diagnoses: a multisite, multi-instrument international study. *Drug Alcohol depend*, 47(3), 217-26.
- Hayatbakhsh, M. R., Najman, J. M., Jamrozik, K., Mamun, A. A., Alati, R., & Bor, W. (2007). Cannabis an anxiety and depression in young adults: a large prospective study. *J. Am. Acad. Child Adolesc. Psychiatry*, 46, 408-417.
- Higgins, J. P., Thompson, S. G., Deeks, J. J., & Altman, D. G. (2003). Measuring Inconsistency in Meta-Analysis. *British Medical Journal*, 327(7414), 557-560.

- Hill, M. N., Sun, J. C., Tse, M. T., & Gorzalka, B. B. (2006). Altered responsiveness of serotonin receptor subtypes following long-term cannabinoid treatment. *International Journal of Neuropsychopharmacology*, *9*, 277-286.
- Hoy, D., Brooks, P., Woolf, A., Blyth, F., March, L., bain, C., . . . Buchbinder, R. (2012). Assessing the risk of bias in prevalence studies: modification of an existing tool and evidence of interrater agreement. *J. Clin. Epidemiology*, 65, 934-939.
- Jane-Liopis, E., & Matytsina, I. (2006). Mental health and alcohol, drugs and tobacco: a review of the comorbidity between mental disorders and the use of alcohol and illicit drugs. *Drug Alcohol Rev.*, 25, 515-536.
- Kandel, D. B., Huang, F. Y., & Davies, M. (2001). Comorbidity between patterns of substance use dependence and psychiatric syndromes. *Drug Alcohol Depend.*, 64, 233-241.
- Kessler, R. (2004). The epidemiology of dual diagnosis. *Biol. Psychiatry*, 56, 730-737.
- Kessler, R. C., Aguilar-Gaxiola, S., Andrade, L., Bijl, R., Borges, G., & Caraveo-Anduaga, J. J. (2001). Mental-substance comorbidities in the ICPE surveys. *Psychiatrica Fennica*, *32*, 62-80.
- Kessler, R. C., Berglund, P., Demler, O., Jin, R., Koretz, D., & Merikangas, K. R. (2003). The epidemiology of major depressive disorder: results from the National Comorbidity Survey replication (NCS-R). *JAMA*, 289, 3095-105.
- Kessler, R. C., Crum, R. M., Warner, L. A., Nelson, C. B., Schulenberg, J., & Anthony, J. C. (1997). Lifetime co-occurrence of DSM-III-R alcohol abuse and dependence with other psychiatric disorders in the National Comorbidity Survey. *Arch Gen Psychiatry*, *54*, 313-321.
- Kessler, R. C., McGonagle, K. A., Zhao, S., Nelson, C. B., Hughes, M., Eshleman, S., . . . Kendler, K. S. (1994). Lifetime and 12-month prevalence of DSM-III-R psychiatric disorders in the United States. Results from the National Comorbidity Survey. *Arch Gen Psychiatry*, *51*, 8-19.
- Kessler, R. C., Nelson, C. B., McGonagle, K. A., Edlund, M. J., Frank, R. G., & Leaf, P. J. (1996a). The epidemiology of co-occurring addictive and mental disorders: Implications for prevention and service utilization. *Am J Orthopsychiatry*, 66, 17-31.
- Kessler, R. C., Nelson, C. B., McGonagle, K. A., Liu, J., Swartz, M., & Blazer, D. G. (1996b). Comorbidity of DSM-III-R major depressive disorder in the general population: results from the US National Comorbidity Survey. *British Journal of Psychiatry Supplement*, 17-30.
- Lai, H. M., Cleary, M., Sitharthan, T., & Hunt, G. E. (2015). Prevalence of comorbid substance use, anxiety and mood disorders in epidemiological surveys, 1990-2014: A systematic review and meta-analysis. *Drug and Alcohol Dependence*, 154, 1-13.

- Lev-Ran, S., Roerecke, M., LeFoll, B., george, T. P., McKenzie, K., & Rehm, J. (2014). The association between cannbis use and depression: a systematic review and meta-anlysis of longitudinal studies. *Psych. Med.*, 44, 797-810.
- Liao, S.-C., Chen, W. J., Lee, M.-B., Lung, E.-W., Lai, T.-J., Liu, C.-Y., . . . Chen, C.-C. (2012). Low prevalence of major depressive disorder in Taiwanese adults: possible explanations and implications. *Psychol. Med.*, 42, 1227-1237.
- Liberati, A., Altman, D. G., Tetzlaff, J., Mulrow, C., Gotzsche, P. C., Ioannidis, J. P., . . . Moher, D. (2009). The PRISMA statement for reporting systematic reviews and meta-analyses of studies that evaluate health care interventions: explanation and elaboration. *Ann. Intern. Med.*, 151, W65-W94.
- Loftus, J., Allen, E. M., Call, K. T., & Everson-Rose, S. A. (2018). Rural-Urban differences in Access to Preventive Health CAre Among Publicly Insured Minnesotans. *J Rural Health*, *34*(*Suppl 1*), s48-s55.
- Lynskey, M., Glowinski, A., Todorov, A., Bucholz, K., Madden, P., Nelson, E., . . . Heath, A. (2004). Major depressive disorder, suicidal ideation and suicide attempts in twins discordant for cannabis dependence and early-onset cannbis use. *Arch. gen. Psychiatry*, 61, 1026-1032.
- Marmorstein, N., & Iacono, W. (2011). Explaining associations between cannabis use disorders in adolescence and later major depression: a test of the psychosocial failure model. *Addict. Behav.*, *36*, 773-776.
- McGovern, M. P., Xie, H., Segal, S. R., Siembab, L., & Drake, R. E. (2006). Addiction treatment services and co-occurring disorders: prevalence estimates, teatment practices, and barriers. *J. Subst. Abuse. Treat.*, *31*, 267-275.
- Mericle, A. A., Ta Park, V.-M., Holck, P., & Arria, A. M. (2012). Prevalence, patterns and correlates of co-occurring substance use and mental disorders in the United States: variations by race/ethnicity . *Comprehensive Psychiatry*, *53*, 657-665.
- Merikangas, K. R., Mehta, R. L., Molnar, B. E., Walters, E. E., Swendsen, J. D., Aguilar-Gaziola, S., . . . Wittchen, H.-U. (1998). Comorbidity of substance use disoders with mood and anxiety disorders: results of the International Consortium in Psychiatric Epidemiology. *Addict Behav.*, 23, 893-907.
- Merikangas, K., & Gelernter, C. (1990). Comorbidity for alcoholism and depression. *Psychiatr. Clin. N. Am.*, *13*, 613-632.
- Mills, K. L., Deady, M., Teesson, M., Sannibale, C., Proudfoot, H., Burns, L., & Mattick, R. (2012). Guidelines on the management of co-occurring mental health conditions in alcohol and other drug treatment settings: how useful are they? *Ment. Health Subst. Use*, 5, 160-172.

- Moher, D., Liberati, A., Tetzlaff, J., Altman, D. G., & Group, P. (2009). Preferred reporting items for systematic reviews and meta-analyses: PRISMA statement. *Open Med.*, *3*, e123-e130.
- Offord, D. R., Boyle, M. H., Campbell, D., Goering, P., Lin, E., Wong, M., & Racine, Y. A. (1996). One year prevalence of psychiatric disorder in Ontarians 15 to 64 years of age. *Can J Psychiatry*, 41, 559-563.
- Patton, G., Coffey, C., Carlin, J., Degenhardt, L., Lynskey, M., & Hall, W. (2002). Cannabis use and mental health in young people: cohort study. *Br. Med. J.*, *325*, 1195-1198.
- Regier, D. A., Farmer, M. E., Rae, D. S., Locke, B. Z., Keith, S. J., & Judd, L. L. (1990). Comorbidity of mental disorders with alcohol and other drug abuse. *JAMA*, 264, 2511-2518.
- Rosenthal, R. N., Nunes, E. V., & Le Fauve, C. E. (2012). Implications of epidemiological data for identifying persons with substnace use and other mental disorders. *Am. J. Addict*, *21*, 97-103.
- Rounsaville, B. J., Dolinsky, Z. S., Babor, T. F., & Meyer, R. E. (1987). Psychopathology as a predictor of treatment outcome in alcoholics. *Arch Gen Psychiatry*, 44, 505-513.
- Rush, B., Urbanoski, K., Bassani, D., Castel, S., & Wild, T. C. (2008). Prevalence of cooccurring substance use and other mental disorders in the Canadian population. *Canadian Journal of Psychiatry*, *53*(12), 800-809.
- Sargeant, J. K., Bruce, M. L., Florio, L. P., & Weismann, M. M. (1990). Factors associated with 1-year outcome major depression in the community. *Arch. Gen. Psychiatry*, *47*, 519-526.
- Schuckit, M. A., Hesselbrock, V., Tipp, J., Anthenelli, R., Bucholz, K., & Radziminski, S. (1994). A comparison of DSM-III-R, DSM-IV and ICD-10 substance use disorders diagnoses in 1922 men and women subjects in the COGA study. Collaborative Study on the Genetics of Alcoholism. *Addiction (Abingdon, England)*, 89(12), 1629-1638.
- Schuckit, M. A., Tipp, J. F., Bucholz, K. K., Nurnberger, J. I., Hesselbrock, V. M., & Crowe, R. R. (1997). The lifetime rates of three major mood disorders and four major anxiety disorders in alcoholics and controls. *Addiction*, *92*(10), 1289-304.
- Stinson, F. S., Ruan, W. J., Pickering, R., & Grant, B. F. (2006). Cannabis use disorders in the USA: prevalence, correlates and comorbidity. *Psychological Medicine*, *36*, 1447-1460.
- Subramaniam, M., Abdin, E., Vaingankar, J., Phua, A. M., Tee, J., & Chong, S. A. (2012). Prevalence and correlates of alcohol use disorders in the Singapore Mental Health Survey. *Addiction*, *107*, 1443-1452.
- Suttajit, S., Kittirattanapaiboon, P., Junsirimongkol, B., Likhitsathian, S., & Srisurapanont, M. (2012). Risks of major depressive disorder and anxiety among Thais with alcohol use disorders and illicit drug use: findings from the 2008 Thai National Mental Health Survey. *Addict. Behav.*, *37*, 1395-1399.

- Swendsen, J. D., Merikangas, K. R., Canino, G. J., Kessler, R. C., Rubio-Stipec, M., & Angst, J. (1998). The omorbidity of alcoholism with anxiety and depressive disorders in four geographic communities. *Comprehensive Psychiatry*, *39*(4), 176-184.
- Tasker, J. P. (2018, June 20). *Trudeau says pot will be legal as of Oct.17,2018*. Retrieved from CBC News: https://www.cbc.ca/news/politics/cannabis-pot-legalization-bill-1.4713839
- Teesson, M., Hall, W., Slade, T., Mills, K., Grove, R., Mewton, L., . . . Haber, P. (2010). Prevalence and correlates of DSM-IV alcohol abuse and dependence in Australia: findings of the 2007 National Survey of Mental Health and Wellbeing. *Addiction*, 105, 2085-2094.
- Teesson, M., Slade, T., Swift, W., Mills, K., Memedovic, S., Mewton, L., . . . Hall, W. (2012). Prevalence, correlates and comorbidity of DSM-IV cannabis use and cannabis use disorders in Australia. *Australian & New Zealand Journal of Psychiatry*, 46(12), 1182-1192.
- Tsou, K., Mackie, K., Sanudo-Pena, M. C., & Walker, J. M. (1999). Cannabinoid CB1receptors are localized primarily on cholecystokinin-containing GABAergic interneurons in the rat hippocampal formation. *Neuroscience*, *93*, 969-975.
- United Nations Office on Drugs and Crime. (2016). *World Drug Report 2016*. New York: United Nations publication.
- van Laar, M., van Dorsselaer, S., Monshouwer, K., & de Graaf, R. (2007). Does cannabis use predict the first incidence of mood and anxiety disorders in the adult population . *Addiction*, 102, 1251-1260.
- Weaver, T., Madden, P., Charles, V., Stimson, G., Renton, A., & Tyrer, P. (2003). Comorbidity of substance misuse and mental illness in community mental health and substance misuse services. *Br J Psychiatry*, *183*, 304-313.
- Wells, G. A., Shea, B., O'Connell, D., Petersen, J., Welch, V., Losos, M., & Tugwell, P. (2012). Wells G, Shea B, O'Connell D, Petersen J, The Newcastle-Ottawa Scale (NOS) for assessing the quality of nonrandomized studies in meta-analyses. Retrieved May 4, 2018, from http://www.ohri.ca/programs/clinical\_epidemiology/oxford.asp
- Wittchen, H. U., Essau, C. A., von Zerssen, D., Krieg, J. C., & Zaudig, M. (1992). Lifetime and six-month prevalence of mental disorders in the Munich follow-up study. *Eur. Arch. Psychiatry Clin. Neurosci.*, 241, 247-258.
- World Health Organization. (2018). *Substance abuse*. Retrieved April 28, 2018, from http://www.who.int/topics/substance\_abuse/en/
- Wu, L., Kouzis, A. C., & Leaf, P. J. (1999). Influence of comorbid alcohol and psychiatric disorders on utilization of mental health services in the National Comorbidity Survey. *American Journal of Psychiatry*, *156*, 1230-1236.

# Appendix A. Search Strategy

#### MEDLINE

- 1. (((((co-morbid\* or comorbid\* or co-occur\* or diagnosis or dual diagnosis psychiatry,) and alcohol\*) or cannabis\* or marijuana\* or drug\* or substance\* or SUD or mental health or mental illness or bipolar or depress\* or mood disorder) and epidemiology) or prevalence or incidence or occurrence).mp. [mp=title, abstract, original title, name of substance word, subject heading word, floating sub-heading word, keyword heading word, protocol supplementary concept word, rare disease supplementary concept word, unique identifier, synonyms]
- 2. limit 1 to (english language and full text and yr="1980 2018")

# **CINAHL**

- co-morbid\* or comorbid\* or co-occur\*) OR diagnosis or dual diagnosis(psychiatry), AND (alcohol\* or cannabis\* or marijuana\* or drug\* or substance\* or SUD) OR (mental health or mental illness or bipolar or depress\* or mood disorder) AND (epidemiology or prevalence or incidence or occurrence)
- 2. **Limiters** Full Text; Abstract Available; Published Date: 19800101-20180531; English Language; Research Article; Exclude MEDLINE records; Human
- 3. **Search modes** Find all my search terms

#### **EMBASE**

- 1. (((((co-morbid\* or comorbid\* or co-occur\* or diagnosis or dual diagnosis psychiatry,) and alcohol\*) or cannabis\* or marijuana\* or drug\* or substance\* or SUD or mental health or mental illness or bipolar or depress\* or mood disorder) and epidemiology) or prevalence or incidence or occurrence).mp. [mp=title, abstract, heading word, drug trade name, original title, device manufacturer, drug manufacturer, device trade name, keyword, floating subheading word, candidate term word]
- 2. limit 1 to (full text and abstracts and human and Cochrane library and English language and yr="1980 2018")

# **PsychINFO**

- 1. (((((co-morbid\* or comorbid\* or co-occur\* or diagnosis or dual diagnosis psychiatry,) and alcohol\*) or cannabis\* or marijuana\* or drug\* or substance\* or SUD or mental health or mental illness or bipolar or depress\* or mood disorder) and epidemiology) or prevalence or incidence or occurrence).mp. [mp=title, abstract, heading word, table of contents, key concepts, original title, tests & measures]
- 2. limit 1 to (human and English language and yr="1980 2018"
- 3. limit 2 to (full text and human and English language and abstracts and yr="1980 2018")

# Appendix B. Data references

- Alonso, J., Lepine, J. P., & Scientific-Committee. (2007). Overview of key data from the European Study of the Epidemiology of Mental Disorders (ESEMeD). J. Clin. Psychiatry, 68(Suppl.2), 3-9.
- Boschloo, L., Vogelzangs, N., Smit, J. H., van den Brink, W., Veltman, D. J., Beekman, A. T., & Penninx, B. W. (2011). Comorbidity and risk indicators for alcohol use disorders among persons with anxiety and/or depressive disorders: Findings from the Netherlands Study of depression and Anxiety (NESDA). J. Affect. Disord, 131, 233-242.
- Burns, L., & Tesson, M. (2002). Alcohol use disorders comorbid with anxiety, depression and drug use disorders: findings from the Australian national survey of mental health and well being. Drug Alcohol, 68, 299-307.
- Chou, S. P., Lee, H. K., Cho, M. J., Park, J.-I., Dawson, D. A., & Grant, B. F. (2012). Alcohol use disorders, nicotine dependence, and co-occurring mood and anxiety disorders in the United States and South Korea A Cross-National Comparison. Alcoholism: Clin. Exper. Res., 36(4), 654-662.
- Conway, K. P., Compton, W., Stinson, F. S., & Grant, B. F. (2006). Lifetime comorbidity of DSM-IV mood and anxiety disorders and specific drug use disorders: results from the National Epidemiologic Survey on Alcohol and related conditions. J. Clin. Psychiatry, 67, 247-257.
- Currie, S. R., Patten, S. B., Williams, J. V., Wang, J., A, B. C., El-Guebaly, N., & Maxwell, C. (2005). Comorbidity of major depression with substance use disorders. Can J Psychiatry, 50, 660-666.
- Farrell, M., Howes, S., Bebbington, P., Brugha, T., Jenkins, R., Lewis, G., . . . Meltzer, H. (2001). Nicotine, alcohol and drug dependence and psychiatry comorbidity. Br. J. Psychiatry, 179, 432-437.
- Grant, B. (1995). Comorbidity between DSM-IV drug use disorders and major depression. J. Subst. Abuse, 7, 481-497.
- Grant, B. F., & Harford, T. C. (1995). Comorbidity between DSM-IV alcohol use disorders and major depression: results of a national survey. Drug Alcohol depend., 39, 197-206.
- Grant, B. F., Goldstein, R. B., Saha, T. D., Chou, S. P., Jung, J., Zhang, H., . . . Hasin, D. S. (2015). Epidemiology of DSM-5 Alcohol use disorder. Results from the National Epidemiologic Survey on Alcohol and Related Conditions III. JAMA Psychiatry, 72(8), 757-766.
- Grant, B. F., Saha, T. D., Ruan, W. J., B, G. R., Chou, S. P., Jung, J., . . . Hasin, D. S. (2016). Epidemiology of DSM-5 drug use disorder: Results from the National Epidemiologic Survey on Alcohol and Related Conditions-III. JAMA Psychiatry, 73(1), 39-47.

- Hasin, D. S., Goodwin, R. D., Stinson, F. S., & Grant, B. F. (2005). Epidemiology of major depressive disorders: results from the national epidemiologic survey on alcohol and related conditions. Arch. Gen. Psychiatry, 62, 1097-1106.
- Hasin, D. S., Kerridge, B. T., Saha, T. D., Huang, B., Pickering, R., Smith, S. M., . . . Grant, B. F. (2016). Prevalence and Correlates of DSM-5 Cannabis Use Disorder, 2012-2013: Findings from the National Epidemiologic Survey on Alcohol and Related Conditions-III. Am J Psychiatry, 173, 588-599.
- Kandel, D. B., Huang, F. Y., & Davies, M. (2001). Comorbidity between patterns of substance use dependence and psychiatric syndromes. Drug Alcohol Depend., 64, 233-241.
- Kessler, R. C., Berglund, P., Demler, O., Jin, R., Koretz, D., & Merikangas, K. R. (2003). The epidemiology of major depressive disorder: results from the National Comorbidity Survey Replication (NCS-R). JAMA, 289, 3095-105.
- Kessler, R. C., Nelson, C. B., McGonagle, K. A., Liu, J., Swartz, M., & Blazer, D. G. (1996b). Comorbidity of DSM-III-R major depressive disorder in the general population: results from the US National Comorbidity Survey. British Journal of Psychiatry Supplement, 17-30.
- Liao, S. -C., Chen, W. J., Lee, M. -B., Lung, E. -W., Lai, T. -J., Liu, C. -Y., . . . Chen, C. -C. (2012). Low prevalence of major depressive disorder in Taiwanese adults: possible explanations and implications. Psychol. Med., 42, 1227-1237.
- Mericle, A. A., Ta Park, V. -M., Holck, P., & Arria, A. M. (2012). Prevalence, patterns and correlates of co-occurring substance use and mental disorders in the United States: variations by race/ethnicity. Comprehensive Psychiatry, 53, 657-665.
- Stinson, F. S., Ruan, W. J., Pickering, R., & Grant, B. F. (2006). Cannabis use disorders in the USA: prevalence, correlates and comorbidity. Psychological Medicine, 36, 1447-1460.
- Subramaniam, M., Abdin, E., Vaingankar, J., Phua, A. M., Tee, J., & Chong, S. A. (2012). Prevalence and correlates of alcohol use disorders in the Singapore Mental Health Survey. Addiction, 107, 1443-1452.
- Suttajit, S., Kittirattanapaiboon, P., Junsirimongkol, B., Likhitsathian, S., & Srisurapanont, M. (2012). Risks of major depressive disorder and anxiety among Thais with alcohol use disorders and illicit drug use: findings from the 2008 Thai National Mental Health Survey. Addict. Behav., 37, 1395-1399.
- Swendsen, J. D., Merikangas, K. R., Canino, G. J., Kessler, R. C., Rubio-Stipec, M., & Angst, J. (1998). The Comorbidity of alcoholism with anxiety and depressive disorders in four geographic communities. Comprehensive Psychiatry, 39(4), 176-184.
- Teesson, M., Hall, W., Slade, T., Mills, K., Grove, R., Mewton, L., . . . Haber, P. (2010). Prevalence and correlates of DSM-IV alcohol abuse and dependence in Australia: findings of the 2007 National Survey of Mental Health and Wellbeing. Addiction, 105, 2085-2094.

Teesson, M., Slade, T., Swift, W., Mills, K., Memedovic, S., Mewton, L., . . . Hall, W. (2012). Prevalence, correlates and comorbidity of DSM-IV cannabis use and cannabis use disorders in Australia. Australian & New Zealand Journal of Psychiatry, 46(12), 1182-1192.

# Appendix C. Assessment of studies quality

First Author	National Repres- entation <sup>1</sup>	Close representatio n of target population <sup>2</sup>	Random selection <sup>3</sup>	Non- response bias minimal	Data collection from subjects <sup>5</sup>	Case definition <sup>6</sup>	Assessment of exposure <sup>7</sup>	Assessme nt of outcome <sup>8</sup>	Data collection method the same <sup>9</sup>	Confoundin g control <sup>10</sup>	TOTAL	Risk of bias
Currie, et al., 2005	1	1	1	1	1	1	1	1	1	1	10	Low; harmful alcohol use to mean alcohol abuse
Swendsen, et al., 1998	1	1	1	1	1	1	1	1	1	1	10	Low
Alonso, et al., 2007	1	1	1	0	1	1	0	0	1	1	7	Medium: varied response rate across regions (46-79%), combined comorbidity indices
Chou, et al., 2012	1	1	1	1	1	1	1	1	1	1	10	Low
Mericle, et al., 2012	1	1	1	1	1	1	1	1	1	1	10	Low
Kessler, et al., 1996b	1	1	1	1	1	1	1	1	1	1	10	Low
Kessler, et al., 2003	1	1	1	1	1	1	1	1	1	1	10	Low
Conway, et al., 2006	1	1	1	1	1	1	1	1	1	1	10	Low
Hasin, et al., 2005	1	1	1	1	1	1	1	1	1	1	10	Low
Stinson, et al., 2006	1	1	1	1	1	1	1	1	1	1	10	Low
Grant, et al., 2015	1	1	1	1	1	1	1	1	1	1	10	Low
Grant, et al., 2016	1	1	1	1	1	1	1	1	1	1	10	Low

Hasin, et al., 2016	1	1	1	1	1	1	1	1	1	1	10	Low
Kandel, et al., 2001	1	1	1	1	1	1	1	1	1	1	10	Low
Grant, 1995	1	1	1	1	1	1	1	1	1	1	10	Low
Grant & Harford, 1995	1	1	1	1	1	1	1	1	1	1	10	Low
Burns & Tesson, 2002	1	1	1	1	1	1	1	1	1	1	10	Low
Teesson, et al., 2010	1	1	1	1	1	1	1	1	1	1	10	Low
Teesson, et al., 2012	1	1	1	1	1	1	1	1	1	1	10	Low
Farrell, et al., 2001	1	1	1	1	1	1	1	1	1	1	10	Low
Boschloo, et al., 2011	1	1	1	1	1	1	1	1	1	1	10	Low
Liao, et al., 2012	1	1	1	1	1	1	1	1	1	1	10	Low
Suttajit, et al., 2012	1	1	1	1	1	1	1	1	1	1	10	Low
Subramaniam, et al., 2012	1	1	1	1	1	1	1	1	1	1	10	Low
•												

# External validity

- 1. Was the study's target population a close representation of the national population in relation to relevant variables, e.g. age, sex? 1 -Yes (LOW RISK): The study's target population was a close representation of the national population. 0 No (HIGH RISK): The study's target population was clearly NOT representative of the national population.
- 2. Was the sampling frame a true or close representation of the target population? 1-Yes (LOW RISK): The sampling frame was a true or close representation of the target population. 0 No (HIGH RISK): The sampling frame was NOT a true or close representation of the target population.

- 3. Was some form of random selection used to select the sample, OR, was a census undertaken? 1-Yes (LOW RISK): A census was undertaken, OR, some form of random selection was used to select the sample (e.g. simple random sampling, stratified random sampling, cluster sampling, systematic sampling). •0 No (HIGH RISK): A census was NOT undertaken, AND some form of random selection was NOT used to select the sample.
- 4. Was the likelihood of non-response bias minimal? 1-Yes (LOW RISK): The response rate for the study was >/=75%, OR, an analysis was performed that showed no significant difference in relevant demographic characteristics between responders and non-responders 0 No (HIGH RISK): The response rate was < 75%, and if any analysis comparing responders and non-responders was done, it showed a significant difference in relevant demographic characteristics between responders and non-responders

#### Internal validity

- 5. Were data collected directly from the subjects (as opposed to a proxy)? Yes (LOW RISK): All data were collected directly from the subjects. No (HIGH RISK): In some instances, data were collected from a proxy.
- 6. Was an acceptable case definition used in the study? 1 Yes (LOW RISK): An acceptable case definition was used. 0 No (HIGH RISK): An acceptable case definition was NOT used.
- Assessment of exposure: use of structured clinical interview derived from structured diagnostic criteria for substance use disorders (DSM-III/IV/V, CIDI)? 1 Yes (LOW RISK) 0 No (HIGH RISK): questions from published health surveys/screening instruments, own system, symptoms described, no system, not specified, or self-reported
- 8. Assessment of outcome: use of structured clinical interview derived from structured diagnostic criteria for major depression (DSM-III/IV/V, CIDI)? ◆ 1 Yes (LOW RISK) ◆ 0 No (HIGH RISK): questions from published health surveys/screening instruments, own system, symptoms described, no system, not specified, or self-reported
- 9. Was the same mode of data collection used for all subjects? 1 Yes (LOW RISK): The same mode of data collection was used for all subjects. 0 No (HIGH RISK): The same mode of data collection was NOT used for all subjects
- 10. Appropriate methods to control confounding: 1 Yes (LOW RISK): multivariable adjusted OR including SES, education in models. 0 No (HIGH RISK): univariate analysis or controls for age/sex only.

CIDI - Composite International Diagnostic Interview; DSM- Diagnostic Statistical Manual

# CHAPTER 8. CONCLUSION: IMPLICATION FOR TREATMENT, PREVENTION, POLICY AND RESEARCH

# 8.1 Recognizing the interaction between substance use disorders and mental health disorders

Co-occurring substance use disorders and mental health disorders share common biological, psychological and social risk factors and affect one another in clinically significant ways. They represent a major health challenge and public health concern in Canada and globally. They have been recognized by the World Health Organization as one of the major causes of disability in most regions of the world (World Health Organization, 2004; GBD 2016 DALYs and HALE Collaborators, 2017). And they have been linked to increased treatment seeking, health care utilization and social and economic costs (Willinger, Lenzinger, Hornik, Fischer, & Meszaros, 2002; Wu, Kouzis, & Leaf, 1999; Hjorthoj, et al., 2015; Kuyper, Hogg, Montaner, Schechter, & Wood, 2004; Canadian Substance Use Costs and Harms Scientific Working Group, 2018; Canadian Institute for Health Information, 2013; Canadian Institute for Health Information, 2012; O'Toole, Pollini, Gray, Bigelow, & Ford, 2007).

An essential first step to overcoming the barrier to effective management of patients with comorbid disorders is the recognition of this interaction. Several patients with mental disorders receiving treatment in mental health centres are using drugs while a large proportion of those in addiction care programs have significant mental health issues for which they receive scanty treatment (Canadian Centre on Substance Abuse, 2009; Canadian Institute for Health Information, 2012; RachBeisel, Scott, & Dixon, 1999). The interplay of comorbid disorders results in marked stress on the at-risk populations through their reduced ability to deal with daily hurdles and the shame associated with having a mental disorder. These persons have tendencies towards engaging in crime, living on the streets, socially marginalized and committing suicides (Canadian Centre on Substance Abuse, 2009).

This thesis demonstrated the strength of comorbid associations between substance use disorders and depression, the effect of concurrent alcohol dependence on the course of major depression, and the associated increased risk for suicide and disability in comorbidity. One major strength of this thesis is in the use of different epidemiological methods to support existing

literature on comorbid substance use disorders with major depression. The data sources were nationally representative surveys, robust and very well conducted by a renowned Canadian institution with expertise in data collection, Statistics Canada. The diagnosis of substance use disorders and major depression in all data sets were derived using structured interviews based on the Diagnostical and Statistical Manual of Mental Disorders (DSM)-IV and III-R criteria, while the complex data structures of the surveys were accounted for with survey weights in the analyses. The use of multiple imputation to account for missing values in chapters 4 ad 5 were important strengths in those chapters. The original studies in the systematic review were based on nationally representative, randomly selected samples and the diagnoses of substance use disorders and major depression were based on structured diagnostic criteria. Using nationally representative high-quality original studies, the systematic review was conducted to avoid overestimation of associations related to patient-seeking behaviours or access to health care. However, there are some limitations in this thesis. There is a possibility of selection bias with underestimation of associations due to the exclusion of some populations in the datasets. The use of cross-sectional surveys in some studies did not allow for causal inference of associations. In the systematic review, only publications in English language were included giving the potential for publication bias and the studies included were highly heterogeneous due to the diverse population characteristics, but this was accounted for in the analysis.

In studying the comorbid association of substance use disorders and major depression, we made assumptions that individuals have one SUD with major depression. While this may be true for some, it may not be for others. Understanding the nature, extent, and impact of polysubstance abuse comorbid with psychiatric illness or vice versa is necessary to manage individuals in these highly heterogeneous categories better. Given the significant overlap in comorbid substance use disorders and mental health disorders, it is crucial that co-occurring disorders are managed proactively and concurrently. A better understanding of these disorders and their interaction is essential to developing effective interventions.

# 8.2 Barriers to effective management of co-morbid mental health and substance use disorders

Several practical barriers preventing effective identification and coordination of services to achieve holistic care exist within and between systems of care making collaborations difficult. Such barriers would include stigma, structural barriers, different etiological and treatment conceptions, professional 'turf' protection, lack of clear communication, lack of clarity regarding roles and responsibilities of various stakeholders, competition between separate services and lack of an existing model to follow (Froy, 2009; Marel, et al., 2016; Rosenberg & Hickie, 2013; Muir, et al., 2009; Canadian Centre on Substance Abuse, 2009). The stigma associated with mental health and addiction particularly in rural settings, poses a major barrier to treatment access resulting in late presentation, social marginalization, homelessness and involvement in crime.

Referral, which is the act of referring a client to a more suitable provider beyond the skills and expertise of the clinician (Marsh, O'Toole, Dale, & Willis, 2013) could be a strength and a weakness in health service provision. Referring a patient is an ethical practice that ensures the appropriate needs of the patient are met (Marsh, O'Toole, Dale, & Willis, 2013); however, the pitfall to this is the potential risk for patients to disappear due to difficulties navigating through available services (Kay-Lambkin, Baker, & Lewin, 2004). Therefore, becoming a structural barrier.

Holistic care interventions such as healthy eating, cessation of other addictions (e.g., smoking), exercise, medication compliance, and healthy sleep patterns should be emphasized to overcome barriers and achieve holistic management of patients. Communication, collaborations and assertive follow-up are crucial, particularly with referrals, to ensure services referred to were provided (Marel, et al., 2016).

# 8.3 A case for integrated management of concurrent disorders

Four models have been suggested for the treatment of comorbid disorders (Marel, et al., 2016). In the sequential treatment model, one illness is treated first, then followed by the other condition. The choice of which disorder to treat first is mainly dependent on which condition is considered primary, severe or in some cases, addiction first (Marel, et al., 2016). Patients in the parallel treatment model have both disorders treated simultaneously but provided independently

of each other by different providers and/or services. The integrated treatment model comprises treatment of both disorders simultaneously by the same treatment provider or service allowing for the exploration of the relationship between the patient's addiction and psychiatric disorder (Marel, et al., 2016; Kelly & Daley, 2013; Canadian Centre on Substance Abuse, 2013b; Torrens, Rossi, Martinez-Riera, Martinez-Sanvisens, & Balbuena, 2012). In the stepped-care treatment model, there is a flexible matching of treatment intensity with case severity. Patients are initially started off on the least intensive and expensive treatment and stepped up to a more intensive or a different form of treatment, only when the treatment goal is not achieved by the less intensive (Marel, et al., 2016).

Although patients in treatment programs do receive care, the care provided is typically not well integrated and does nothing to counteract the course and outcome of the co-occurring problem, or the program may also completely exclude the other disorder. Most clients are left with significant unmet needs and helplessness, and in some cases, the presenting problem being treated, may not be the primary problem (Canadian Centre on Substance Abuse, 2009; Torrens, Rossi, Martinez-Riera, Martinez-Sanvisens, & Balbuena, 2012; Canadian Centre on Substance Abuse, 2013b; Kavanagh & Mueser, 2007; Mangrum, Spence, & Lopez, 2006).

The integrated treatment model for comorbid disorders offers superior benefits when compared to other treatment options (Marel, et al., 2016; Torrens, Rossi, Martinez-Riera, Martinez-Sanvisens, & Balbuena, 2012; Kelly & Daley, 2013; Mangrum, Spence, & Lopez, 2006; Kavanagh & Mueser, 2007; Canadian Centre on Substance Abuse, 2013b; Drake, Mercer-McFadden, Mueser, McHugo, & Bond, 1998). The delivery of integrated treatment by a single service or provider offers consistency in treatment and helps to ensure a single point of contact is established to build trust and avoid falling through the gaps of the system. In addition, the relationship between substance use disorders and mental health disorders is explored and communication gaps/breakdown between agencies do not interfere with treatment (Kavanagh, 2008; Marel, et al., 2016). Even though the integrated treatment approach is appealing, there is a paucity of research in this area comparing different models of treatment (Australian Institute for Primary Care, 2009). While some evidence supports better patient outcomes with the integrated model of care (Donald, Dower, & Kavanagh, 2005; Kelly & Daley, 2013; Mangrum, Spence, & Lopez, 2006; Torrens, Rossi, Martinez-Riera, Martinez-Sanvisens, & Balbuena, 2012), some

support the stepped-care approach (Baker & Dawe, 2005; Baker, et al., 2005; Kay-Lambkin F. J., Baker, McKetin, & Lee, 2010). However, the consensus of research evidence and clinical expertise is that the treatment of comorbid substance use and mental health disorders is insufficient if they are solely psychiatric focused or addiction focused (Kavanagh & Mueser, 2007; Canadian Centre on Substance Abuse, 2013b; Kelly & Daley, 2013; Torrens, Rossi, Martinez-Riera, Martinez-Sanvisens, & Balbuena, 2012).

In Canada, the existing management systems of addiction and mental health are largely independent irrespective of the setting and as such, the trainings, clinical guidelines and accreditation standards are separate. (hospitals, correctional facilities or community health services) (Canadian Centre on Substance Abuse, 2009; Canadian Centre on Substance Abuse, 2013b). The present treatment model is to treat addiction and mental disorders as isolated entities even when it is recognized that the most complicated patients with worse outcomes are those with co-occurring disorders (Fairbairn, Kerr, Li, Montaner, & Wood, 2007; Fulkerson, Harrison, & Beebe, 1999). Due to its fragmented mode of delivery developed to treat either the addiction or mental health issue solely as the primary focus, the system is not well prepared to manage both disorders concurrently leading to worse patient outcomes (Canadian Centre on Substance Abuse, 2009). Education, clinical guidelines and standards for addiction and mental health need to be integrated for better outcomes in the treatment and care of patients with comorbid disorders.

# 8.4 Prevention of comorbid substance use and mental health disorders: A Life Course Perspective

Evidence suggests a developmental course in the onset of comorbid disorders (Canadian Centre on Substance Abuse, 2009; Brière, Rohde, Seeley, & Daniel Klein, 2014; Burcusa & Iacono, 2007; Lubman, Cheetham, & Yucel, 2015); therefore, the importance of early recognition and prevention cannot be ignored. Comorbid disorders have been implicated to have common vulnerability factors, i.e. genetic and environmental determinants (Agrawal & Lynskey, 2014; Kendler, Prescott, Myers, & Neale, 2003; Burcusa & Iacono, 2007; Degenhardt, Hall, & Lynskey, 2003a; Lynskey, et al., 2004). Early identification of vulnerable populations could

potentially, avert the future emergence of a full-blown concurrent disorder (Canadian Centre on Substance Abuse, 2009).

A life course approach to the prevention of comorbid mental health and substance use disorders with a special focus on the developmental stages is recommended. A life course approach incorporates, 'the fetal origins hypothesis' which links intrauterine exposure and conditions to later development of adult chronic disease (Barker, 1998), parenting, infancy, childhood, adolescence, and adulthood to aging in prevention efforts. Previous studies suggest that the crucial stages of growth when environmental exposures do the most harm to health with long-term health consequences are in-utero, early infancy, childhood, and adolescence (Ben-Shlomo & Kuh, 2002; World Health Organization and International Longevity Centre-UK, 2000). In addition, in childhood and adolescence are critical developmental phases when important cognitive and psychosocial skills are easily obtained (World Health Organization and International Longevity Centre-UK, 2000; Ben-Shlomo & Kuh, 2002). Life course trajectories with consequences for health in adulthood are greatly impacted by the development of these skills and abilities (World Health Organization and International Longevity Centre-UK, 2000).

Adult health and disease risk are shaped by the socio-economic conditions through-out life because, health-damaging exposures, health-enhancing opportunities and individual's response to either are socioeconomically determined (Ben-Shlomo & Kuh, 2002; Kuh & Ben-Shlomo, 1997). A life course perspective in the prevention of comorbid SUD with major depression helps to identify the times of intervention that would be effective and the chains of risk that can be broken (World Health Organization and International Longevity Centre-UK, 2000).

#### References

- Agrawal, A., & Lynskey, M. (2014). Cannabis controversies: how genetics can inform the study of comorbidity. *Addiction*, *109*, 360-370.
- Australian Institute for Primary Care. (2009). *Comorbidity treatment service model evaluation: Final model.* Victoria, Australia: La Trobe University.
- Baker, A., & Dawe, S. (2005). Amphetamine use and co-occurring psychological problems: A review of literature and implications for treatment. *Australian Psychologist*, 40, 88-95.
- Baker, A., Lee, N. K., Claire, M., Lewin, T. J., Grant, T., Pohlman, S., . . . Carr, V. J. (2005). Brief cognitive behavioral interventions for regular amphetamine users: A step in the right direction. *Addiction*, 100, 367-378.
- Barker, D. J. (1998). Mothers, Babies and Health in Later Life. Edinburg: Churchill Livingstone.
- Ben-Shlomo, Y., & Kuh, D. (2002). A Life Course Approach to Chronic Disease Epidemiology: conceptual models, empirical challenges and interdisciplinary perspectives. *International Journal of Epidemiology*, 31, 285-293.
- Brière, F. N., Rohde, P., Seeley, J. R., & Daniel Klein, D. (2014). Comorbidity Between Major Depression and Alcohol Use Disorder From Adolescent to Adulthood. *Compr Psychiatry*, 55(3), 526-533.
- Burcusa, S. L., & Iacono, W. G. (2007). Risk of Recurrence in Depression. *Clin Psychol Rev*, 27(8), 959-985.
- Canadian Centre on Substance Abuse. (2009). *Substance Abuse in Canada: concurrent disorders*. Ottawa, ON: Canadian Centre on Substance Abuse.
- Canadian Centre on Substance Abuse. (2013b). A Systems Approach to Substance Use Services in Canada. Ottawa, ON: Canadian Centre on Substance Abuse (CCSA).
- Canadian Institute for Health Information. (2012). *Hospital Mental Health Services in Canada*, 2009-2010. Ottawa, ON: Canadian Institute of Health Information.
- Canadian Institute for Health Information. (2013). Hospital mental health Services for Concurrent Mental illness and Substance Use Disorders in Canada: Analysis in Brief. Ottawa: Canadian Institute for Health Information (CIHI).
- Canadian Substance Use Costs and Harms Scientific Working Group. (2018). *Canadian* substance use costs and harms (2007-2014). Ottawa, Ontario: Canadian Institute for Substance Use Resaerch and the Canadian Centre on Subbstance Use and Addiction.
- Degenhardt, L., Hall, W., & Lynskey, M. (2003a). Exploring the association between cannabis use and depression. *Addiction*, *98*, 1493-1504.
- Donald, M., Dower, J., & Kavanagh, D. (2005). Integrated versus non-integrated management and care for clients with co-occurring mental health and substance use diorders: A

- qualitative systematic review of randomized controlled trials. *Social Science and Medicine*, 60, 1371-1383.
- Drake, R. E., Mercer-McFadden, C., Mueser, K. T., McHugo, G. J., & Bond, G. R. (1998). Review of integrated mental health and substance abuse treatment for patients with dual diagnosis. *Schizophrenia Bulletin*, 24(4), 589-608.
- Fairbairn, N., Kerr, T. B., Li, K., Montaner, J. S., & Wood, E. (2007). Increasing use and associated harms of crystal methamphetamine injection in a canadian setting. *Drug and Alcohol Dependence*, 88, 313-316.
- Froy, F. (2009). Breaking out of silos: joining up policy locally. OECD, Paris.
- Fulkerson, J. A., Harrison, P. A., & Beebe, T. J. (1999). DSM-IV substance abuse and dependence: Are there really two dimensions of substance use disorders in adolescent? *Addiction*, *94*(4), 495-506.
- GBD 2016 DALYs and HALE Collaborators. (2017). Global, regional, and national disability-adjusted life-years (DALYs) for 333 diseases and injuries and healthy life expectancy (HALE) for 195 countries and territories, 1990-2016: a systematic analysis for the Global Burden of Disease Study 2016. *Lancet*, 390, 1260-344.
- Hjorthoj, C., Ostergaard, M., Benros, M., Toftdahl, N., Erlangsen, A., Andersen, J., & Nordentoft, M. (2015). Association between alcohol and substance use disorders and all cause and cause-specific mortalility in Schizophrenia, bipolar disorder and unipolar depression: a nationwide, prospective, register-based study. *Lancet Psychiatry*, 2, 801-808.
- Kavanagh, D. J. (2008). *Psychological management of substance misuse in people with mental disorder*. Kelvin Grove, Australia: Queensland University of Technology.
- Kavanagh, D. J., & Mueser, K. T. (2007). Current evidence on integrated treatment for serious mental disorder and substance misuse. *Journal of Norwegian Psychological Association*, 44, 618-637.
- Kay-Lambkin, F. J., Baker, A. L., McKetin, R., & Lee, N. (2010). Stepping through treatment: Reflections on an adaptive treatment strategy among methamphetamine users with depression. *Drug and Alcohol Review*, 29, 475-482.
- Kay-Lambkin, F. J., Baker, A., & Lewin, T. L. (2004). "The co-morbidity roundabout". A framework to guide assessment and intervention strategies and engineer change among people with co-morbid problems. *Drug and Alcohol Review*, 23, 407-423.
- Kelly, T. M., & Daley, D. C. (2013). Integrated treatment of substance use psychiatric disorders. *Social Work in Public Health*, 28, 388-406.
- Kendler, K. S., Prescott, C. A., Myers, J., & Neale, M. C. (2003). The structure of genetic and environmental risk factors for common psychiatric and substance use diorders in men and women. *Archives of Psychiatry*, 60(9), 929-37.

- Kuh, D. L., & Ben-Shlomo, Y. (1997). A Life Course Approach to Chronic Disease Epidemiology: Tracing the oringins of ill-health from Early to Adult Life. Oxford: Oxford University Press.
- Kuyper, L. M., Hogg, R. S., Montaner, J. S., Schechter, M. T., & Wood, E. (2004). The cost of inaction on HIV trasmission among injection drug users and the potential fo effective interventions. *Journal of Urban Health: Bulletin of the New York Academy of Medicine*, 81, 655-660.
- Lubman, D. I., Cheetham, A., & Yucel, M. (2015). Cannabis and adolescent brain development. *Pharmacology and Therapeutics*, *148*, 1-16.
- Lynskey, M., Glowinski, A., Todorov, A., Bucholz, K., Madden, P., Nelson, E., . . . Heath, A. (2004). Major depressive disorder, suicidal ideation and suicide attempts in twins discordant for cannabis dependence and early-onset cannbis use. *Arch. gen. Psychiatry*, 61, 1026-1032.
- Mangrum, L. F., Spence, R. T., & Lopez, M. (2006). Integrated versus parallel treatment of cooccurring psychiatric and substance use disorders. *Journal of Substance Abuse Treatment*, 30, 79-84.
- Marel, C., Mills, K. L., Kingston, R., Gournay, K., Deady, M., Kay-Lambkin, F., . . . Teesson, M. (2016). *Guidelines on the mangement of co-occurring alcohol and other drug and mental health conditions in alcohol and other drug treatment settings (2nd Edition)*. Sydney, Australia: Centre of Research Excellence in Mental Health and Substance Use, National Drug and Alcohol Research centre, University of New South Wales.
- Marsh, A., O'Toole, S., Dale, A., & Willis, L. H. (2013). *Counselling guidelines: Alcohol and other drug issues (3rd edition)*. Perth, Australia: Western Australia Alcohol and Drug Authority.
- Muir, K., Powell, A., Patulny, R., Flaxman, S., Mcdermott, S., Oprea, I., . . . Katz, I. (2009). Headspace report: Independent evaluation of headspace: The National Youth Mental Health Foundation. Social Policy Research Centre. Sydney, Australia: University of New South Wales.
- O'Toole, T., Pollini, R., Gray, P. J., Bigelow, G., & Ford, D. (2007). Factors identifying high-frequency and low-frequency health service utilization among substance-using adults. *Journal of Substance Abuse Treatments*, 33(1), 51-59.
- RachBeisel, J., Scott, J., & Dixon, L. (1999). Co-occurring severe mental illness and substance use disorders: a review of recent research. *Psychiatr Serv*, *50*, 1427-34.
- Rosenberg, S., & Hickie, I. (2013). Managing madness: Mental health and complexity in public policy. *Evience Base*, *3*, 1-19.

- Torrens, M., Rossi, P. C., Martinez-Riera, R., Martinez-Sanvisens, D., & Balbuena, A. (2012). Psychiatric co-morbidity and substance use disorders: treatment in parallel systems or in one integrated system? *Substance Use and Misuse*, 47, 1005-1014.
- Willinger, U., Lenzinger, E., Hornik, K., Fischer, G. S., & Meszaros, K. (2002). Anxiety as a predictor of relapse in detoxified alcohol-dependent patients. *Alcohol and Alcoholism*, *37*(6), 609-612.
- World Health Organization. (2004). *The global burden of disease*. Retrieved 07 22, 2015, from http://www.who.int/healthinfo/global\_burden\_disease/2004\_report\_update/en/index.html.
- World Health Organization and International Longevity Centre-UK. (2000). *The implications for training of embracing A Life Course Approach to Health*. Geneva, Switzerland: World Health Oragnization.
- Wu, L., Kouzis, A. C., & Leaf, P. J. (1999). influence of comorbid alcohol and psychiatric disorders on utilization of mental health services in the National Comorbidity Survey. *American Journal of Psychiatry*, *156*, 1230-1236.